IMPORTANT NOTICE

NOT FOR DISTRIBUTION DIRECTLY OR INDIRECTLY IN OR INTO THE UNITED STATES OR TO ANY U.S. PERSON

IMPORTANT: You must read the following disclaimer before continuing. The following disclaimer applies to the attached prospectus (the "**document**") and you are therefore advised to read this carefully before reading, accessing or making any other use of the attached document. In accessing the document, you agree to be bound by the following terms and conditions, including any modifications to them from time to time, each time you receive any information from us as a result of such access. You acknowledge that this electronic transmission and the delivery of the attached document is confidential and intended only for you and **you agree you will not forward, reproduce or publish this electronic transmission or the attached document to any other person.**

The document and any offer of the securities described in the document when made are only addressed to and directed at persons in member states of the European Economic Area ("**EEA**") who are "qualified investors" within the meaning of Article 2(1)(e) of Directive 2003/71/EC, as amended (the "**Prospectus Directive**") ("**Qualified Investors**"). In addition, in the United Kingdom ("**UK**"), this document is being distributed only to, and is directed only at, Qualified Investors (i) who have professional experience in matters relating to investments falling within Article 19(5) of the Financial Services and Markets Act 2000 (Financial Promotion) Order 2005, as amended (the "**Order**") and Qualified Investors falling within Article 49 of the Order, and (ii) to whom it may otherwise lawfully be communicated (all such persons together being referred to as "**relevant persons**"). This document must not be acted on or relied on (i) in the UK, by persons who are not relevant persons, and (ii) in any member state of the EEA other than the UK, by persons who are not (i) in the UK, relevant persons, and (ii) in any member state of the EEA other than the UK, Qualified only to (i) in the UK, relevant persons, and (ii) in any member state of the EEA other than the UK, Qualified Investors, and will be engaged in only with such persons.

THIS DOCUMENT MAY ONLY BE DISTRIBUTED IN "**OFFSHORE TRANSACTIONS**" TO PERSONS OTHER THAN U.S. PERSONS AS DEFINED IN, AND AS PERMITTED BY, REGULATION S UNDER THE U.S. SECURITIES ACT OF 1933 (THE "**SECURITIES ACT**"). ANY FORWARDING, REDISTRIBUTION OR REPRODUCTION OF THIS DOCUMENT IN WHOLE OR IN PART IS UNAUTHORISED. FAILURE TO COMPLY WITH THIS NOTICE MAY RESULT IN A VIOLATION OF THE SECURITIES ACT OR THE APPLICABLE LAWS OF OTHER JURISDICTIONS.

NOTHING IN THIS ELECTRONIC TRANSMISSION CONSTITUTES AN OFFER OF SECURITIES FOR SALE IN THE UNITED STATES OR ANY OTHER JURISDICTION WHERE IT IS UNLAWFUL TO DO SO. THE SECURITIES HAVE NOT BEEN AND WILL NOT BE REGISTERED UNDER THE SECURITIES ACT OR WITH ANY SECURITIES REGULATORY AUTHORITY OF ANY STATE OR OTHER JURISDICTION OF THE UNITED STATES AND MAY NOT BE OFFERED OR SOLD WITHIN THE UNITED STATES OR TO, OR FOR THE ACCOUNT OR BENEFIT OF, U.S. PERSONS EXCEPT PURSUANT TO AN EXEMPTION FROM, OR IN A TRANSACTION NOT SUBJECT TO, THE REGISTRATION REQUIREMENTS OF THE SECURITIES ACT AND APPLICABLE STATE OR LOCAL SECURITIES LAWS.

Confirmation of your representation: The attached document is delivered to you at your request and on the basis that you have confirmed to Australia and New Zealand Banking Group Limited, Barclays Bank PLC, Citigroup Global Markets Limited, Commerzbank Aktiengesellschaft, Crédit Agricole Corporate and Investment Bank, HSBC Bank plc, ING Bank N.V., J.P. Morgan Securities plc, Merrill Lynch International, Mizuho International plc, MUFG Securities EMEA plc, QNB Capital LLC, Société Générale and Standard Chartered Bank (the "**Dealers**"), Qatar National Bank S.A.Q. ("**QNB**") and QNB Finance Ltd (the "**Issuer**") that (i) you are located outside the United States and not a U.S. person (as defined in Regulation S under the Securities Act); and (ii) if you are in the UK, you are a relevant person; (iii) if you are in any member state of the EEA other than the UK, you are a Qualified Investor; (iv) if you are acting as a financial intermediary (as that term is used in Article 3(2) of the Prospectus Directive), the securities acquired by you as a financial intermediary in any offer of the securities described in the document have not been acquired on a non-discretionary basis on behalf of, nor have they been acquired with a view to their offer or resale to, any person in circumstances which may give rise to an offer of any securities to the public other than their offer or resale in any member state of the EEA which has implemented the Prospectus Directive to Qualified Investors (as defined in the Prospectus Directive); (v) you are outside of the UK or EEA (and the electronic

mail addresses that you gave us and to which this document has been delivered are not located in such jurisdictions); or (vi) you are a person into whose possession this document may lawfully be delivered in accordance with the laws of the jurisdiction in which you are located.

This document has been made available to you in an electronic form. You are reminded that documents transmitted via this medium may be altered or changed during the process of electronic transmission and consequently none of the Dealers, QNB, the Issuer or any of their respective affiliates accepts any liability or responsibility whatsoever in respect of any difference between the document distributed to you in electronic format and the hard copy version. By accessing the attached document, you consent to receiving it in electronic form.

A hard copy of the document will be made available to you only upon request to the Dealers.

You are reminded that you have accessed the attached document on the basis that you are a person into whose possession this document may be lawfully delivered in accordance with the laws of the jurisdiction in which you are located and you may not nor are you authorised to deliver this document, electronically or otherwise, to any other person.

Restriction: Nothing in this electronic transmission constitutes an offer of securities for sale to persons other than the specified Qualified Investors described above and to whom it is directed, and access has been limited so that it shall not constitute a general solicitation. If you have gained access to this transmission contrary to the foregoing restrictions, you will be unable to purchase any of the securities described therein.

Neither the Dealers nor any of their respective affiliates accepts any responsibility whatsoever for the contents of this document or for any statement made or purported to be made by any of them, or on any of their behalf, in connection with the Issuer or any offer of the securities described in the document. The Dealers and their respective affiliates accordingly disclaim all and any liability whether arising in tort, contract, or otherwise which they might otherwise have in respect of such document or any such statement. No representation or warranty, express or implied, is made by any of the Dealers or their respective affiliates as to the accuracy, completeness, verification or sufficiency of the information set out in this document.

The Dealers are acting exclusively for QNB and the Issuer and no one else in connection with any offer of the securities described in the document. They will not regard any other person (whether or not a recipient of this document) as its client in relation to any offer of the securities described in the document and will not be responsible to anyone other than QNB and the Issuer for providing the protections afforded to its clients nor for giving advice in relation to any offer of the securities described in the document or any transaction or arrangement referred to herein.

You are responsible for protecting against viruses and other destructive items. Your receipt of the electronic transmission is at your own risk and it is your responsibility to take precautions to ensure that it is free from viruses and other items of a destructive nature.



QNB Finance Ltd

(an exempted company incorporated in the Cayman Islands with limited liability)

U.S.\$12,500,000,000

Medium Term Note Programme

guaranteed by

Qatar National Bank S.A.Q.

(incorporated as a société anonyme in Qatar)

Under the Medium Term Note Programme described in this Prospectus (the "**Programme**"), QNB Finance Ltd (the "**Issuer**"), subject to compliance with all relevant laws, regulations and directives, may from time to time issue Medium Term Notes (the "**Notes**") guaranteed (the "**Guarantee**") by Qatar National Bank S.A.Q. (the "**Guarantor**" or "**QNB**" and, together with its subsidiaries and associates, the "**QNB Group**"). Notes to be issued under the Programme may comprise senior Notes (the "**Senior Notes**") and subordinated Notes (the "**Subordinated Notes**"). The aggregate nominal amount of Notes outstanding will not at any time exceed U.S.\$12,500,000,000 (or the equivalent in other currencies).

This Prospectus has been approved by the United Kingdom Financial Conduct Authority ("FCA") under Part VI of the Financial Services and Markets Act 2000 ("FSMA") (the "UK Listing Authority") as a base prospectus issued in compliance with the Prospectus Directive (as defined herein) and relevant implementing measures in the United Kingdom for the purposes of giving information with regard to the issue of the Notes described in this Prospectus for the period of 12 months from the date of this Prospectus. Application has been made for such Notes (other than PD Exempt Instruments (as defined below)) to be admitted to the official list (the "Official List") of the UK Listing Authority and to the London Stock Exchange plc (the "London Stock Exchange") for such Notes to be admitted to trading on the London Stock Exchange's Regulated Market (the "Market"). References in this Prospectus to Notes (other than PD Exempt Instruments) being "listed" (and all related references) shall mean that such Notes have been admitted to the Official List and have been admitted to trading on the Market. The Market is a regulated market for the purposes of the Directive 2004/39/EC of the European Parliament and of the Council on markets in financial instruments (a "Regulated Market"). The relevant Final Terms in respect of the issue of any Notes (other than PD Exempt Instruments) will specify whether or not such Notes will be listed on the Official List and admitted to trading on the Market (or any other stock exchange). If any Notes (other than PD Exempt Instruments) are to be admitted to trading on any other stock exchange, such admission will be in addition (rather than as an alternative) to their admission to trading on the Market. In the case of PD Exempt Instruments, the relevant Notes will not be listed and/or admitted to trading on the Market or any other Regulated Market, and the relevant pricing supplement document (the "Pricing Supplement") will state whether or not the relevant Notes will be listed and/or admitted to trading on an unregulated market. Accordingly, in the case of PD Exempt Instruments, each reference in this Prospectus to the relevant Final Terms shall be read and construed as a reference to the relevant Pricing Supplement, unless the context requires otherwise.

References in this Prospectus to "PD Exempt Instruments" are to instruments for which no prospectus is required to be published under the Prospectus Directive (as defined herein). For the purposes of any PD Exempt Instruments issued pursuant to this Programme, this document does not constitute a base prospectus within the meaning of Article 2.1 of the Prospectus Directive and will constitute listing particulars. Information contained in this Prospectus regarding PD Exempt Instruments and any Pricing Supplement relating thereto shall not be deemed to form part of this Prospectus, and the UK Listing Authority has neither approved nor reviewed information contained in this Prospectus in connection with the offering and sale of PD Exempt Instruments or in the related Pricing Supplement to which the PD Exempt Instruments are subject.

Each Series (as defined in "Overview of the Programme—Method of Issue") of Notes in bearer form will be represented on issue by a temporary global note in bearer form (each a "temporary Global Note") or a permanent global note in bearer form (each a "permanent Global Note"). Notes in registered form will be represented by registered certificates (each a "Certificate"), one Certificate being issued in respect of each Noteholder's entire holding of Registered Notes of one Series. Global Notes and Certificates may be deposited on the issue date with a common depositary on behalf of Euroclear Bank S.A./N.V. ("Euroclear") and Clearstream Banking, société anonyme ("Clearstream, Luxembourg") (the "Common Depositary"). The provisions governing the exchange of interests in Global Notes for other Global Notes and definitive Notes are described in "Summary of Provisions Relating to the Notes while in Global Form".

The credit ratings included or referred to in this Prospectus will be treated for the purposes of Regulation (EC) No 1060/2009 of the European Parliament and of the Council of 16 September 2009 on credit rating agencies, as amended (the "**CRA Regulation**") as having been issued by Moody's Investors Service Cyprus Limited ("**Moody's**"), Fitch Ratings Limited ("**Fitch**") and Standard & Poor's Credit Market Services Europe Limited ("**S&P**"). Each of Moody's, Fitch and S&P is established in the European Union and is registered under the CRA Regulation. As such, each of Moody's, Fitch and S&P is included in the list of credit rating agencies published by the European Securities and Markets Authority on its website in accordance with the CRA Regulation.

The Programme has been rated by Moody's, Fitch and S&P, subject to the Final Terms in respect of each issuance of Notes hereunder. Moody's has assigned Senior Notes and Subordinated Notes issued under the Programme the rating of (P)Aa3 and (P)A2, respectively. Fitch has assigned Notes of a long-term senior unsecured nature the rating of AA- and Notes of a short-term senior unsecured nature the rating of F1+ under the Programme. S&P has assigned the rating of A+ to senior unsecured Notes with a maturity of one year or more and A-1 for senior unsecured Notes with a maturity of less than one year.

Whether or not a rating has been given in relation to any Tranche of Notes will be disclosed in the relevant Final Terms. Tranches of Notes (as defined in "*Overview of the Programme—Method of Issue*") to be issued under the Programme will be rated or unrated. Where a Tranche of Notes is to be rated, such rating will not necessarily be the same as the rating assigned to the Notes already issued.

A security rating is not a recommendation to buy, sell or hold securities and may be subject to suspension, reduction or withdrawal at any time by the assigning rating agency.

Prospective investors should have regard to the factors described under the section headed "Risk Factors" in this Prospectus.

The Notes to which this Prospectus relates may be illiquid and/or subject to restrictions on their resale. Prospective purchasers of the Notes offered should conduct their own due diligence on the Notes. If you do not understand the contents of this Prospectus, you should consult an authorised financial adviser.

Arrangers

Barclays

HSBC

QNB Capital LLC

Dealers

ANZ Citigroup HSBC Mizuho Securities Société Générale Corporate & Investment Banking Barclays Commerzbank ING MUFG BofA Merrill Lynch Crédit Agricole CIB J.P. Morgan QNB Capital LLC Standard Chartered Bank

The date of this Prospectus is 7 November 2016

TABLE OF CONTENTS

Page

IMPORTANT NOTICES	i
PRESENTATION OF FINANCIAL AND OTHER INFORMATION	V
PRESENTATION OF CERTAIN RESERVES INFORMATION	V
PRESENTATION OF HYDROCARBON DATA	vi
PRESENTATION OF CERTAIN OTHER DATA RELATED TO QATAR	vi
OVERVIEW OF THE PROGRAMME	1
DOCUMENTS INCORPORATED BY REFERENCE	6
SUPPLEMENTARY PROSPECTUS	7
RISK FACTORS	8
FORM OF FINAL TERMS	31
FORM OF PRICING SUPPLEMENT	
TERMS AND CONDITIONS OF THE NOTES	45
SUMMARY OF PROVISIONS RELATING TO THE NOTES WHILE IN GLOBAL FORM	77
USE OF PROCEEDS	82
SELECTED FINANCIAL INFORMATION OF QNB	83
BUSINESS DESCRIPTION OF THE ISSUER	90
BUSINESS DESCRIPTION OF THE QNB GROUP	93
RISK MANAGEMENT AND COMPLIANCE	117
MANAGEMENT	139
OVERVIEW OF QATAR	151
BANKING INDUSTRY AND REGULATION IN QATAR	
TAXATION	173
SUBSCRIPTION AND SALE	175

IMPORTANT NOTICES

This Prospectus comprises a base prospectus for the purposes of Article 5.4 of Directive 2003/71/EC, as amended (the "**Prospectus Directive**") and for the purpose of giving information with regard to the Issuer, the Guarantor, the Guarantor and its subsidiaries and associates taken as a whole (the "**QNB Group**") and the Notes which, according to the particular nature of the Issuer, the Guarantor and the Notes, is necessary to enable investors to make an informed assessment of the assets and liabilities, financial position, profit and losses and prospects of the Issuer and the Guarantor.

The Issuer and the Guarantor each accept responsibility for the information contained in this Prospectus. To the best of the knowledge of the Issuer and the Guarantor (having taken all reasonable care to ensure that such is the case), the information contained in this Prospectus is in accordance with the facts and does not omit anything likely to affect the import of such information.

This Prospectus must be read and construed together with any supplements hereto and with any information incorporated by reference herein (see "*Documents Incorporated by Reference*") and, in relation to any Tranche of Notes which is the subject of Final Terms, must be read and construed together with the relevant Final Terms.

Certain information under the headings "Overview of Qatar", "Banking Industry and Regulation in Qatar" and "Business Description of the QNB Group" has been extracted from information provided by third-party sources and, in each case, the relevant source of such information is specified where it appears under those headings. Each of the Issuer and the Guarantor confirms that such information has been accurately reproduced and that, so far as it is aware, and is able to ascertain from information published by the relevant sources referred to, no facts have been omitted which would render the reproduced information inaccurate or misleading.

No person has been authorised to give any information or to make any representation other than those contained in this Prospectus in connection with the issue or sale of the Notes and, if given or made, such information or representation must not be relied upon as having been authorised by the Issuer, the Guarantor or any of the Dealers or the Arrangers (as defined in "Overview of the Programme"). Neither the delivery of this Prospectus nor any sale made in connection herewith shall, under any circumstances, create any implication that there has been no change in the affairs of the Issuer or the Guarantor since the date hereof or the date upon which this Prospectus has been most recently amended or supplemented or that there has been no adverse change in the financial position of the Issuer or the Guarantor since the date hereof or the date upon which this Prospectus has been most recently amended or supplemented or that any other information supplied in connection with the Programme is correct as of any time subsequent to the date on which it is supplied or, if different, the date indicated in the document containing the same.

In the case of any Notes which are to be admitted to trading on a regulated market within the European Economic Area or offered to the public in a Member State of the European Economic Area in circumstances which require the publication of a prospectus under the Prospectus Directive, the minimum specified denomination shall be $\bigcirc 100,000$ (or its equivalent in any other currency as at the date of issue of the Notes).

The distribution of this Prospectus and the offering or sale of the Notes in certain jurisdictions may be restricted by law. Persons into whose possession this Prospectus comes are required by the Issuer, the Guarantor, the Dealers and the Arrangers to inform themselves about and to observe any such restriction. The Notes have not been and will not be registered under the United States Securities Act of 1933 (the "**Securities Act**") and include Notes in bearer form that are subject to U.S. tax law requirements. Subject to certain exceptions, Notes may not be offered, sold or delivered within the United States or to U.S. persons. For a description of certain restrictions on offers and sales of Notes and on distribution of this Prospectus, see "Subscription and Sale".

This Prospectus does not constitute an offer of, or an invitation by or on behalf of, the Issuer, the Guarantor or the Dealers to subscribe for, or purchase, any Notes.

To the fullest extent permitted by law, none of the Dealers or the Arrangers accept any responsibility for the contents of this Prospectus or for any other statement made or purported to be made by an Arranger or a Dealer or on its behalf in connection with the Issuer, the Guarantor or the issue and offering of the Notes. Each Arranger and Dealer accordingly disclaims all and any liability whether arising in tort or contract or

otherwise (save as referred to above) which it might otherwise have in respect of this Prospectus or any such statement. Neither this Prospectus nor any financial statements of the Issuer or the Guarantor are intended to provide the basis of any credit or other evaluation and should not be considered as a recommendation by any of the Issuer, the Guarantor, the Arrangers or the Dealers that any recipient of this Prospectus or any financial statements of the Issuer or the Guarantor, the Arrangers or the Dealers that any recipient of this Prospectus or any financial statements of the Issuer or the Guarantor should purchase the Notes. Each potential purchaser of Notes should determine for itself the relevance of the information contained in this Prospectus and its purchase of Notes should be based upon such investigation as it deems necessary. None of the Dealers or the Arrangers undertakes to review the financial condition or affairs of the Issuer or potential investor in the Notes of any information coming to the attention of any of the Dealers or the Arrangers.

In making an investment decision, investors must rely on their own independent examination of the Issuer and the Guarantor and the terms of the Notes being offered, including the merits and risks involved. None of the Arrangers, the Dealers or any of their respective affiliates, the Issuer or the Guarantor makes any representation to any investor regarding the legality of its investment under any applicable laws. Any investor should be able to bear the economic risk of an investment in the Notes for an indefinite period of time.

The Notes may not be a suitable investment for all investors. Accordingly, each potential investor in any Notes must determine the suitability of that investment in light of its own circumstances. In particular, each potential investor should:

- have sufficient knowledge and experience to make a meaningful evaluation of the relevant Notes, the merits and risks of investing in the relevant Notes and the information contained or incorporated by reference in this Prospectus or any applicable supplement;
- have access to, and knowledge of, appropriate analytical tools to evaluate, in the context of its particular financial situation, an investment in the relevant Notes and the impact such investment will have on its overall investment portfolio;
- have sufficient financial resources and liquidity to bear all of the risks of an investment in the relevant Notes, including where principal or interest is payable in one or more currencies, or where the currency for principal or interest payments is different from the potential investor's currency;
- understand thoroughly the terms of the relevant Notes and be familiar with the behaviour of any relevant indices and financial markets; and
- be able to evaluate (either alone or with the help of a financial adviser) possible scenarios for economic, interest rate and other factors that may affect its investment and its ability to bear the applicable risks.

Some Notes are complex financial instruments. Sophisticated institutional investors generally do not purchase complex financial instruments as stand-alone investments. They purchase complex financial instruments as a way to reduce risk or enhance yield with an understood, measured, appropriate addition of risk to their overall portfolios. A potential investor should not invest in Notes which are complex financial instruments unless it has the expertise (either alone or with a financial adviser) to evaluate how the Notes will perform under changing conditions, the resulting effects on the value of the Notes and the impact this investment will have on the potential investor's overall investment portfolio.

The investment activities of certain investors are subject to legal investment laws and regulations, or review or regulation by certain authorities. Each potential investor should consult its legal advisers to determine whether and to what extent: (1) the Notes are legal investments for it; (2) the Notes can be used as collateral for various types of borrowing; and (3) other restrictions apply to its purchase or pledge of Notes. Financial institutions should consult their legal advisers or the appropriate regulators to determine the appropriate treatment of Notes under any applicable risk-based capital or similar rules.

STABILISATION

In connection with the issue of any Tranche (as defined in "Overview of the Programme—Method of Issue"), a Dealer or Dealers (if any) appointed as the stabilising manager(s) (the "Stabilising

Manager(s)") (or any person acting on behalf of any Stabilising Manager(s)) may over-allot Notes or effect transactions with a view to supporting the market price of the Notes at a level higher than that which might otherwise prevail. However, there is no assurance that the Stabilising Manager(s) (or any person acting on behalf of any Stabilising Manager(s)) will undertake stabilisation action. Any stabilisation action may begin on or after the date on which adequate public disclosure of the terms of the offer of the relevant Tranche is made and, if begun, may be ended at any time, but it must end no later than the earlier of 30 days after the issue date of the relevant Tranche and 60 days after the date of the allotment of the relevant Tranche. Any stabilisation action or over-allotment must be conducted by the relevant Stabilising Manager(s) (or any person acting on behalf of any Stabilising Manager(s)) in accordance with all applicable laws and rules.

NOTICE TO RESIDENTS OF QATAR

The Notes have not been and will not be offered, sold or delivered at any time, directly or indirectly, in the State of Qatar ("Qatar") (including the Qatar Financial Centre), in a manner that would constitute a public offering. This Prospectus has not been reviewed or approved by or registered with the Qatar Central Bank (the "QCB"), the Qatar Financial Markets Authority (the "QFMA"), the Qatar Financial Centre Regulatory Authority (the "QFCRA") or the Qatar Stock Exchange (the "QSE"). This Prospectus is strictly private and confidential, and may not be reproduced or used for any other purpose, nor provided to any person other than the recipient thereof.

NOTICE TO RESIDENTS OF THE KINGDOM OF BAHRAIN

In relation to investors in the Kingdom of Bahrain ("Bahrain"), Notes issued in connection with this Prospectus and related offering documents may only be offered in registered form to existing accountholders and accredited investors as defined by the Central Bank of Bahrain (the "CBB") in Bahrain where such investors make a minimum investment of at least U.S.\$100,000 or any equivalent amount in another currency or such other amount as the CBB may determine.

This offer does not constitute an offer of Notes in Bahrain pursuant to the terms of Article (81) of the Central Bank and Financial Institutions Law 2006 (decree Law No. 64 of 2006). This Prospectus and related offering documents have not been and will not be registered as a prospectus with the CBB. Accordingly, no Notes may be offered, sold or made the subject of an invitation for subscription or purchase, nor will this Prospectus or any other related document or material be used in connection with any offer, sale or invitation to subscribe or purchase Notes, whether directly or indirectly, to persons in Bahrain, other than to accredited investors for an offer outside Bahrain.

The CBB has not reviewed, approved or registered this Prospectus or related offering documents and it has not in any way considered the merits of the Notes to be offered for investment, whether in or outside Bahrain. Therefore, the CBB assumes no responsibility for the accuracy and completeness of the statements and information contained in this Prospectus and expressly disclaims any liability whatsoever for any loss howsoever arising from reliance upon the whole or any part of the content of this Prospectus. No offer of Notes will be made to the public in Bahrain, and this Prospectus must be read by the addressee only and must not be issued, passed to, or made available to the public generally.

NOTICE TO RESIDENTS OF THE KINGDOM OF SAUDI ARABIA

This Prospectus may not be distributed in the Kingdom of Saudi Arabia except to such persons as are permitted under the Offers of Securities Regulations issued by the Capital Market Authority of the Kingdom of Saudi Arabia (the "Capital Market Authority"). The Capital Market Authority does not make any representations as to the accuracy or completeness of this Prospectus, and expressly disclaims any liability whatsoever for any loss arising from, or incurred in reliance upon, any part of this Prospectus. Prospective purchasers of Notes issued under the Programme should conduct their own due diligence on the accuracy of the information relating to the Notes. If a prospective purchaser does not understand the contents of this Prospectus, he or she should consult an authorised financial adviser.

NOTICE TO CAYMAN ISLANDS RESIDENTS

No invitation may be made to any member of the public of the Cayman Islands to subscribe for the Notes, and this Prospectus shall not be construed as an invitation to any member of the public of the Cayman Islands to subscribe for the Notes.

NOTICE TO RESIDENTS OF JAPAN

The Notes have not been and will not be registered under the Financial Instruments and Exchange Act of Japan (Act No. 25 of 1948, as amended, the "Financial Instruments and Exchange Act"). The Notes will not be, directly or indirectly, offered or sold in Japan or to, or for the benefit of, any resident of Japan (which term as used herein means any person resident in Japan, including any corporation or other entity organised under the laws of Japan) or to others for re-offering or re-sale, directly or indirectly, in Japan or to, or for the benefit of, any resident of Japan except pursuant to an exemption from the registration requirements of, and otherwise in compliance with, the Financial Instruments and Exchange Act and other relevant laws and regulations of Japan.

PRESENTATION OF FINANCIAL AND OTHER INFORMATION

QNB prepared its audited consolidated financial statements as at and for the years ended 31 December 2015 and 2014 (the "2015 Financial Statements" and the "2014 Financial Statements", respectively) in accordance with International Financial Reporting Standards ("IFRS") as issued by the International Accounting Standards Board ("IASB") and applicable QCB regulations. QNB prepared its unaudited interim condensed consolidated financial statements as at and for the nine-month period ended 30 September 2016 (the "2016 Interim Financial Statements") in accordance with International Accounting Standard No. 34, "Interim Financial Reporting" and applicable QCB regulations.

The Issuer prepared its audited financial statements as at and for the years ended 31 December 2015 and 2014 in accordance with IFRS as issued by the IASB. The Issuer prepared its unaudited interim condensed financial statements for the nine-month period ended 30 September 2016 in accordance with International Accounting Standard No. 34, "Interim Financial Reporting".

The financial information of QNB as at and for the financial year ended 31 December 2015 included in this Prospectus has been derived from the 2015 Financial Statements (including the related notes thereto), and the financial information of QNB as at and for the financial years ended 31 December 2014 and 2013, respectively, included in this Prospectus has been derived from the 2014 Financial Statements (including the comparative information as at and for the financial year ended 31 December 2013 contained therein and including the related notes thereto). The financial information as at and for the nine-month periods ended 30 September 2016 and 2015, respectively, included in this Prospectus has been derived from the 2016 Interim Financial Statements (including the comparative information as at and for the nine-month period ended 30 September 2015 contained therein and including the related notes therein and including the related notes therein and including the related notes (including the comparative information as at and for the nine-month period ended 30 September 2015 contained therein and including the related notes therein and including the related notes therein and including the related notes therein.

In this Prospectus, unless otherwise specified or the context otherwise requires, all references to "Hong Kong" are to the Hong Kong Special Administrative Region of the People's Republic of China, all references to the "PRC" and "China" are to the People's Republic of China, excluding Taiwan, Hong Kong and Macau, all references to "QR", "Qatari riyals" and "riyals" are to the lawful currency for the time being of Qatar, all references to "dollars", "US dollars", "\$" and "U.S.\$" are to the lawful currency for the time being of the United States of America, all references to "HKD" are to the lawful currency for the time being of Hong Kong, all references to "CHF" are to the lawful currency for the time being of Hong Kong, all references to "CHF" are to the lawful currency for the time being of the people's Republic of China and all references to "AUD" and "Australian dollar" are to the lawful currency for the time being of Australia. Translations of amounts from riyals to U.S. dollars in this Prospectus are solely for the convenience of the reader. The riyal currently is, and since the mid-1980s has been, pegged to the U.S. dollar at a fixed exchange rate of 3.64 riyals per U.S. dollar and, accordingly, translations of amounts from riyals to U.S. dollars have been made at this exchange rate for all periods presented in this Prospectus.

Certain figures and percentages included in this Prospectus have been subject to rounding adjustments. Accordingly, figures shown in the same category presented in different tables may vary slightly and figures shown as totals in certain tables may not be an arithmetic aggregation of the figures which precede them.

References to a "billion" are to a thousand million.

PRESENTATION OF CERTAIN RESERVES INFORMATION

The "proven" reserves classification contained in this Prospectus is similar to, but does not directly correspond with, the definition of "proved" reserves used by the Society of Petroleum Engineers. Proven reserves are defined in this Prospectus as reserves that are equal to proven ultimate recovery minus cumulative production. Proven ultimate recovery includes:

- (i) the ultimate recovery that is assigned to areas defined by wells that have been drilled and the ultimate recovery that can be obtained from locations falling within areas defined by geological and engineering information, provided that there is no reasonable doubt as to their productivity;
- (ii) the ultimate recovery to be obtained from reservoirs which have proved to be productive by production tests, but which are not yet developed to the stage of production; and

(iii) the ultimate recovery to be obtained from successful application of supplementary recovery methods, based on experience gained from pilot tests or actual practices in similar reservoir conditions.

Certain reserves information presented in this Prospectus is based on BP's annual "Statistical Review of World Energy". This report has not been reviewed by an independent consultant for the purposes of this offering.

PRESENTATION OF HYDROCARBON DATA

Barrel measurements for volumes sold will vary from volumes produced and will differ between the oil produced onshore, which is lighter and sweeter, and the oil produced offshore, which is heavier and more sour.

For information on dry gas, normal cubic metres have been converted to standard cubic feet, with one actual cubic metre equivalent to 37.32584 standard cubic feet. This is not a straight volumetric conversion, as normal cubic metres are measured at one bar and zero degrees Celsius, while standard cubic feet are measured at one bar and 60 degrees Fahrenheit.

Propane has been converted based on 12.40 barrels per tonne and normal butane has been converted based on 10.94 barrels per tonne.

All converted data in this Prospectus with respect to butane, propane and dry gas are estimates only and actual volumes may differ.

Proven and expected reserves of natural gas have been converted to BOE in this Prospectus using the methodology in BP's "Statistical Review of World Energy", which converts gas to BOE on a calorific basis according to a conversion factor of 1 bcf of gas to 0.19 million BOE.

The information provided in this Prospectus on production capacity includes an allowance for plant reliability and as a result does not represent peak throughput capacity for the relevant plant or equipment. Production capacity data is consistent with expected typical average production rates. Volumes presented for production capacity following completion of certain projects are forward-looking projections based upon engineering estimates and actual performance may vary.

References in this Prospectus to "**tonnes**" are to metric tonnes. One tonne in this Prospectus equals 1,000 kilograms. References in this Prospectus to "**bcf**" are to billion standard cubic feet and references to "**tcf**" are to trillion standard cubic feet. References in this Prospectus to "**BOE**" are to barrels of oil equivalent.

PRESENTATION OF CERTAIN OTHER DATA RELATED TO QATAR

Unless otherwise stated, all annual information contained in this Prospectus has been prepared on the basis of calendar years. Certain figures included in this Prospectus have been rounded and, as a result, the totals of the figures presented may vary slightly from the actual arithmetic totals of such figures.

Statistical data and other information presented herein related to Qatar, in particular information presented under "Overview of Qatar", "Banking Industry and Regulation in Qatar" and "Business Description of the QNB Group", is based on information made available by governmental agencies and entities of Qatar, including the Ministry of Finance, Qatar Petroleum ("QP"), QCB and the Ministry of Development Planning and Statistics (the "MDPS"). In addition, all references in this document to "Qatar" or the "State" are to the State of Qatar. References to the "Government" are to the Government of the State of Qatar.

All of the data relating to the State of Qatar appearing in this Prospectus under "Overview of Qatar" and the market, industry and competitive position appearing in this Prospectus under "Banking Industry and Regulation in Qatar" has been obtained from: (i) the 2011, 2012, 2013 and 2014 Annual Reports issued by the QCB; Statistical Bulletins issued by the QCB; the "Annual Energy Review" published by the U.S. Energy Information Administration (the "USEIA"); BP's annual "Statistical Review of World Energy"; the CIA Factbook; and reports issued by the MDPS; (ii) third-party industry expert reports; (iii) Qatari press reports and publications, edicts and resolutions of Qatar; and (iv) published financial statements of certain commercial banks in Qatar. In the case of the presented statistical information, similar statistics may be obtainable from other sources, although the underlying assumptions and methodology, and consequently the

resulting data, may vary from source to source. The Issuer and QNB have relied on the accuracy of such aforementioned information without carrying out an independent verification thereof and cannot guarantee their accuracy. The Issuer and QNB confirm that such information has been accurately reproduced, and, as far as the Issuer and QNB are aware and able to ascertain from information published by such sources, no facts have been omitted from the information in this Prospectus that would render it inaccurate or misleading. See "Presentation of Financial and Other Information", "Presentation of Certain Reserves Information", and "Presentation of Hydrocarbon Data".

Prospective investors in the Notes should review the description of the economy of Qatar set forth in this Prospectus in light of the following observations. Statistics contained in this Prospectus, including those in relation to nominal gross domestic product ("**GDP**"), have been obtained from, among others, the Ministry of Finance, the QCB and the MDPS. Such statistics, and the component data on which they are based, may be unreliable and may not have been compiled in the same manner as data provided by similar sources in Western Europe and the United States. Similar statistics may be obtainable from other sources, although the underlying assumptions, methodology and consequently the resulting data may vary from source to source. There may also be material variances between preliminary or estimated data set forth in this Prospectus and actual results, and between the data set forth in this Prospectus and corresponding data previously published by or on behalf of Qatar. In addition, due to deficiencies in the currency of certain data, some information for recent years is not available as of the date of this Prospectus. Consequently, the statistical data contained in this Prospectus should be treated with caution by prospective investors.

INTENTIONALLY LEFT BLANK

OVERVIEW OF THE PROGRAMME

The following overview does not purport to be complete and is taken from, and is qualified in its entirety by, the remainder of this Prospectus and, in relation to the terms and conditions of any particular Tranche, the applicable Final Terms. The Issuer, the Guarantor and any relevant Dealer(s) may agree that Notes shall be issued in a form other than that contemplated in the Terms and Conditions of the Notes, in which event, in the case of listed Notes only, if appropriate, a supplemental prospectus will be published.

Issuer	QNB Finance Ltd.
Guarantor	Qatar National Bank S.A.Q.
Description	Guaranteed Medium Term Note Programme.
Size	Up to U.S.\$12,500,000,000 (or the equivalent in other currencies at the date of issue) aggregate nominal amount of Notes outstanding at any one time.
Arrangers	Barclays Bank PLC, HSBC Bank plc and QNB Capital LLC.
Dealers	Australia and New Zealand Banking Group Limited, Barclays Bank PLC, Citigroup Global Markets Limited, Commerzbank Aktiengesellschaft, Crédit Agricole Corporate and Investment Bank, HSBC Bank plc, ING Bank N.V., J.P. Morgan Securities plc, Merrill Lynch International, Mizuho International plc, MUFG Securities EMEA plc, QNB Capital LLC, Société Générale and Standard Chartered Bank.
	The Issuer may from time to time terminate the appointment of any dealer under the Programme or appoint additional dealers either in respect of one or more Tranches or in respect of the whole Programme. References in this Prospectus to " Permanent Dealers " are to the persons listed above as Dealers and to such additional persons that are appointed as dealers in respect of the whole Programme (and whose appointment has not been terminated) and references to " Dealers " are to all Permanent Dealers and all persons appointed as a dealer in respect of one or more Tranches.
Fiscal and Principal Paying Agent	The Bank of New York Mellon, acting through its London Branch.
Method of Issue	The Notes will be issued on a syndicated or non-syndicated basis. The Notes will be issued in series (each a "Series") having one or more issue dates and on terms otherwise identical (or identical other than in respect of the first payment of interest), the Notes of each Series being intended to be interchangeable with all other Notes of that Series. Each Series may be issued in tranches (each a "Tranche") issued on the same or different issue dates. The specific terms of each Tranche (which will be completed, where necessary, with the relevant terms and conditions and, save in respect of the issue date, issue price, first payment of interest and nominal amount of the Tranche, will be identical to the terms of other Tranches of the same Series) will be completed in the final terms (the "Final Terms").
Issue Price	Notes may be issued at their nominal amount or at a discount or premium to their nominal amount. The price and amount of Notes to be issued will be determined by the Issuer, QNB and the relevant Dealer(s).
Form of Notes	The Notes may be issued in bearer form (" Bearer Notes ") or in registered form (" Registered Notes ") only. Each Tranche of Bearer Notes will be represented on issue by a temporary Global Note if (i) definitive Notes are to be made available to Noteholders following the expiry of 40 days after their issue date or (ii) such Notes have an initial maturity of more than one year and are being issued in compliance with the D Rules (as defined in " <i>Selling</i>

Restrictions" below); otherwise such Tranche will be represented by a permanent Global Note. Registered Notes will be represented by Certificates, one Certificate being issued in respect of each Noteholder's entire holding of Registered Notes of one Series. Certificates representing Registered Notes that are registered in the name of a nominee for one or more clearing systems are referred to as "Global Certificates".

- Clearing Systems...... Clearstream, Luxembourg, Euroclear and, in relation to any Tranche, such other clearing system as may be agreed between the Issuer, the Fiscal and Principal Paying Agent and the relevant Dealer.
- **Initial Delivery of Notes**...... On or before the issue date for each Tranche, the Global Note representing Bearer Notes or the Certificate representing Registered Notes may be deposited with a common depositary for Euroclear and Clearstream, Luxembourg. Global Notes or Certificates may also be deposited with any other clearing system or may be delivered outside any clearing system provided that the method of such delivery has been agreed in advance by the Issuer, the Fiscal and Principal Paying Agent and the relevant Dealer. Registered Notes that are to be credited to one or more clearing systems on issue will be registered in the name of nominees or a common nominee for such clearing systems.

- Specified Denomination Definitive Notes will be in such denominations as may be specified in the relevant Final Terms save that (i) in the case of any Notes which are to be admitted to trading on a regulated market within the European Economic Area or offered to the public in an EEA State in circumstances which require the publication of a prospectus under the Prospectus Directive, the minimum specified denomination shall be €100,000 (or its equivalent in any other currency as at the date of issue of the Notes); and (ii) unless otherwise permitted by then-current laws and regulations, Notes (including Notes denominated in sterling) which have a maturity of less than one year and in respect of which the issue proceeds are to be accepted by the Issuer in the United Kingdom or whose issue otherwise would constitute a contravention of section 19 of the FSMA will have a minimum denomination of £100,000 (or its equivalent in other currencies).
- **Fixed Rate Notes**...... Fixed interest will be payable in arrear on the date or dates in each year specified in the relevant Final Terms.
- Floating Rate Notes Floating Rate Notes (as defined in "*Terms and Conditions of the Notes*") will bear interest determined separately for each Series as follows:
 - (i) on the same basis as the floating rate under a notional interest rate swap transaction in the relevant Specified Currency governed by an agreement incorporating the 2006 ISDA Definitions, as published by the International Swaps and Derivatives Association, Inc.; or
 - (ii) by reference to the relevant Reference Rate as adjusted for any applicable margin.

	Interest periods will be specified in the relevant Final Terms.
Zero Coupon Notes	Zero Coupon Notes (as defined in " <i>Terms and Conditions of the Notes</i> ") may be issued at their nominal amount or at a discount to it and will not bear interest.
Interest Periods and	
Interest Rates	The length of the interest periods for the Notes and the applicable interest rate or its method of calculation may differ from time to time or be constant for any Series. Notes may have a maximum interest rate, a minimum interest rate, or both. The use of interest accrual periods permits the Notes to bear interest at different rates in the same interest period. All such information will be set out in the relevant Final Terms.
Redemption	The relevant Final Terms will specify the basis for calculating the redemption amounts payable. Unless permitted by then-current laws and regulations, Notes (including Notes denominated in sterling) which have a maturity of less than one year and in respect of which the issue proceeds are to be accepted by the Issuer in the United Kingdom or whose issue otherwise constitutes a contravention of section 19 of the FSMA must have a minimum redemption amount of £100,000 (or its equivalent in other currencies).
Optional Redemption	The Final Terms issued in respect of each issue of Notes will state whether such Notes may be redeemed prior to their stated maturity at the option of the Issuer (either in whole or in part) and/or the holders and, if so, the terms applicable to such redemption.
Guarantee	Payment obligations of the Issuer under the Senior Notes will be unconditionally and irrevocably guaranteed by the Guarantor.
Subordinated Guarantee	Payment obligations of the Issuer under the Subordinated Notes will (subject as provided in the Subordinated Guarantee) be unconditionally and irrevocably guaranteed by the Guarantor on a subordinated basis.
Status of the Senior Notes and Guarantee	The Senior Notes and Guarantee will constitute direct, unconditional and (subject to the provisions of Condition 4 (<i>Negative Pledge</i>)) unsecured obligations of the Issuer and the Guarantor, respectively, and will rank <i>pari passu</i> among themselves and (save for such exceptions as may be provided by applicable legislation and subject to Condition 4 (<i>Negative Pledge</i>)) at least equally with all other unsecured and unsubordinated obligations of the Issuer and the Guarantor, respectively, from time to time outstanding.
Status of the Subordinated Notes	The Subordinated Notes are direct, conditional and unsecured obligations of the Issuer and rank <i>pari passu</i> and without any preference among themselves. Payments in respect of the Subordinated Notes will be subordinated as described in Condition 3(d) (<i>Status of the Subordinated Notes</i>).
Negative Pledge	The Senior Notes will have the benefit of a negative pledge as described in " <i>Terms and Conditions of the Notes—Negative Pledge</i> ".
Cross-Default	The Senior Notes will have the benefit of a cross-default provision as described in " <i>Terms and Conditions of the Notes—Events of Default</i> ".
Ratings	The Programme has been rated by Moody's, Fitch and S&P, subject to the Final Terms in each case. Moody's has assigned Senior Notes and Subordinated Notes issued under the Programme the rating of (P)Aa3 and (P)A2, respectively. Fitch has assigned Notes of a long-term senior unsecured nature the rating of AA- and Notes of a short-term senior unsecured nature the

	rating of F1+ under the Programme. S&P has assigned the rating of A+ to senior unsecured Notes with a maturity of one year or more and A-1 for senior unsecured Notes with a maturity of less than one year. Tranches of Notes will be rated or unrated. Where a Tranche of Notes is to be rated, such rating will be specified in the relevant Final Terms.
	A credit rating is not a recommendation to buy, sell or hold securities and may be subject to suspension, reduction or withdrawal at any time by the assigning rating agency.
Early Redemption	Except as provided in "Optional Redemption" above, Notes will be redeemable at the option of the Issuer prior to maturity only for tax reasons. See "Terms and Conditions of the Notes—Redemption, Purchase and Options".
Withholding Tax	All payments of principal and interest in respect of the Notes will be made free and clear of withholding taxes of the Cayman Islands or Qatar, unless the withholding is required by law. In such event, the Issuer or the Guarantor shall (subject to the exceptions in Condition 8 (<i>Taxation</i>)) pay such additional amounts as shall result in receipt by the Noteholder of such amounts as would have been received by it had no such withholding been required, all as described in " <i>Terms and Conditions of the Notes</i> — <i>Taxation</i> ".
Governing Law	English law (save for the provisions of Conditions 3(c) and 3(d) relating to subordination and waiver of set-off of the Subordinated Notes, which are governed by Qatari law).
Listing and Admission to Trading	Application has been made to list Notes (other than PD Exempt Instruments) issued under the Programme on the Official List and to admit them to trading on the Market. In the case of PD Exempt Instruments, the relevant Notes will not be listed and/or admitted to trading on the Market or any other Regulated Market, and the applicable Pricing Supplement will state whether or not the relevant Notes will be listed and/or admitted to trading on an unregulated market.
	Information contained in this Prospectus regarding PD Exempt Instruments shall not be deemed to form part of this Prospectus, and the UK Listing Authority has neither approved nor reviewed information contained in this Prospectus in connection with PD Exempt Instruments.
Immunity	To the extent that the Issuer or the Guarantor, respectively, may claim for itself or its assets or revenues immunity from jurisdiction, enforcement, prejudgment proceedings, injunctions and all other legal proceedings and relief and to the extent that such immunity (whether or not claimed) may be attributed to it or its assets or revenues, the Issuer and the Guarantor will agree in the Notes not to claim and will irrevocably and unconditionally waive such immunity in relation to any legal proceedings or disputes. Further, the Issuer and the Guarantor, respectively, will irrevocably and unconditionally consent to the giving of any relief or the issue of any legal proceedings, including, without limitation, jurisdiction, enforcement, prejudgment, proceedings and injunctions in connection with any legal proceedings or disputes.
Selling Restrictions	The United States, the United Kingdom, the Cayman Islands, Qatar, the Kingdom of Saudi Arabia, the Kingdom of Bahrain, the Dubai International Financial Centre (" DIFC "), the United Arab Emirates (the " UAE ") (excluding the DIFC), Hong Kong, Singapore, the PRC and Japan. See " <i>Subscription and Sale</i> ".
	The Issuer is Category 2 for the purposes of Regulation S under the Securities

Act.

The Notes will be issued in compliance with U.S. Treas. Reg. \$1.163-5(c)(2)(i)(D) (or any successor rules in substantially the same form that are applicable for purposes of Section 4701 of the U.S. Internal Revenue Code of 1986, as amended (the "**Code**")) (the "**D Rules**") unless (i) the relevant Final Terms states that Notes are issued in compliance with U.S. Treas. Reg. \$1.163-5(c)(2)(i)(C) (or any successor rules in substantially the same form that are applicable for purposes of Section 4701 of the Code) (the "**C Rules**") or (ii) the Notes are issued other than in compliance with the D Rules or the C Rules but in circumstances in which the Notes will not constitute "registration required obligations" under the United States Tax Equity and Fiscal Responsibility Act of 1982 ("**TEFRA**"), which circumstances will be referred to in the relevant Final Terms as a transaction to which TEFRA is not applicable.

DOCUMENTS INCORPORATED BY REFERENCE

This Prospectus should be read and construed in conjunction with the 2015 Financial Statements, the 2014 Financial Statements, the 2016 Interim Financial Statements and the audited financial statements of the Issuer as at and for the years ended 31 December 2015 and 2014 and the unaudited interim condensed financial statements of the Issuer as at and for the nine-month period ended 30 September 2016, which have been previously published and which have been filed with the Financial Conduct Authority. This Prospectus should also be read and construed in conjunction with the Terms and Conditions set out on pages 30 to 66 of the prospectus dated 5 November 2012 relating to the Programme (the "2012 Conditions"), the Terms and Conditions set out on pages 44 to 75 of the prospectus dated 18 November 2013 relating to the Programme (the "2013 Conditions"), the Terms and Conditions set out on pages 48 to 80 of the prospectus dated 17 November 2014 relating to the Programme (the "2014 Conditions") and the Terms and Conditions set out on pages 48 to 80 of the prospectus dated 3 November 2015 relating to the Programme (the "2015 Conditions"). Such documents shall be incorporated in, and form part of, this Prospectus, save that any statement contained in a document which is incorporated by reference herein shall be modified or superseded for the purpose of this Prospectus to the extent that a statement contained herein modifies or supersedes such earlier statement (whether expressly, by implication or otherwise). Any statement so modified or superseded shall not, except as so modified or superseded, constitute a part of this Prospectus.

Those parts of the documents incorporated by reference in this Prospectus which are not specifically incorporated by reference in this Prospectus are either not relevant for prospective investors in the Certificates or the relevant information is included elsewhere in this Prospectus. Any documents themselves incorporated by reference in the documents incorporated by reference in this Prospectus shall not form part of this Prospectus.

Copies of documents incorporated by reference in this Prospectus may be obtained (without charge) from the registered office of the Issuer or the Paying Agent, or the website of the Regulatory News Service operated by the London Stock Exchange at: http://www.londonstockexchange.com/exchange/news/market-news/market-news-home.html.

SUPPLEMENTARY PROSPECTUS

If at any time the Issuer shall be required to prepare a supplementary prospectus pursuant to section 87Q(4) of the FSMA, the Issuer will prepare and make available an appropriate amendment or supplement to this Prospectus which, in respect of any subsequent issue of Notes to be listed on the Official List and admitted to trading on the Market, shall constitute a supplementary prospectus as required by the UK Listing Authority and section 87Q(4) of the FSMA.

Each of the Issuer and the Guarantor has given an undertaking to the Dealers that if at any time during the duration of the Programme there is a significant new factor, material mistake or material inaccuracy relating to information contained in this Prospectus which is capable of affecting the assessment of any Notes and whose inclusion in or removal from this Prospectus is necessary for the purpose of allowing an investor to make an informed assessment of the assets and liabilities, financial position, profits and losses and prospects of the Issuer and the Guarantor, and the rights attaching to the Notes, the Issuer shall prepare an amendment or supplement to this Prospectus or publish a replacement Prospectus for use in connection with any subsequent offering of the Notes, and shall supply to each Dealer such number of copies of such supplement hereto as such Dealer may reasonably request.

RISK FACTORS

Each of the Issuer and the Guarantor believes that the following factors may affect its ability to fulfil its obligations under the Notes and the Deed of Guarantee, as the case may be. Most of these factors are contingencies that may or may not occur and neither the Issuer nor the Guarantor is in a position to express a view on the likelihood of any such contingency occurring. The order in which the risks are presented below does not necessarily reflect the likelihood of their occurrence or the magnitude of their potential impact on the Issuer or the Guarantor. In addition, factors that the Issuer and the Guarantor believe are material for the purpose of assessing the market risks associated with the Notes are described below.

Each of the Issuer and the Guarantor believes that the factors described below represent the principal risks inherent in investing in the Notes, but the inability of the Issuer or the Guarantor to pay interest, principal or other amounts on or in respect of the Notes may occur for other reasons which may not be considered significant risks by the Issuer and the Guarantor based on information currently available to them or which they may not currently be able to anticipate. Prospective investors should also read the detailed information set out elsewhere in this Prospectus and reach their own views prior to making any investment decision. Prospective investors should also consult their own financial and legal advisers about risks associated with an investment in the Notes and the suitability of investing in the Notes in light of their particular circumstances, without relying on the Issuer, the Guarantor, the Arrangers or the Dealers. Prospective investors are advised to make, and will be deemed by the Arrangers, the Dealers, the Issuer and the Guarantor to have made, their own investigations in relation to such factors before making any investment decision.

Factors that may affect the Issuer's ability to fulfil its obligations under the Notes

The Issuer is a special purpose company that is entirely dependent on QNB to service its payment obligations under the Notes

The Issuer is an exempted company with limited liability incorporated under the laws of the Cayman Islands for the principal purpose of providing funding, through the international capital markets, to QNB. The first of such funding activities was undertaken on 16 November 2010 when the Issuer issued its U.S.\$1.5 billion 3.125 per cent. notes due 2015. Since such date, the Issuer has from time to time issued Notes under the Programme. See "*Business Description of the Issuer*". In the case of each such issuance under the Programme, the notes are guaranteed by QNB and the proceeds of each issuance made available to QNB pursuant to one or more loan agreements (each, a "**Notes Loan Agreement**"), whereby QNB will be obligated to make payments to the Issuer that match the payment obligations of the Issuer under the Notes.

As the Issuer does not have any business operations, the Issuer will be entirely dependent on QNB to service its payment obligations under the Notes. Therefore, the Issuer's ability to fulfil its payment obligations under the Notes is entirely dependent on QNB's performance, and thus the Issuer is subject to all the risks to which QNB is subject, including to the extent that such risks could limit QNB's ability to satisfy in full and on a timely basis its obligations under the Deed of Guarantee. See "*—Factors that may affect QNB's ability to fulfil its obligations under the Deed of Guarantee*" for a further description of certain of these risks.

Factors that may affect QNB's ability to fulfil its obligations under the Deed of Guarantee and the Notes Loan Agreements

QNB's business, financial condition, results of operations and prospects are and will continue to be affected by global and regional financial markets and economic conditions

The financial services industry generally prospers in periods of economic growth and stable geopolitical conditions and benefits from capital markets that are transparent, liquid and buoyant and experience positive investor sentiment. Any future increase in market volatility could result in a material reduction in the availability of financing, both for financial institutions and their customers, compelling many financial institutions to rely on central banks and governments to provide liquidity and, in some cases, additional capital. More recently, the anticipated exit of the UK from the European Union has also caused, and threatens to continue to be a source of, market disruption, particularly with respect to the UK and its main trading partners in Europe. Enhanced credit risks could arise from a general deterioration in local or global economic conditions or from systemic risks within the financial systems. A recent source of potential risk in the global financial system comes from tightening monetary policy in the U.S. Short-term interest rates in the U.S. have

risen since the U.S. Federal Reserve Bank increased its policy interest rate by 25 basis points in December 2015 and has repeatedly stated that it expects to increase such rate in further incremental steps in the near future. Higher U.S. interest rates have led to capital flows out of emerging markets and into advanced economies and a stronger U.S. dollar. As a result, the burden of servicing U.S. dollar-denominated debt has increased along with credit and systemic risks. These factors have also led to tighter financial conditions and slower growth in emerging markets. Governments around the world, including in Qatar and some of the other countries in the Middle East and North Africa ("MENA") region, have taken actions intended to stabilise financial markets and prevent the failure of financial institutions. See "Banking Industry and Regulation in Qatar".

Changes in interest rates and/or widening credit spreads can create a less favourable environment for certain of QNB Group's businesses and could lead to a decrease in the demand for certain loans and other products and services offered by the QNB Group. In addition, fluctuations in interest rates and credit spreads have affected the fair value of financial instruments held by QNB.

QNB's operations are concentrated in economies that are relatively dependent on the price of crude oil. Brent crude oil prices averaged over U.S.\$100 per barrel for the period 2011 to 2013 and for the first half of 2014, but then fell sharply to reach lows of an average U.S.\$32 per barrel in January 2016, before recovering slightly to an average of U.S.\$47 per barrel in September 2016. This led to a reduction in revenue flowing into the economies and businesses of a number of countries in which ONB operates. The reduced economic activity resulting from lower oil prices could impact the demand for loans and other products and services offered by QNB. The deteriorating macroeconomic environment has increased the risk of future credit losses, although in Qatar non-performing loans as a share of total loans have continued to fall, from 1.9 per cent. in 2013 to 1.6 per cent. in 2015, according to the QCB. The foregoing factors also affect QNB's flexibility in planning for, or reacting to, changes in the QNB Group's operations and in the financial industry generally. If these levels of market disruption and volatility continue or recur, the QNB Group may experience reductions in business activity, increased funding costs and funding pressures, decreased asset values, credit losses, write-downs and impairment charges, and lower profitability and cash flows. ONB's business and financial performance may also be affected by future recovery rates on assets and the historical assumptions underlying asset recovery rates, which may not be as accurate given the unprecedented market volatility and disruption during the past several years.

Accordingly, as a result of the foregoing, QNB's business, financial condition, results of operations or prospects may be adversely affected by conditions in global and regional financial markets and by global and regional economic conditions which may, in turn, affect the Issuer's ability to perform its obligations under the Notes and QNB's ability to perform its obligations under the Deed of Guarantee.

Slower economic growth in the countries where the QNB Group operates could adversely impact QNB

The QNB Group's total net loans and advances have increased in recent years, growing by: (i) 30.6 per cent. to QR507.1 billion (U.S.\$139.3 billion) as at 30 September 2016 from QR388.3 billion (U.S.\$106.7 billion) as at 31 December 2015; (ii) 14.8 per cent. to QR388.3 billion (U.S.\$106.7 billion) as at 31 December 2015 from QR338.1 billion (U.S.\$92.9 billion) as at 31 December 2014; and (iii) 8.8 per cent. to QR338.1 billion (U.S.\$92.9 billion) as at 31 December 2014 from QR310.7 billion (U.S.\$85.4 billion) as at 31 December 2013. The growth in QNB's assets and loan portfolio over the past several years has been supported by the rapid growth of the economy in Qatar. The economies of Qatar and the other Gulf Cooperation Council ("GCC") countries are dependent on oil and gas and related industries, as well as the prices and quantities of these commodities. Although over the past few years Qatar has tried to diversify away from oil and gas, a significant portion of government revenue is dominated by oil and gas, contributing an estimated U.S.\$58 million, or 82 per cent., of total revenues by 31 December 2015. Furthermore, the recent decline in global crude oil prices (with Brent crude oil prices averaging over U.S.\$100 per barrel for the period 2011 to 2013 and for the first half of 2014, but falling sharply to reach lows of an average U.S.\$32 per barrel in January 2016, before recovering slightly to an average of U.S.\$47 per barrel in September 2016) may potentially adversely affect economic activity in Qatar and the other GCC countries.

QNB's financial performance has been and will continue to remain closely linked to the rate of economic growth in Qatar and the other countries in which the QNB Group operates. Any deterioration in economic conditions in Qatar or the other countries in which the QNB Group operates, due to a deterioration in the oil and gas or related industries or due to other factors, could materially adversely affect many of QNB's borrowers and contractual counterparties which may, in turn, adversely affect QNB's business, financial

condition, results of operations or prospects and thereby affect the Issuer's ability to perform its obligations under the Notes and QNB's ability to perform its obligations under the Deed of Guarantee. See "—*QNB's investment and loan portfolios and deposit base are concentrated in Qatar and the MENA region, in Qatari riyals and U.S. dollars and in oil and gas and related industries*".

QNB began its international expansion in 2005 and does not have a long track record of operating its recently established and acquired international businesses, which are located in emerging markets and are thus subject to various risks relating to emerging markets generally

ONB has made significant investments since 2005 to implement its international expansion plan. For example. ONB has acquired a 34.5 per cent, stake in the Jordan-based Housing Bank for Trade & Finance, a 50.8 per cent. stake in ONB-Syria and a 82.59 per cent. stake in ONB Indonesia (known as ONB Kesawan until November 2014), and a 49.0 per cent. stake in the Libya-based Bank of Commerce and Development, among other acquisitions and investments made outside Qatar since 2005. Also, in line with its international expansion strategy, QNB has increased the stake it holds in a number of institutions in the Eastern Europe, Middle East and Africa (including Turkey) ("EEMEA") region to include increasing its stake from 23.8 per cent. to 40.0 per cent. in the UAE-based Commercial Bank International ("CBI") and from 23.1 per cent. to 50.8 per cent. in the Iraq-based Mansour Bank. On 2 June 2014, QNB increased its stake in QNB Indonesia to 78.59 per cent. and on 7 November 2014, QNB further increased its stake in QNB Indonesia to 82.59 per cent. On 4 September 2014, ONB acquired 12.5 per cent. (taking into account the convertible preference shares acquired by QNB) of Ecobank Transnational Incorporated ("Ecobank"), a leading pan-African bank, and later acquired an additional 11.0 per cent. on 15 September 2014, increasing the total stake held by QNB in Ecobank to 23.5 per cent. (taking into account the convertible preference shares acquired by QNB). Subsequently, in October 2014, Nedbank Group Ltd ("Nedbank") exercised its right to increase its stake in Ecobank to 20 per cent., reducing QNB's stake to 19.4 per cent. (taking into account the convertible preference shares held by QNB). In January 2015, QNB increased its stake in Ecobank in various tranches, resulting in QNB holding a stake of 20.0 per cent. in Ecobank (taking into account the convertible preference shares held by QNB). On 13 October 2016, QNB excercised its option to convert its preference shares in Ecobank into ordinary shares. On 15 June 2016, the ONB Group completed the acquisition of 99.81 per cent. of the shares of Finansbank A.S. (now known as "ONB Finansbank") from National Bank of Greece S.A. ("NBG"). QNB has subsequently increased its ownership stake in QNB Finansbank from 99.81 per cent. to 99.88 per cent. by purchasing shares from minority shareholders for a total cost of OR12.3 million (U.S.\$3.4 million).

QNB has announced its commitment to expand internationally by carefully selecting markets in the GCC and EEMEA region as well as the Southeast Asia region. See also "Business Description of the QNB Group— Competitive Strengths—Leading Regional Presence and Growing International Network" and "—Recent Developments".

QNB's projected growth over the coming years is, to a certain extent, dependent on the success and performance of these international acquisitions and investments in certain emerging markets, including, among others, Egypt, Iraq, Libya, India, China, Jordan, Syria, Indonesia, Sudan, South Sudan, Turkey and Yemen. Moreover, given the recent political turmoil, civil unrest and violence in Egypt, Iraq, Libya, Sudan, Syria, Turkey and Yemen, the QNB Group's investments in these markets, as well as other emerging markets, along with its related growth prospects and economic performance, could be materially adversely affected. There can be no assurance that such events in these countries or other countries in which the QNB Group operates will not escalate or occur in the future or that the governments of such countries will be successful in maintaining domestic order and stability. See "*—Factors relating to Qatar—Investing in securities involving emerging markets generally involves a higher degree of risk*".

In addition, QNB does not have a long history of operating in some of the countries in which the QNB Group now operates, and its ability to manage its existing businesses and its future growth depends upon a number of factors, including its ability to: (i) effectively increase the scope of its operational and financial systems and controls to handle the increased complexity and expanded geographic area of its operations; (ii) recruit, train and retain qualified personnel to manage and operate its growing business; and (iii) explore new markets and operate new businesses. There can be no assurance that QNB will be able to effectively implement its international expansion strategy, nor that the interests of QNB and its associates or the other shareholders of its associates will not conflict from time to time. QNB will continue to consider and review potential acquisition targets as well as other investment opportunities, both within and outside Qatar, if and when they present themselves. QNB evaluates and, in certain cases, engages in discussions and negotiations regarding these types of opportunities on an ongoing basis, some of which, if they are acted upon and are not ultimately successful, could have an adverse effect on QNB's business, financial condition, results of operations or prospects and thereby affect the Issuer's ability to perform its obligations under the Notes and QNB's ability to perform its obligations under the Deed of Guarantee.

QNB's ability to achieve its strategic objectives could be impaired if it is unable to maintain or obtain required licences, permits, approvals and consents

In order to carry out and expand its businesses, it is necessary for the QNB Group to maintain or obtain a variety of licences, permits, approvals and consents from various regulatory, legal, administrative, tax and other governmental authorities and agencies. The processes for obtaining these licences, permits, approvals and consents are often lengthy, complex, unpredictable and costly. If the QNB Group is unable to maintain or obtain the relevant licences, permits, approvals and consents, QNB's ability to achieve its strategic objectives could be impaired, with a consequent adverse effect on the market value of the Notes and/or on the Issuer's ability to perform its obligations under the Notes and QNB's ability to perform its obligations under the Deed of Guarantee.

QNB is subject to the risk that liquidity may not always be readily available; this risk may be exacerbated by conditions in global financial markets

Liquidity risk is the risk that QNB will be unable to meet its obligations, including funding commitments, as they become due. This risk is inherent in banking operations and can be heightened by a number of enterprise-specific factors, including over-reliance on a particular source of funding (including, for example, short-term and overnight funding), changes in credit ratings or market-wide phenomena such as market dislocation and major disasters. Credit markets worldwide have, since the final quarter of 2008, experienced a severe reduction in liquidity and term-funding in the aftermath of events in the U.S. sub-prime residential mortgage market and the resulting severe market dislocation. Since then, market fundamentals have improved, although a level of risk aversion still remains.

Perception of counterparty risk between banks has also increased significantly since the final quarter of 2008, which has led to reductions of certain traditional sources of liquidity, such as the debt markets, asset sales and redemption of investments. QNB's access to these traditional sources of liquidity may be restricted or available only at a higher cost, and there can be no assurance that the State will continue to provide the levels of support that it has provided to date, either to the Qatari banking sector generally or to QNB in particular.

In addition, uncertainty or volatility in the capital and credit markets may limit QNB's ability to refinance maturing liabilities with long-term funding and increase the cost of such funding. The availability to QNB of any additional financing it may need will depend on a variety of factors, such as market conditions, the availability of credit generally and to borrowers in the financial services industry specifically, the funding policies and positions of key depositors and QNB's financial condition, credit ratings and credit capacity.

In extreme market stress, QNB may be exposed to situations whereby it is unable to realise its high quality liquid assets in the market. If QNB is unable to realise its stock of high quality liquid assets to manage its liquidity requirements, this could affect the Issuer's ability to perform its obligations under the Notes and QNB's ability to perform its obligations under the Deed of Guarantee.

QNB has historically relied on corporate, retail and State of Qatar sovereign or public sector entity (PSE) deposits to meet most of its funding needs. Such deposits are subject to fluctuation due to certain factors outside QNB's control, such as any possible loss of confidence and competitive pressures, which could result in a significant outflow of deposits within a short period of time. As at 30 September 2016, 85.9 per cent. of QNB's funding (which includes amounts due to banks and financial institutions, customer deposits and other borrowed funds) had remaining maturities of one year or less or were payable on demand. Moreover, QNB is reliant on certain large deposits from a limited group of government-related and private sector corporate customers. It should be noted that the Government holds a 50 per cent. stake in QNB, and QNB is categorised as a Domestic Systemically Important Bank ("**DSIB**"). As at 30 September 2016, QNB's top 20 depositors accounted for 25.3 per cent. of total deposits. If a substantial portion of QNB's depositors withdraw their demand deposits or do not roll over their time deposits at maturity, QNB may need to seek other sources of

funding to meet its funding requirements, and there can be no assurance that QNB will be able to obtain additional funding on commercially reasonable terms as and when required, or at all. If QNB is unable to refinance or replace such deposits with alternative sources of funding or meet its liquidity needs, through deposits, the interbank markets or international capital markets, it could have an adverse effect on QNB's business, financial condition, results of operations or prospects and thereby affect the Issuer's ability to perform its obligations under the Notes and QNB's ability to perform its obligations under the Deed of Guarantee.

QNB's historical consolidated financial condition and results of operations may not be indicative of future performance

QNB's historical consolidated financial condition and results of operations may not be indicative of QNB's future financial condition and results of operations. Thus, there can be no assurance of QNB's continued profitability or increase in net assets in any future periods.

QNB may be subject to increased capital requirements or standards due to new governmental or regulatory requirements and changes in perceived levels of adequate capitalisation, and may also need additional capital in the future due to worsening economic conditions

Regulators in the markets in which the QNB Group operates have increased, and may in the future determine to increase, the capital requirements for the QNB Group's operations. For example, in May 2009, the QCB amended its methodology for calculating capital adequacy ratios by Qatari banks. Various other regulatory regimes to which QNB and its associates are subject, such as Basel III, which are to be implemented will affect capital adequacy ratios (and the level of capital required) applicable to financial institutions. QNB is categorised as a DSIB in Qatar and is required to hold an additional capital buffer as a consequence. For additional information regarding QCB Basel III requirements and QNB's procedures and controls implemented in respect of such requirements, please see "*Risk Management and Compliance*" and "*Banking Industry and Regulation in Qatar*". An increase in capital requirements may also arise due to market perception of adequate capitalisation levels and perceptions of rating agencies. QNB may also require additional capital in the future in the event that it experiences higher-than-expected increases in losses in QNB's operations or declines in asset quality resulting in higher-than-expected risk-weighted asset growth.

It therefore cannot be ruled out that QNB may need to obtain additional capital in the future. Such capital, whether in the form of debt financing or additional equity, may not be available on commercially favourable terms, or at all. Moreover, any such development may expose QNB to additional costs and liabilities requiring it to change how it conducts its business, including by reducing the risk and leverage of certain activities, or otherwise have an adverse effect on its business, the products and services it offers and the value of its assets. If QNB is unable to increase its capital adequacy ratios sufficiently, its credit ratings may be lowered and its cost of funding may increase.

Current market conditions in certain markets have increased the risk of loans being impaired, and loan losses have generally increased in the global banking sector

The QNB Group is exposed to the risk that borrowers may not repay their loans according to their contractual terms and that the collateral securing the payment of these loans may be insufficient. QNB continuously reviews and analyses its loan portfolio and credit risks, and QNB's provision for losses on loans is based on, among other things, its analysis of current and historical delinquency rates and loan management and the valuation of the underlying assets, as well as numerous other management assumptions.

QNB conducts regular stress tests of its credit portfolio under scenarios of differing severity in order to identify key vulnerabilities and to measure resultant impacts on asset quality and performance. However, these stress-testing activities do not provide assurance against impacts that may be realised through external shocks.

A material increase in loan losses could have a material adverse effect on QNB's business, financial condition, results of operations or prospects and thereby affect the Issuer's ability to perform its obligations under the Notes and QNB's ability to perform its obligations under the Deed of Guarantee.

The growth and diversification of QNB's loan portfolio has resulted in an increase in its credit exposure and risk profile

As QNB continues to grow and diversify its loan portfolio in both Qatar and the other markets in which the QNB Group operates, its management team will be required to continually monitor the credit quality of its loan portfolio. See "*Risk Management and Compliance*". QNB's overall growth strategy may further increase its exposure to credit risk, particularly as QNB expands its lending to a greater range of customers in markets outside of Qatar.

In March 2011, the QCB launched the Central Credit Bureau, the purpose of which is to collate information about customers based in Qatar and their credit history. However, given its lack of operational history, there can be no assurance that the Central Credit Bureau will support QNB's assessment of the overall debt level and creditworthiness of credit applicants in Qatar. Because the availability of accurate and comprehensive financial and general credit information on individuals and small businesses in Qatar and the MENA region is limited, it is likely to be more difficult for the QNB Group to accurately assess the credit risk associated with such lending.

As a result, retail and small business customers may be overextended by virtue of other credit obligations about which the QNB Group does not have knowledge. QNB is therefore exposed to retail and small business credit risks that it may not be able to accurately assess and provide for, particularly in those jurisdictions in which the QNB Group operates with complex rules relating to recoveries of problem loans. These factors may result in the QNB Group facing credit delinquencies in its loan portfolio. Although QNB has policies to deal with problem loans, there can be no assurance that these policies will result in full or partial recovery of these loans.

QNB's failure to maintain the growth of its loan portfolio through effective risk management policies could lead to higher loan loss provisioning and result in higher levels of defaults and write-offs, which, in turn, could have a material adverse effect on QNB's business, financial condition, results of operations or prospects and thereby affect the Issuer's ability to perform its obligations under the Notes and QNB's ability to perform its obligations under the Deed of Guarantee.

QNB is exposed to declining property values in Qatar on the collateral supporting residential and commercial real estate loans

QNB's total credit portfolio (before deducting specific provisions for impairment of loans and advances to customers and deferred profits) (see "Business Description of the QNB Group-Competitive Strengths-Strong Qatari Government Support") as at 30 September 2016 and 31 December 2015 was QR519.3 billion (U.S.\$142.7 billion) and QR395.5 billion (U.S.\$108.7 billion), respectively, of which real estate and contracting amounted to 13.0 per cent., or QR67.5 billion (U.S.\$18.6 billion), and 13.2 per cent., or QR52.1 billion (U.S.\$14.3 billion), respectively. Residential property prices and commercial property prices in Qatar and most of the other markets in which the QNB Group operates generally declined from 2009, reflecting the slowdown in economic growth as well as uncertainty and lower availability of credit. However, property prices in Qatar recovered strongly between 2010 and 2015 as the population continued to grow robustly. According to the Qatar Central Bank real estate index, property prices rose 20.7 per cent. in 2013, 34.5 per cent. in 2014 and 14.5 per cent, in 2015. This has raised concerns that the real estate market could be overheating. The IMF Article IV report published in April 2015 stated that "real estate valuations appear on the upper end of a range consistent with fundamentals". However, since 2015, price increases in the property market have slowed. QCB's real estate index increased 1.2 per cent. in the first half of 2016. Rent inflation also slowed from an average of 7.8 per cent. in 2014 to 2.9 per cent. in 2015, but prices have increased in recent months, and inflation averaged 5.4 per cent. in the first half of 2016.

Although the property market in Qatar has strengthened, economic and other factors could lead to contraction in the residential mortgage and commercial lending market and to decreases in residential and commercial property prices which would impact on QNB's profitability. See "—A recurrence of rising inflation, or continued deflation, may impact QNB's profitability".

Market fluctuations and volatility may adversely affect the value of QNB's positions in certain securities and make it more difficult to assess the fair value of certain of its assets

As a result of the 2008-2009 global financial crisis, financial markets were subject to significant stress conditions, with steep declines in perceived or actual asset values accompanied by a severe reduction in market liquidity. These events affected the prices of bonds, equities and other securities that QNB holds. While financial markets have generally improved since the global financial crisis, they are still exposed to significant changes in the value of assets. The expected tightening of monetary policy in the U.S. and capital flows from emerging markets has created sharp changes in asset values and a tightening of financial market conditions. Any further deterioration in economic and financial market conditions could lead to future impairment charges and markdowns of QNB's investment portfolio. Moreover, market volatility and illiquidity may make it difficult to value certain investment exposures. Valuations in future periods, reflecting then-prevailing market conditions, may result in significant changes in the fair values of QNB's exposure. In addition, the value ultimately realised by QNB may be materially different from the current or estimated fair value. Any of these factors could require QNB to recognise valuation losses or realise impairment charges, any of which may adversely affect its business, financial condition, results of operations or prospects and thereby affect the Issuer's ability to perform its obligations under the Notes and QNB's ability to perform its obligations under the Notes and QNB's ability to perform its obligations under the Deed of Guarantee.

QNB's investment and loan portfolios and deposit base are concentrated in Qatar and the MENA region, in Qatari riyals and U.S. dollars, and in oil and gas and related industries

QNB's investment and loan portfolios are concentrated, geographically, in Qatar and the MENA region. QNB's loans and advances to customers constituted 71.1 per cent. of total assets, or QR507.1 billion (U.S.\$139.3 billion), as at 30 September 2016, and 63 per cent. of these loans and advances to customers were concentrated in Qatar. Amounts due from banks and financial institutions constituted 5 per cent. of total assets, or QR35.7 billion (U.S.\$9.8 billion), as at 30 September 2016. QNB's investment securities and investments in associates constituted 14 per cent. of total assets, or QR99.7 billion (U.S.\$27.3 billion), as at 30 September 2016. QNB's customer deposits constituted 78.5 per cent. of total liabilities, or QR500.5 billion (U.S.\$137.5 billion), as at 30 September 2016, and 49.5 per cent. of total liabilities, or QR500.5 billion (U.S.\$137.5 billion), as at 30 September 2016, and 49.5 per cent. of these deposits were concentrated in Qatar. QNB's top 20 loans constituted 38.9 per cent. of its total loan portfolio as at 30 September 2016. Any deterioration in general economic conditions in Qatar or the MENA region or the failure of QNB to manage effectively its risk concentrations could have a material adverse effect on QNB's business, financial condition, results of operations or prospects and thereby affect the Issuer's ability to perform its obligations under the Notes and QNB's ability to perform its obligations under the Deed of Guarantee.

QNB's investment and loan portfolios are primarily concentrated, in terms of currencies, in Qatar riyals and US dollars. The total value of QNB's Qatar riyal-denominated assets was QR268.3 billion (U.S.\$73.7 billion) as at 30 September 2016, or 37.6 per cent. of total assets. The total value of QNB's US dollar-denominated assets was QR194 billion (U.S.\$53.3 billion) as at 30 September 2016, or 27.2 per cent. of total assets. Any volatility in the values of these currencies could have a material adverse effect on QNB's business, financial condition, results of operations or prospects and thereby affect the Issuer's ability to perform its obligations under the Notes and QNB's ability to perform its obligations under the Deed of Guarantee.

Furthermore, QNB's loan portfolio, as well as the economy of Qatar, is driven by oil and gas and related industries. Many of QNB's corporate customers engage in the production and/or export of oil and gas, or provide related businesses and services (such as construction services) to the oil and gas industry. See "—*Slower economic growth in the countries where the QNB Group operates could adversely impact QNB*". A prolonged and material downturn in hydrocarbon demand and/or related prices will likely slow economic growth and may adversely affect the business of many of QNB's customers and may result in reduced profits, liquidity and cash flow, a fall in loan growth and asset values, and an increase in loan defaults, in each case, of QNB.

QNB could be adversely affected by the soundness or the perceived soundness of other financial institutions and counterparties, which could result in significant systemic liquidity problems, losses or defaults

QNB, like other financial institutions, is subject to the risk of deterioration of the commercial and financial soundness, or perceived soundness, of other financial institutions. Within the financial services industry, the default of any one institution could lead to default by other institutions. Concerns about, or a default by, one

institution could lead to significant liquidity problems, losses or defaults by other institutions, because the commercial and financial soundness of many financial institutions may be closely related as a result of their credit, trading, clearing or other relationships. Even the perceived lack of creditworthiness of, or questions about, a counterparty may lead to market-wide liquidity problems and losses or defaults by QNB or other institutions. This risk is sometimes referred to as "systemic risk" and may adversely affect financial intermediaries, such as clearing agencies, clearing houses, banks, securities firms and exchanges with whom QNB interacts on a daily basis. Systemic risk could have a material adverse effect on QNB's ability to raise new funding and on its business, financial condition, results of operations or prospects and thereby affect the Issuer's ability to perform its obligations under the Notes and QNB's ability to perform its obligations under the Deed of Guarantee.

QNB may not be able to recruit and retain qualified and experienced personnel, which could have an adverse effect on its business and its ability to implement its growth strategy

QNB's success and ability to maintain current business levels and sustain growth will depend, in part, on QNB's ability to continue to recruit and retain qualified and experienced banking and management personnel. QNB could face challenges in recruiting qualified personnel to manage its businesses. In addition, if QNB continues to grow, it will need to continue to increase its number of employees. Furthermore, QNB is guided in its human resources decisions by the Qatari government's Qatarisation initiative, and QNB believes that it has effective recruitment, training and incentive programmes in place, and QNB's Qatarisation level is well above 52.0 per cent. In Qatar, QNB's failure to recruit, train and retain necessary personnel, or the shortage of qualified Qatari or other nationals prepared to relocate to Qatar, could have a material adverse effect on QNB's business, financial condition, results of operations or prospects and thereby affect the Issuer's ability to perform its obligations under the Notes and QNB's ability to perform its obligations under the Deed of Guarantee.

The loss of key personnel may adversely affect QNB's ability to implement its strategies

QNB's future success and growth depends to a substantial degree on its ability to retain and motivate QNB's senior management and other key personnel. QNB depends especially on the efforts, skill, reputation and experience of its key senior management personnel, as well as synergies among their diverse fields of expertise and knowledge. Furthermore, the loss of key personnel could delay or prevent QNB from implementing its strategies. Moreover, QNB is not insured against losses that may be incurred in the event of the loss or dismissal of its key personnel.

QNB is a highly regulated entity, and changes to applicable laws or regulations, the interpretation or enforcement of such laws or regulations or the failure to comply with such laws or regulations could have a material adverse effect on QNB

QNB is subject to a number of prudential and regulatory controls designed to maintain the safety and soundness of banks, ensure their compliance with economic and other objectives and limit their exposure to risk. These controls include Qatari laws and regulations (particularly those of the QCB, the QFMA and the QSE), as well as the laws and regulations of the other countries in which the QNB Group operates. Relevant regulatory authorities may impose penalties and fines for any non-compliance with such controls. In addition to various legal restrictions and regulations in the various countries in which the QNB Group operates, in Qatar, QNB is subject to the following legal restrictions and QCB regulations, among others:

- total real estate financing may not exceed 150.0 per cent. of QNB's capital and reserves;
- credit limits for a single customer and certain related persons/entities should not exceed 20.0 per cent. of QNB's capital and reserves;
- credit limits for a major shareholder and certain related persons/entities should not exceed 10.0 per cent. of QNB's capital and reserves;
- total investment and credit facilities provided to a single customer and certain related persons/entities should not exceed 25.0 per cent. of QNB's capital and reserves;

- in all cases, the maximum limit of the credit facilities granted by QNB to a single customer and its borrower group must not exceed QR8 billion;
- total credit facilities granted to all customers and their borrower groups, at 10 per cent. or more of QNB's capital and reserves, must not exceed 600 per cent. of QNB's capital and reserves;
- the maximum limit of investments and credit facilities that can be granted to subsidiary or affiliate must not exceed 25 per cent. of QNB's capital and reserves, and total funds invested in all subsidiaries should not exceed 40 per cent. of QNB's capital and reserves;
- certain concentration limits on total credit and other risk exposures to retail customers, banks, and investments;
- QNB should not exceed the following ceilings of risk concentration for each country:

Percentage to Capital and Reserves (Tier 1):

- First Category countries: 150 per cent.
- Second Category countries: 75 per cent.
- Third Category countries: 50 per cent.

_

- Fourth Category countries: 20 per cent.
- QNB must maintain a minimum individual and consolidated capital adequacy ratio, at all times, pursuant to QCB Basel III requirements, per the following minimum limits, commencing from 31 March 2014:

Capital Tier	Minimum Limit without Buffer	Minimum Conservation Buffer Limit	Total Minimum Ratio Limit
		(per cent.)	
Common Equity Total Tier 1 Capital (Common Equity	6.0	2.5	8.5
plus additional, if any) Capital Adequacy Ratio	8.0	2.5	10.5
(Tier 1 plus Tier 2, if any)	10.0	2.5	12.5

- QNB is required to calculate its liquidity coverage ratio at the following three levels:
 - in respect of QNB in Qatar pursuant to its monthly balance sheet;
 - in respect of QNB and its branches outside Qatar pursuant to its aggregate monthly balance sheet; and
 - in respect of QNB and its branches and subsidiaries inside and outside Qatar pursuant to its consolidated monthly balance sheet.
- QNB is required to maintain its liquidity coverage ratio for each of the above levels at percentages not less than as shown in the following timetable:

2016	2017	2018
	(per cent.)	
80.0	90.0	100.0

- the QCB's confirmation of no objection is required for any commercial bills, certificates of deposit, bonds or other financing bills issued by QNB to finance its banking activities;
- total loans and advances should not exceed 90.0 per cent. of QNB's deposits and borrowed funds;
- fixed assets may not exceed 20.0 per cent. of QNB's capital and reserves without the prior approval of QCB;
- QNB must maintain employment of 20.0 per cent. Qatar nationals within QNB, in accordance with the Qatari Council of Ministers Resolution No. (11) of 1997;

- a mandatory cash reserve of 4.75 per cent. of QNB's total deposits must be maintained;
- the QCB must approve investments by QNB in its associates if the investment is greater than 20.0 per cent. of the share capital of that investee company; and
- the Ministry of Finance must approve any grant or renewal of any credit facility by QNB to any governmental entity or companies/corporations in which the government owns, either directly or indirectly, more than 50 per cent. of the share capital, including for the issuance of debt instruments.

These and other regulations may limit QNB's ability to increase its loan portfolio or raise capital. Changes in these regulations may also increase QNB's cost of doing business. Increased regulations or changes in laws and regulations and the manner in which they are interpreted or enforced may have a material adverse effect on QNB's business, financial condition, results of operations or prospects and thereby affect the Issuer's ability to perform its obligations under the Notes and QNB's ability to perform its obligations under the Deed of Guarantee.

In response to the 2008-2009 global financial crisis, regulation of financial institutions has increased, as evidenced by recent actions around the world. Increased regulations or changes in laws and regulations (such as Basel III) and the manner in which they are interpreted or enforced (such as the Qatari Council of Ministers Resolution No. (11) of 1997) may have a material adverse effect on QNB's business, financial condition, results of operations or prospects and thereby affect the Issuer's ability to perform its obligations under the Notes and QNB's ability to perform its obligations under the Deed of Guarantee.

In January 2014, the QCB issued a circular to all commercial banks in Qatar (No. AR/2/2014) with instructions regarding the implementation of QCB Basel III requirements. The QCB's minimum recommended capital adequacy ratio under Basel III is currently 12.5 per cent. (including a capital conservation buffer of 2.5 per cent.). Furthermore, banks identified as DSIBs are subject to an additional buffer, as determined by QCB for each identified DSIB. The DSIB buffer applicable to QNB is 2.5 per cent., which is being implemented in a phased manner commencing from 1 January 2016, with full implementation by 1 January 2019. QNB's minimum capital adequacy requirement (including capital conservation buffer and applicable DSIB buffer) is currently 13.1 per cent. Commercial banks in Qatar are also required to maintain a minimum liquidity coverage ratio of 80 per cent. for 2016, to be increased to 90 per cent. in 2017 and 100 per cent. in 2018. This is a stricter timeline implemented by the QCB as QCB Basel III requirements for maintaining minimum liquidity coverage ratio commenced on 31 January 2014, with implementation to be completed by 1 January 2019. QCB has undertaken extensive groundwork in order to implement QCB Basel III requirements, including the initiation of a test phase.

In addition, the Government has issued a Banking Law (13 of 2012) which is aimed at advancing the framework for financial regulation in Qatar and expanding the ambit of regulation to cover areas requiring new and enhanced financial regulation. It also lays the foundation for increased cooperation between the regulatory bodies in Qatar. The Banking Law, among other matters, mandates the QCB to act as the competent supreme authority in framing the policies for the regulation and supervision of all financial services and markets in Qatar, including the insurance sector which was previously regulated by the Ministry of Economy and Commerce (formerly known as the Ministry of Business and Trade). The Banking Law may also change the way that current regulations are implemented or enforced. The QCB may not consult with industry participants prior to the introduction of new regulations, and it is not always possible for QNB to anticipate when a new regulation will be introduced. This creates a risk that the profitability of QNB may be adversely affected as a result of QNB being unable to adequately prepare for regulatory changes introduced by the QCB. Furthermore, non-compliance by QNB with regulatory guidelines implemented from time to time by the QCB could expose QNB to potential liabilities and fines.

The QNB Group is also required to comply with applicable risk mitigation, anti-money laundering and antiterrorism laws and other regulations in Qatar and other jurisdictions where it has operations, including those related to countries subject to sanctions by the United States Office of Foreign Assets Control ("OFAC"), similar regulations of the European Union (the "EU") and other jurisdictions, and the United States Foreign Corrupt Practices Act (the "USFCPA"), the United Kingdom Anti-Bribery Act (the "UK Anti-Bribery Act") and other similar regulations of other jurisdictions such as the United States Foreign Account Tax Compliance Act ("FATCA") and Regulation (EU) No. 648/2012 on OTC derivatives, central counterparties and trade repositories ("EMIR"). To the extent that the QNB Group fails, or is perceived to fail, to fully comply with applicable laws and regulations, the regulatory agencies having authority over the QNB Group have the power and authority to impose fines and other penalties on the QNB Group. In addition, QNB's business and reputation could suffer if customers use QNB for money laundering or illegal or improper purposes.

A recurrence of rising inflation, or deflation, may adversely affect QNB's profitability

In 2009, Qatar experienced an overall annual deflation rate of 4.9 per cent., which reflected a decrease in housing and food costs. Such conditions continued in 2010, with an annual deflation rate of 2.4 per cent. in that year. Since then, the overall annual inflation rate was 1.8 per cent. in 2012, 3.2 per cent. in 2013, 3.1 per cent. in 2014 and 1.6 per cent. in 2015. The latest available data shows that inflation has increased to 2.8 per cent. as of August 2016 (as compared to August 2015), reflecting higher costs of recreation and culture, education and housing and utilities.

The increase in inflation prior to 2009 was primarily accounted for by the rapid and sustained increase in real estate prices, as well as an increase in international food and raw materials prices. In order to address the domestic housing shortage and control housing prices, the Government supported several domestic and residential construction projects near completion. As a result, housing costs fell by 12.0 per cent. in 2009, 12.8 per cent. in 2011, and 3.3 per cent. in 2012, but thereafter rose by 5.8 per cent. in 2013, 7.8 per cent. in 2014 and 2.9 per cent. in 2015. Housing cost inflation has slowed this year and stood at 3.8 per cent. in August 2016 (as compared to August 2015). See "Banking Industry and Regulation—Inflation".

High inflation could slow the rate of economic growth and consumer spending in Qatar. A continuing deflationary environment in Qatar could also adversely affect QNB's profitability by adversely affecting property values, which could have an adverse effect on QNB's real estate loan portfolio. High rates of inflation or deflation thus could have a material adverse effect on QNB's business, financial condition, results of operations or prospects and thereby affect the Issuer's ability to perform its obligations under the Notes and QNB's ability to perform its obligations under the Deed of Guarantee.. Although the Government and the QCB have announced their intention to continue to take measures to ensure that inflation is stabilised, there can be no assurance that the Government and the QCB will be able to achieve or maintain price stability, in the real estate market or otherwise, and thus control inflation.

QNB is at risk of fraud from both internal and external parties

QNB is exposed to many types of operational risk, including fraud and other criminal activities (both internal and external). Fraudulent activities can have a material adverse effect on QNB's business, reputation and financial condition, and thereby affect the Issuer's ability to perform its obligations under the Notes and QNB's ability to perform its obligations under the Deed of Guarantee.

QNB's financial condition and results of operations could be affected by market risks

QNB's financial condition and results of operations could be affected by market risks that are outside QNB's control, including, without limitation, volatility in interest rates, prices of securities and currency exchange rates. Fluctuations in interest rates could adversely affect QNB's financial condition and results of operations in a number of different ways. An increase in interest rates generally may decrease the value of ONB's fixedrate loans and raise ONB's funding costs. Such an increase could also generally decrease the value of fixedrate debt securities in QNB's securities portfolio. Volatility in interest rates may also result in a re-pricing gap between QNB's interest-rate sensitive assets and liabilities. As a result, QNB may incur additional costs. See "Risk Management and Compliance-Interest Rate Risk". Interest rates are sensitive to many factors beyond QNB's control, including the policies of central banks, such as the QCB and the U.S. Federal Reserve Bank, political factors and domestic and international economic conditions. Furthermore, there is market risk relating to the possible de-pegging of various GCC currencies from the dollar, although the effect of such event would depend on the level of open positions and exposure to the U.S. dollar of the QNB Group. QNB's operations could be adversely affected if Qatar (or any country where the QNB Group operates and which also pegs its currency to the U.S. dollar) should de-peg their currencies. Ultimately, there can be no assurance that QNB will be able to protect itself from any adverse effects of a currency revaluation or future interest rate fluctuations or the de-pegging from the U.S. dollar, which could have a material adverse effect on QNB's business, financial condition, results of operations or prospects and thereby affect the Issuer's ability to perform its obligations under the Notes and QNB's ability to perform its obligations under the Deed of Guarantee.

QNB's financial condition and results of operations may also be affected by changes in the market value of QNB's securities portfolio. QNB's income from securities operations depends on numerous factors beyond its control, such as overall market trading activity, interest rate levels, fluctuations in currency exchange rates and general market volatility. Although QNB has risk management processes that review and monitor the market risk aspects of investment proposals and investment portfolios, including overall structure and investment limits, market price fluctuations may still adversely affect the value of QNB's securities portfolio. See "*Risk Management and Compliance—Market Risk*".

QNB also engages in foreign currency transactions and maintains open currency positions in relation to the Qatari riyal and U.S. dollar, which give rise to currency risks. Although QNB's foreign currency related risks are controlled by QNB's market risk and structural risk management policies, future changes in currency exchange rates (including de-pegging of currencies to the U.S. dollar) may adversely affect QNB's business, financial condition, results of operations or prospects and thereby affect the Issuer's ability to perform its obligations under the Notes and QNB's ability to perform its obligations under the Deed of Guarantee.

Increasing competition may adversely affect QNB's results of operations

The QNB Group faces high levels of competition for all of its products and services, particularly with respect to retail banking. QNB competes with other domestic banks in Qatar and such competition may increase. In addition, QNB believes that the Qatari banking sector faces increased pressure for consolidation and that its current competition in Qatar may consider acquiring or merging with each other in order to compete with QNB. In addition to domestic banks, international banks are increasing their presence in Qatar, either directly or through strategic investments, and compete with QNB for its wholesale corporate and government clients. As at 30 September 2016, there were a total of 18 banks registered with the QCB in Qatar. In addition to the existing retail banks in Qatar, more international banks are expected to commence business through the QFC, which would allow them to compete for large corporate and government business. See "Banking Industry and Regulation in Qatar". The competitive nature of the Qatari banking market and QNB's potential failure to continue to compete successfully may adversely affect QNB's business, financial condition, results of operations or prospects and thereby affect the Issuer's ability to perform its obligations under the Deed of Guarantee. Increased competition in the countries where the QNB Group currently operates could similarly adversely affect the QNB Group's businesses in those countries.

QNB's compliance systems might not be fully effective

QNB's ability to comply with all applicable legal restrictions and QCB regulations is largely dependent on its maintenance of compliance, audit and reporting systems and procedures, and its ability to attract and retain personnel qualified to manage and monitor such systems and procedures. QNB cannot ensure that these systems and procedures are fully effective. The QNB Group is subject to extensive oversight by regulatory authorities, including regular examination activity. In addition, QNB performs regular internal audits and employs an external auditor to monitor and test its compliance systems. In the case of actual or alleged non-compliance with applicable laws and regulations, QNB could be subject to investigations and judicial or administrative proceedings that may result in substantial penalties or civil lawsuits for damages. Any of these could have a material adverse effect on QNB's business, financial condition, results of operations or prospects. Notwithstanding the foregoing, QNB believes that its risk management and internal control policies and procedures are sufficient to ensure compliance with the requirements of the QCB and the Disclosure and Transparency Rules made by the Financial Conduct Authority in the UK pursuant to section 73A(3) of the FSMA applicable to the Issuer and QNB. Notwithstanding anything discussed in this risk factor, this risk factor should not be taken as implying that any of the Issuer, the Guarantor or the QNB Group will be unable to comply with the obligations of a company with securities admitted to the Official List.

QNB's risk management policies and procedures may leave it exposed to unidentified or unanticipated risks

In the course of its business activities, the QNB Group is exposed to a variety of risks, the most significant of which are credit risk, market risk, liquidity risk and operational risk. See "*Risk Management and Compliance*". Investors should note that any failure to adequately control these risks could result in adverse effects on QNB's business, financial condition, results of operations or prospects, as well as its reputation, and thereby affect the Issuer's ability to perform its obligations under the Notes and QNB's ability to perform its obligations under the Deed of Guarantee.

Qatar, with its 50.0 per cent. ownership interest, exerts significant control over QNB, and its interests may, in certain circumstances, conflict with those of Noteholders and/or of QNB itself

The Government, through the Qatar Investment Authority (the "QIA"), is QNB's most significant shareholder, owning 50.0 per cent. of QNB's outstanding voting shares. As a result of QNB's Articles of Association and Qatar's ownership of 50.0 per cent. of QNB's outstanding voting shares, the Government has the power to appoint five of the ten members of QNB's Board of Directors. A proposal at an extraordinary general assembly of shareholders of QNB requires a vote of two-thirds of the shareholders present at the meeting to be passed, while a simple majority vote is required to pass a proposal at an annual general assembly. As a result, the Government may be able to block certain actions or resolutions proposed at QNB's annual or extraordinary assembly of shareholders. Consequently, investors should note that the interests of the Government may, in certain circumstances, be different from those of the QNB Group—Ownership and Operational Structure of the QNB Group".

QNB has significant credit-related contingent items and commitments that may lead to potential losses

As part of its normal banking business, QNB issues loan commitments, guarantees, letters of credit and other financial facilities, all of which are accounted for off QNB's balance sheet until such time as they are actually funded or cancelled. Although these commitments are contingent and therefore off-balance sheet, they nonetheless subject QNB to related credit and liquidity risks. Credit-related commitments are subject to the same credit approval terms and compliance procedures as loans and advances, and commitments to extend credit are contingent on customers maintaining required credit standards. Although QNB anticipates that only a portion of QNB's obligations in respect of these commitments will be triggered, QNB may become obligated to make payments in respect of a greater portion of such commitments, which could have a material adverse effect on QNB's funding needs and credit risks. As at 30 September 2016, QNB had QR207 billion (U.S.\$56.9 billion) in such contingent liabilities and other commitments.

A downgrade in QNB's credit ratings could limit its ability to negotiate new loan facilities, access the debt capital markets and may increase its borrowing costs and/or adversely affect its relationship with creditors

QNB's credit ratings, which are intended to measure its ability to meet its debt obligations as they mature, are an important factor in determining QNB's cost of borrowing funds. The interest rates on QNB's borrowings are partly dependent on its credit ratings. As at the date of this Prospectus, QNB's long-term credit rating was assessed by Fitch Ratings at AA-, Moody's Investors Service at Aa3, Standard & Poor's Ratings Services at A+ and Capital Intelligence at AA-. In May 2016, Moody's Investors Service assigned a "negative" outlook to its long-term credit rating for QNB. A downgrade of QNB's credit ratings, or QNB being placed on a negative ratings watch, may increase its cost of borrowing and materially adversely affect its business, financial condition, results of operations or prospects and thereby affect the Issuer's ability to perform its obligations under the Notes and QNB's ability to perform its obligations under the Deed of Guarantee.

A downgrade of QNB's credit ratings or the sovereign credit ratings of Qatar (or announcement of a negative ratings watch) may also limit QNB's or its associates' ability to raise capital. Moreover, actual or anticipated changes in QNB's credit ratings or the credit ratings of the Notes generally may affect the market value of the Notes. In addition, ratings assigned to the Notes may not reflect the potential impact of all risks related to the transaction, the market or any additional factors discussed in this Prospectus, and other factors may affect the value of the Notes. A securities rating is not a recommendation to buy, sell or hold securities. Ratings may be subject to revision or withdrawal at any time by the assigning rating organisation, and each rating should be evaluated independently of any other rating.

Fluctuations in foreign exchange rates may adversely affect QNB's profitability

QNB maintains its accounts, and reports its results, in Qatari riyals. The Qatari riyal has been pegged at a fixed exchange rate of QR3.64 per U.S. dollar since 1981. QNB is exposed to the potential impact of any alteration to, or abolition of, this foreign exchange rate peg. Also, as a financial intermediary, QNB is exposed to foreign exchange rate risk. This risk includes the possibility that the value of a foreign currency asset or liability will change due to changes in currency exchange rates, as well as the possibility that QNB may have to close out any long or short open position in a foreign currency at a loss due to an adverse movement in exchange rates. QNB generally employs cross-currency forwards, options and swaps to match the currencies of its assets and liabilities. However, where QNB is not so hedged, QNB is exposed to

fluctuations in foreign exchange rates, and any such hedging activity may not in all cases protect QNB against such risks. QNB's exposure to foreign exchange risk is also significant as a result of a number of QNB's material subsidiaries being located in jurisdictions that do not use the Qatari riyal, international growth and the further diversification of QNB's business activities and geographical coverage.

Adverse movements in foreign exchange rates may also adversely impact the revenues and financial condition of QNB's depositors and borrowers which, in turn, may impact QNB's deposit base and the quality of its exposures to certain borrowers. Any volatility in foreign exchange rates, including the re-fixing of the Qatari riyal-US dollar exchange rate, could have a material adverse effect on QNB's business, financial condition, results of operations or prospects and thereby affect the Issuer's ability to perform its obligations under the Notes and QNB's ability to perform its obligations under the Deed of Guarantee.

QNB is subject to risks relating to its information technology systems

QNB depends on its information technology ("IT") systems to process a large number of transactions on an accurate and timely basis, and to store and process substantially all of QNB's business and operating data. The proper functioning of QNB's financial control, risk management, credit analysis and reporting, accounting, customer service and other IT systems, as well as the communication networks between its branches and main data processing centres, are critical to QNB's business and ability to compete effectively. QNB's business activities would be materially disrupted if there is a partial or complete failure of any of these IT systems or communications networks. Such failures can be caused by a variety of external factors, including natural disasters, extended utility failures and cyber-attacks. The proper functioning of QNB's IT systems also depends on accurate and reliable data and other system input, which are subject to human errors. Any failure or delay in recording or processing QNB's transaction data could subject it to claims for losses and regulatory fines and penalties. QNB has implemented and tested detailed business continuity plans and processes as well as disaster recovery procedures, but there can be no assurance that these safeguards will be fully effective, and any failure may have a material adverse effect on QNB's business, financial condition, results of operations or prospects and thereby affect the Issuer's ability to perform its obligations under the Notes and QNB's ability to perform its obligations under the Deed of Guarantee.

QNB may not receive future support from the Government, or it may not receive future support that is commensurate with the support that it has received in the past

In light of the 2008-2009 global financial crisis and its impact on the Qatari banking sector, the Government initiated several plans to support domestic banks, and these banks (including QNB) have benefited from this support. See "Business Description of the QNB Group—Competitive Strengths—Strong Qatari Government Support". Although the Government did support the domestic banking industry (including QNB) during the 2008-2009 global financial crisis, there can be no assurance that the Government will provide any additional support to the domestic banking industry (including QNB) if another major economic disruption occurs in the future.

From time to time, QNB may be a defendant in various legal proceedings and may, from time to time, be subject to inspections by tax and other authorities

QNB may, from time to time, be a defendant in legal proceedings incidental to its business activities. QNB has established a reserve for litigation and other contingent liabilities, which amounted to QR39.7 million (U.S.\$10.9 million) as at 30 September 2016. QNB may also, from time to time, be subject to inspections by tax and other authorities. However, QNB is not able to predict the ultimate outcome of any of the claims currently pending against it or future claims or investigations that may be brought against it, which may be in excess of its existing reserves. Adverse outcomes in existing or future proceedings, claims or investigations could have an adverse effect on QNB's business, financial condition, results of operations or prospects and thereby affect the Issuer's ability to perform its obligations under the Notes and QNB's ability to perform its obligations under the Deed of Guarantee.

The proposed unified GCC currency, if adopted, may affect QNB's operations in Qatar and, in turn, the operations and prospects of the QNB Group

In 2001, the GCC proposed to establish a common currency by 2010 with a view to deepening economic integration. In May 2009, the GCC announced that Riyadh had been selected as the home of the new GCC monetary council, a precursor to a GCC central bank for the proposed single GCC currency to be adopted

across the GCC. This announcement has reinforced the possibility that Bahrain, Kuwait, Saudi Arabia and Qatar may each abandon their respective national currencies at some point in the future. If a unified GCC currency is adopted, the necessary convergence of laws, policies, procedures and currency systems may bring significant changes to the economic and political infrastructure in each of the GCC countries that adopts such a unified currency. In October 2009, Kuwait's Ministry of Finance called for a delay of the GCC monetary union.

In March 2010, however, Qatar, Kuwait, Saudi Arabia and Bahrain unanimously elected Saudi Arabia's Monetary Agency Governor as the first chairman of the GCC Monetary Council, representing the latest step in launching a single currency and laying the foundation for a GCC central bank. There has been no announcement of an official timetable for the progression of a monetary union or whether a GCC monetary union will indeed be implemented. If the single GCC currency is adopted, the resulting changes in policies, procedures and the currency system in Qatar could have an adverse effect on QNB's business, financial condition, results of operations or prospects and thereby affect the Issuer's ability to perform its obligations under the Notes and QNB's ability to perform its obligations under the Deed of Guarantee.

Factors relating to Qatar

Investing in securities involving emerging markets generally involves a higher degree of risk

Investing in securities involving emerging markets, such as Qatar, generally involves a higher degree of risk than investments in securities of issuers from more developed countries. These higher risks include, but are not limited to, higher volatility, limited liquidity and changes in the political environment. Qatar's economy is susceptible to future adverse effects similar to those suffered by other emerging market countries. In any event, there can be no assurance that the market for securities bearing emerging market risk, such as the Notes, will not be affected negatively by events elsewhere, especially in emerging markets.

Specific risks in Qatar and the EEMEA region that could have a material adverse effect on QNB's business, financial condition, results of operations or prospects include, without limitation, the following:

- political, economic or social instability;
- external acts of warfare, civil clashes or other hostilities or conflict;
- domestic unrest or violence;
- increases in inflation and the cost of living;
- changing tax regimes and tax laws, including the imposition of taxes in tax-free jurisdictions or the increase of taxes in low-tax jurisdictions;
- a slowing global and regional economic environment;
- government interventions and protectionism;
- potential adverse changes in laws and regulatory practices, including legal structures and tax laws;
- difficulties in staffing and managing operations;
- legal systems which could make it difficult for QNB to enforce its intellectual property and contractual rights;
- restrictions on the right to convert or repatriate currency or export assets;
- greater risk of uncollectible accounts and longer collection cycles;
- currency fluctuations;

- logistical and communications challenges; and
- changes in labour conditions.

Accordingly, prospective investors should exercise particular care in evaluating the risks involved and must determine for themselves whether, in light of those risks, an investment in the Notes is appropriate.

Any further economic downturn may have an impact on the financial condition of Qatar, including the financial sector

Following the 2008-2009 global financial crisis, financial markets in the United States, Europe and Asia experienced a period of unprecedented turmoil and upheaval characterised by extreme volatility and declines in security prices, severely diminished liquidity and credit availability, inability to access capital markets, financial instability of various financial institutions and an unprecedented level of intervention from the United States and other governments. These circumstances were further exacerbated by the deteriorating economic situation in certain European countries during such period, such as Greece, Portugal and Spain, among others, political instability, turmoil and conflict in the EEMEA region and natural disasters or other catastrophic events. More recently, capital flight from emerging markets has led to tighter financial conditions in a number of countries, including some countries in the EEMEA region.

These deteriorating economic conditions resulted in the State's determination to provide financial support to Qatar's banking sector by making equity and other investments in domestic commercial banks. Although macroeconomic indicators have improved since the 2008-2009 global financial crisis, and the State's policies have generally resulted in improved economic performance in Qatar, there can be no assurance that such level of performance will be sustained. In addition, should there be a further deterioration in economic conditions in the EEMEA region, including Qatar, the State may find it necessary to assume responsibility for the financial liabilities of both State-owned and non-State-owned enterprises in Qatar. Any such intervention by the State could materially adversely affect the economy and financial condition of the State, and expose the State to additional liabilities. Furthermore, if the current lower oil price environment is sustained for an extended period, the capacity of the State to support enterprises in Qatar could be eroded somewhat. Additionally, this could adversely impact the capacity of the State to implement its infrastructure investment programme, which could lead to lower than expected medium-term growth.

Qatar is located in a region that is subject to ongoing political and security concerns

Although Qatar enjoys domestic political stability and generally healthy international relations, as a country located in the EEMEA region, there is a risk that regional geopolitical instability could impact the country. The EEMEA region is currently experiencing an unprecedented level of political instability, and in recent years there has been significant political and social unrest in a number of countries in the EEMEA region, ranging from public demonstrations, sometimes violent, in countries such as Algeria, Bahrain, Egypt, Lebanon, Tunisia and Turkey, to armed conflict and even civil war in countries such as Iraq, Libya, Syria, Palestine and Yemen.

Other potential sources of instability in the region include a worsening of the situation in Iraq and Syria, where a militant group holds significant territorial control, the ongoing civil war in Yemen and an escalation in the Israeli-Palestinian conflict. A further deterioration, and possible conflict, between the United States and certain governments in the EEMEA region, such as Syria, has the potential to adversely affect regional security, as well as global oil and gas prices. Such a deterioration in relations, should it materialise, could adversely impact Qatar and broader regional security, potentially including the outbreak of a regional conflict.

These recent and continued developments, along with historic regional wars and terrorist acts, acts of maritime piracy and other forms of instability in the EEMEA region, could have an adverse effect on Qatar's economy and its ability to engage in international trade which, in turn, could have an adverse effect on QNB's business, financial condition, results of operations or prospects and thereby affect the Issuer's ability to perform its obligations under the Notes and QNB's ability to perform its obligations under the Deed of Guarantee. See "International Banking Overview".

The statistical data contained in this Prospectus should be treated with caution by prospective investors

Statistics contained in this Prospectus, including in relation to nominal GDP, balance of payments, revenues and expenditures, and indebtedness of the Government, have been obtained from, among other sources, the Ministry of Finance, the QCB and the MDPS. Such statistics, and the component data on which they are based, may be unreliable and may not have been compiled in the same manner as data provided by similar sources in Western Europe and other regions. Similar statistics may be obtainable from other sources, although the underlying assumptions, methodology and, consequently, the resulting data may vary from source to source.

There may also be material variances between preliminary or estimated statistics set forth in this Prospectus and actual results, and between statistics set forth in this Prospectus and corresponding data previously published by or on behalf of the State. Consequently, the statistical data contained in this Prospectus should be treated with caution by prospective investors.

There is no certainty as to how Qatari courts will construe or enforce the provisions of Qatar's insolvency law in the event of a bankruptcy affecting QNB

The provisions of Qatar's bankruptcy and insolvency law (part of new Commercial Code No. 27 of 2006) (the "**Bankruptcy Law**") came into effect on 13 May 2007. The Bankruptcy Law provisions are similar to those included in the Egyptian and most other GCC laws and relate largely to the declaration of bankruptcy, its effects and its administration, and include conciliation to prevent bankruptcy. However, because the Bankruptcy Law is relatively new and untested by Qatari courts, there is no certainty as to how Qatari courts would construe or enforce the Bankruptcy Law in the event of a bankruptcy affecting QNB. There can also be no assurance that a Qatari court would compel a bankruptcy administrator to perform any of the Issuer's or QNB's obligations under the Notes or the Deed of Guarantee, as applicable, during an administration period. The Bankruptcy Law also enables Qatari courts to defer adjudication of a company's bankruptcy if the court decides that it is possible to improve that company's financial position during a period (such period to be specified by the court) or if judged to be in the interest of the national economy. Similarly, given the lack of precedent, there is no certainty as to if and how the QCB might exercise its powers of temporary management and control under the Banking Law (including putting a financial institution into liquidation) in relation to financial institutions experiencing financial difficulties.

The future attitude of Qatari courts and the related interpretation or application of Qatari law regarding the payment of interest cannot be predicted

Although under the laws of Qatar, contractual provisions for the charging and payment of interest are not prohibited and have been routinely enforced by Qatari courts, a court applying Qatari law may not enforce such a provision either to pay interest on or, to the extent that, on a given date, accrued but unpaid interest exceeded outstanding principal, such amounts. Thus the future attitude of Qatari courts and the related interpretation or application of Qatari law regarding the payment of interest cannot be predicted.

There is no principle of binding precedent in the Qatari courts

There is no doctrine of binding precedent in the Qatari courts, and reports of the decisions of the Qatari courts are not always published. As a result, any experience with and knowledge of prior rulings of the Qatari courts may not be a reliable basis on which to predict decisions that Qatari courts may render in the future. Thus the outcome of any legal dispute remains uncertain.

Factors which are material for the purpose of assessing the market risks associated with Notes issued under the Programme

Risks related to the structure of a particular issue of Notes

A wide range of Notes may be issued under the Programme. A number of these Notes may have features which contain particular risks for potential investors. Set out below is a description of certain such features:

The Notes may be redeemed prior to maturity

Unless in the case of any particular Tranche of Notes the relevant Final Terms specifies otherwise, in the event that the Issuer (or the Guarantor, if the Senior Guarantee in the case of Senior Notes, or the Subordinated Guarantee in the case of Subordinated Notes, has been called) would be obliged to increase the amounts payable in respect of any Notes due to any change of law in the Cayman Islands (in the case of payment by the Issuer) or Qatar (in the case of payment by the Guarantor), effective on or after the date on which agreement is reached to issue the first tranche of the Notes, which results in withholding or deduction for or on account of, any present or future taxes, duties, assessments or governmental charges of whatever nature imposed, levied, collected, withheld or assessed by or on behalf of Qatar or the Cayman Islands or any political subdivision thereof or any authority therein or thereof having power to tax, the Issuer may redeem all outstanding Notes in accordance with the Conditions. See Condition 6(c) for further details.

In addition, if in the case of any particular Tranche of Notes the relevant Final Terms specifies that the Notes are redeemable at the Issuer's option in certain other circumstances, the Issuer may choose to redeem the Notes at times when prevailing interest rates may be relatively low. In such circumstances, an investor may not be able to reinvest the redemption proceeds in a comparable security at an effective interest rate as high as that of the relevant Notes.

Notes subject to optional redemption by the Issuer

An optional redemption feature is likely to limit the market value of Notes. During any period when the Issuer may elect to redeem Notes, the market value of those Notes generally will not rise substantially above the price at which they can be redeemed. This also may be true prior to any redemption period.

The Issuer may be expected to redeem Notes when its cost of borrowing is lower than the interest rate on the Notes. At those times, an investor generally would not be able to reinvest the redemption proceeds at an effective interest rate as high as the interest rate on the Notes being redeemed and may only be able to do so at a significantly lower rate. Potential investors should consider reinvestment risk in light of other investments available at that time.

Because the Global Notes are held by or on behalf of Euroclear and Clearstream, Luxembourg, investors will have to rely on their procedures for transfer, payment and communication with the Issuer and/or the Guarantor

Notes issued under the Programme may be represented by one or more Global Notes. Such Global Notes will be deposited with a common depositary for Euroclear and Clearstream, Luxembourg. Except in the circumstances described in the relevant Global Note, investors will not be entitled to receive definitive Notes. Euroclear and Clearstream, Luxembourg will maintain records of the beneficial interests in the Global Notes. While the Notes are represented by one or more Global Notes, investors will be able to trade their beneficial interests only through Euroclear and Clearstream, Luxembourg.

While the Notes are represented by one or more Global Notes, the Issuer and the Guarantor will discharge their payment obligations under the Notes by making payments to the, where applicable, common depositary for Euroclear and Clearstream, Luxembourg for distribution to their account holders. A holder of a beneficial interest in a Global Note must rely on the procedures of Euroclear and Clearstream, Luxembourg to receive payments under the relevant Notes. The Issuers and the Guarantor have no responsibility or liability for the records relating to, or payments made in respect of, beneficial interests in the Global Notes.

Holders of beneficial interests in the Global Notes will not have a direct right to vote in respect of the relevant Notes. Instead, such holders will be permitted to act only to the extent that they are enabled by Euroclear and Clearstream, Luxembourg to appoint appropriate proxies. Similarly, holders of beneficial interests in the Global Notes will not have a direct right under the Global Notes to take enforcement action against the Issuer or the Guarantor in the event of a default under the relevant Notes, but will have to rely upon their rights under the Deed of Covenant.

The Issuer's and the Guarantor's obligations under Subordinated Notes are subordinated

The Issuer's and the Guarantor's obligations under Subordinated Notes will be unsecured and subordinated and will rank junior in priority to the claims of Senior Creditors (as defined in "Terms and Conditions of the

Notes" herein). Although Subordinated Notes may pay a higher rate of interest than comparable Notes which are not subordinated, there is a real risk that an investor in Subordinated Notes will lose all or some of his investment should the Issuer or the Guarantor become insolvent. In such an event, the Issuer or the Guarantor, as applicable, will be required to pay holders of senior debt and meet its obligations to all its other creditors (including unsecured creditors but excluding any obligations in respect of subordinated debt) in full before it can make any payments on the Subordinated Notes. If this occurs, the Issuer and the Guarantor may not have enough assets remaining after these payments to pay amounts due under the Subordinated Notes.

Risks Related to Notes Generally

Set out below is a brief description of certain risks relating to the Notes generally:

Modification, waivers and substitution

The Terms and Conditions of the Notes contain provisions for calling meetings of Noteholders to consider matters affecting their interests generally and to obtain Written Resolutions on matters relating to the Notes from Noteholders without calling a meeting. A Written Resolution signed by or on behalf of the holders of not less than 75 per cent. in principal amount of the Notes of the relevant Series who for the time being are entitled to receive notice of a meeting in accordance with the provisions of the Agency Agreement and whose Notes are outstanding shall, for all purposes, take effect as an Extraordinary Resolution.

In certain circumstances, where the Notes are held in global form in the clearing systems, the Issuer will be entitled to rely upon:

- (i) where the terms of the proposed resolution have been notified through the relevant clearing system(s), approval of a resolution proposed by the Issuer or given by way of electronic consents communicated through the electronic communications systems of the relevant clearing systems in accordance with their operating rules and procedures by or on behalf of the holders of not less than 75 per cent. in nominal amount of the Notes of the relevant Series for the time being outstanding; and
- (ii) where electronic consent is not being sought: (a) consent or instructions given in writing directly to the Issuer by accountholders in the clearing systems with entitlements to such global note or certificate; and/or (b) where the accountholders hold such entitlement on behalf of another person, written consent from or written instruction by the person identified by that accountholder as the person for whom such entitlement is held. For the purpose of establishing the entitlement to give any such consent or instruction, the Issuer shall be entitled to rely on any certificate or other document issued by, in the case of (a) above, Euroclear, Clearstream, Luxembourg or any other relevant alternative clearing system (the "relevant clearing system") and, in the case of (b) above, the relevant clearing system for the purposes of (b) above;

A Written Resolution or an electronic consent as described above may be effected in connection with any matter affecting the interests of Noteholders, including the modification of the Conditions, that would otherwise be required to be passed at a meeting of Noteholders satisfying the special quorum in accordance with the provisions of the Agency Agreement, and shall for all purposes take effect as an Extraordinary Resolution passed at a meeting of Noteholders duly convened and held. These provisions permit defined majorities to bind all Noteholders including Noteholders who did not attend and vote at the relevant meeting and Noteholders who voted in a manner contrary to the majority.

The Terms and Conditions of the Notes also provide that the Issuer may, without the consent of Noteholders, agree to the substitution of another company as principal debtor under any Notes in place of the Issuer, in the circumstances described in Condition 11 of the Terms and Conditions of the Notes.

Change of law

The Terms and Conditions of the Notes are based on English law in effect as at the date of issue of the relevant Notes. No assurance can be given as to the impact of any possible judicial decision or change to English law or administrative practice after the date of issue of the relevant Notes.

Change of tax law

Statements in this Prospectus concerning the taxation of investors are of a general nature and are based upon current law and practice in the jurisdictions stated. Such law and practice is, in principle, subject to change, possibly with retrospective effect, and this could adversely affect investors.

In addition, any change in legislation or in practice in a relevant jurisdiction could adversely impact (i) the ability of the Issuer and/or the Guarantor to service the Notes and (ii) the market value of the Notes.

Appointment of Dealers as Calculation Agents

The Issuer may appoint a Dealer as Calculation Agent in respect of an issuance of Notes. In such a case, the Calculation Agent is likely to be a member of an international financial group that is involved, in the ordinary course of its business, in a wide range of banking activities out of which conflicting interests may arise. Whilst such a Calculation Agent will, where relevant, have information barriers and procedures in place to manage conflicts of interest, it may in its other banking activities from time to time be engaged in transactions involving an index or related derivatives which may affect amounts receivable by Noteholders during the term and on the maturity of the Notes or the market price, liquidity or value of the Notes and which could be deemed to be adverse to the interests of the Noteholders.

Enforcement of arbitration awards and foreign judgments in Qatar

Under the Conditions of the Notes and the terms of the Guarantee, the parties have agreed that any dispute arising out of or in connection with the Notes and the Guarantee may be referred to and finally resolved by arbitration in accordance with the rules of the LCIA, with a Noteholder having the option to require that the courts of England have exclusive jurisdiction to settle the dispute. In the event that proceedings are brought against the Guarantor in Qatar, the Qatari courts would, in accordance with their normal practice, enforce the contractual terms of the Guarantee and the Notes (including the contractual choice of a governing law other than Qatari law to govern the Guarantee and the Notes, provided that, this would not apply to any provision of that law which Qatari courts held to be contrary to any mandatory provision of Qatari law or to public order or morality in Qatar). Qatari courts have consistently enforced commercial interest obligations computed in accordance with the terms of the relevant agreement. It is, however, uncertain whether the Qatari courts would enforce the payment of interest on interest, or the payment of accrued interest which exceeds the amount of the principal sum. The Court of Cassation in Qatar recently refused to grant a claimant a right to receive default interest and instead awarded damages, and such damages were lower than the contractual default interest.

There is currently no treaty or convention for the reciprocal enforcement of judgments between Qatar on the one hand and England on the other. A judgment obtained from a court in England will be enforceable in Qatar subject to the provisions of Articles 379 and 380 of the Civil and Commercial Procedure Law, which provides, (i) in the case of Article 379, that judgments and orders pronounced in a foreign country may be ordered to be executed in Qatar upon the conditions determined in that country for the execution of Qatari judgments and orders; and (ii) in the case of Article 380, that an order for execution of a foreign judgment or order will not be made unless and until the following have been ascertained, that: (a) the judgment or order was delivered by a competent court of the foreign jurisdiction in question; (b) the parties to the action were properly served with notice of proceedings and properly represented; (c) the judgment or order is one that is capable of being executed by the successful party to the proceedings in conformity with the laws of the foreign jurisdiction in question; and (d) the foreign judgment or order does not conflict with a previous judgment or order of a competent Qatari court and is not contrary to public policy or morality in Qatar. The same provisions apply to arbitration awards made in a foreign country.

A Qatari court would be entitled to call for textual evidence on the laws of England concerning the conditions that would be applicable for the execution of the judgment of a Qatari court in England and the Qatari court would then be entitled to execute the judgment of the English court upon those conditions. Accordingly, although a judgment obtained from a court in England would be admissible in evidence in any proceedings brought in Qatar to enforce such judgment, it would still be necessary to initiate proceedings in Qatar.

In accordance with their normal practice, Qatari courts would uphold the choice of arbitration as a dispute resolution method. However, this would be subject to the same qualifications as are stated above with regard

to choice of law, and a Qatari court may not accept that its own jurisdiction had been excluded by any provision providing that the submission to any particular jurisdiction was exclusive.

Qatar is a party to the New York Convention on the Recognition and Enforcement of Foreign Arbitral Awards (the "**New York Convention**"), with effect from 30 March 2003. The United Kingdom is also a party to the New York Convention and therefore an arbitration award made in England should be enforceable in Qatar in accordance with the terms of the New York Convention. The interpretation awards by the Qatari courts in accordance with the New York Convention is developing, and the parameters of enforcement are starting to be tested more regularly in the Qatari courts. While the Qatari courts tend to be pro-enforcement, the jurisprudence is still evolving, and there is a risk that a foreign arbitration award rendered in connection with the Notes will be refused enforcement by the Qatari courts.

The Qatari Courts may not award judgment in a currency other than Qatari riyals

There is no certainty that a judgment in a foreign currency would be awarded by the Qatari courts in relation to a claim under the Notes or whether any judgment obtained in another jurisdiction in a foreign currency would be enforced by the Qatari courts in relation to that currency. In the event that the Qatari courts were to make an award in Qatari riyals, the courts would not necessarily calculate the award on the basis of any conversion provisions contractually agreed between the parties. The basis of the calculation of any such award would be at the discretion of the court.

Sovereign immunity

Under the Notes and the Deed of Guarantee, the Issuer and the Guarantor, as the case may be, has each waived its rights in relation to sovereign immunity in respect of such documents. However, there can be no assurance as to whether such waivers of immunity from jurisdiction, enforcement, prejudgment proceedings, injunctions and all other legal proceedings by the Issuer or the Guarantor under the Notes and/or the Guarantee (as applicable) are valid and binding under Qatari law and enforceable in Qatar.

Risks Related to the Market Generally

Set out below is a brief description of certain market risks, including liquidity risk, exchange rate risk, interest rate risk and credit risk:

The secondary market generally

Notes may have no established trading market when issued, and one may never develop. If a market does develop, it may not be liquid. Therefore, investors may not be able to sell their Notes easily or at prices that will provide them with a yield comparable to similar investments that have a developed secondary market. This is particularly the case for Notes that are especially sensitive to interest rate, currency or market risks, are designed for specific investment objectives or strategies or have been structured to meet the investment requirements of limited categories of investors. These types of Notes generally would have a more limited secondary market and more price volatility than conventional debt securities.

Although applications have been made for the Notes issued under the Programme to be admitted to listing on the Official List of the UK Listing Authority and to trading on the Regulated Market of the London Stock Exchange, there is no assurance that such applications will be accepted, that any particular Tranche of Notes will be so admitted or that an active trading market will develop. Accordingly, there is no assurance as to the development or liquidity of any trading market for any particular Tranche of Notes. Illiquidity may have a severely adverse effect on the market value of Notes.

Exchange rate risks and exchange controls

The Issuer will pay principal and interest on the Notes in the Specified Currency. This presents certain risks relating to currency conversions if an investor's financial activities are denominated principally in a currency or currency unit (the "**Investor's Currency**") other than the Specified Currency. These include the risk that exchange rates may significantly change (including changes due to devaluation of the Specified Currency or revaluation of the Investor's Currency) and the risk that authorities with jurisdiction over the Investor's Currency may impose or modify exchange controls. An appreciation in the value of the Investor's Currency

relative to the Specified Currency would decrease (1) the Investor's Currency-equivalent yield on the Notes, (2) the Investor's Currency-equivalent value of the principal payable on the Notes and (3) the Investor's Currency-equivalent market value of the Notes.

Government and monetary authorities may impose (as some have done in the past) exchange controls that could adversely affect an applicable exchange rate. As a result, investors may receive less interest or principal than expected, or no interest or principal.

Price volatility

The market price of the Notes may be volatile, which could cause the value of a purchaser's investment to decline. Securities markets worldwide experience significant price and volume fluctuations. This market volatility, and corresponding fluctuations in the prices of the Notes, may not be correlated in a predictable way to the performance or operating results of the Guarantor. Events and factors that may cause the prices of the Notes to fluctuate or decrease significantly from the issue price include variations in interest rates; general business, political, social and economic developments, particularly in the Middle East; and variations in actual or anticipated operating results of the Guarantor.

Interest rate risks

Investment in Fixed Rate Notes involves the risk that subsequent changes in market interest rates may adversely affect the value of Fixed Rate Notes. A drop in the level of interest rates will have a positive impact on the price of the Fixed Rate Notes, as such Notes pay a fixed annual rate of interest. Conversely, an increase in the interest rate level will have an adverse impact on the price of the Fixed Rate Notes. For investors holding the Fixed Rate Notes until maturity, any changes in the interest rate level during the term will not affect the yield of the Fixed Rate Notes, as the Fixed Rate Notes will be redeemed at par.

Credit ratings may not reflect all risks

One or more independent credit rating agencies may assign credit ratings to an issue of Notes. The ratings may not reflect the potential impact of all risks related to structure, market, additional factors discussed above, and other factors that may affect the value of the Notes. A credit rating is not a recommendation to buy, sell or hold securities and may be revised or withdrawn by the rating agency at any time.

Legal investment considerations may restrict certain investments

The investment activities of certain investors are subject to legal investment laws and regulations, or review or regulation by certain authorities. Each potential investor should consult its legal advisers to determine whether and to what extent: (1) Notes are legal investments for it; (2) Notes can be used as collateral for various types of borrowing; and (3) other restrictions apply to its purchase or pledge of any Notes. Financial institutions should consult their legal advisers or the appropriate regulators to determine the appropriate treatment of Notes under any applicable risk-based capital or similar rules.

Risks relating to Renminbi-denominated Notes

Notes denominated in RMB ("**RMB Notes**") may be issued under the Programme. RMB Notes contain particular risks for potential investors.

Renminbi is not freely convertible and may adversely affect the liquidity of RMB Notes

Renminbi is not freely convertible at present. The PRC government continues to regulate conversion between Renminbi and foreign currencies, including the US dollar, despite the significant reduction over the years by the PRC government of its control over routine foreign exchange transactions under current accounts. In efforts to internationalise the Renminbi, the People's Bank of China ("**PBOC**") has established Renminbi clearing and settlement systems in a number of major global financial centres (each an "**RMB Clearing Bank**"), including Hong Kong, London, New York, Frankfurt and Singapore.

However, the current size of Renminbi-denominated financial assets outside the PRC is limited. The relevant RMB Clearing Bank only has access to its own onshore liquidity support from the PBOC to square open positions of its relevant participating banks for limited types of transactions. Moreover, the offshore RMB

clearing and settlement system operated by one RMB Clearing Bank is not linked to the offshore RMB clearing and settlement system operated by other RMB Clearing Banks, resulting in the segregation of offshore RMB into separate and discrete pools.

Although it is expected that the offshore Renminbi market will continue to grow in depth and size, its growth is subject to many constraints as a result of PRC laws and regulations on foreign exchange. There is no assurance that new PRC regulations will not be promulgated in the future which will have the effect of restricting availability of Renminbi offshore. The limited availability of Renminbi outside the PRC may affect the liquidity of RMB Notes. To the extent the Issuer or the Guarantor is required to source Renminbi in the offshore market to service its RMB Notes, there is no assurance that either the Issuer or the Guarantor will be able to source such Renminbi on satisfactory terms, if at all.

Investment in RMB Notes is subject to exchange rate risks

The value of the Renminbi against the US dollar and other foreign currencies fluctuates and is affected by changes in the PRC, by international political and economic conditions and by many other factors. All payments of interest and principal will be made with respect to the RMB Notes in Renminbi unless otherwise specified. As a result, the value of these Renminbi payments in US dollars or other foreign currencies may vary with the prevailing exchange rates in the marketplace. If the value of Renminbi depreciates against the US dollar or other foreign currencies, the value of investment in US dollars or other applicable foreign currencies will decline. In August 2015, the PBOC changed the way it calculates the mid-point price of Renminbi against the US dollar, requiring the market-makers who submit for the PBOC's reference rates to consider the previous day's closing spot rate, foreign-exchange demand and supply as well as changes in major currency rates. This change, and other changes such as widening the trading band that may be implemented, may increase volatility in the value of the Renminbi against foreign currencies. In addition, there may be tax consequences for investors as a result of any foreign currency gains resulting from any investment in RMB Notes.

Interest rate risk

The value of Renminbi payments under RMB Notes may be susceptible to interest rate fluctuations occurring within and outside the PRC, including PRC Renminbi repo rates and/or the Shanghai inter-bank offered rate.

Payments in respect of RMB Notes will only be made to investors in the manner specified in the RMB Notes

All payments to investors in respect of RMB Notes will be made solely (i) for so long as the RMB Notes are represented by a temporary Global Note or a permanent Global Note held with the common depositary or common safekeeper, as the case may be, for Clearstream, Luxembourg and Euroclear Bank or any alternative clearing system by transfer to a Renminbi bank account maintained in Hong Kong, or (ii) for so long as the RMB Notes are in definitive form, by transfer to a Renminbi bank account maintained in Hong Kong , in accordance with the prevailing rules and regulations. Neither the Issuer nor the Guarantor can be required to make payment by any other means (including in any other currency or by transfer to a bank account in the PRC).

FORM OF FINAL TERMS

The form of Final Terms that will be issued in respect of each Tranche, subject only to the deletion of non-applicable provisions, is set out below.

PART A—CONTRACTUAL TERMS

[Terms used herein shall be deemed to be defined as such for the purposes of the terms and conditions (the "**Conditions**") set forth in the prospectus dated 7 November 2016 [and the supplement(s) thereto dated $[\bullet]$], which [together] constitute[s] a base prospectus (the "**Prospectus**") for the purposes of Directive 2003/71/EC, as amended (the "**Prospectus Directive**"). This document constitutes the Final Terms of the Notes described herein for the purposes of Article 5.4 of the Prospectus Directive and must be read in conjunction with the Prospectus. Full information on the Issuer, the Guarantor and the offer of the Notes is only available on the basis of the combination of these Final Terms and the Prospectus. The Prospectus [and the supplement(s) thereto] [is] [are] available for viewing at the market news section of the London Stock Exchange website (www.londonstockexchange.com/exchange/news/market-news/market-news-home.html) and during normal business hours at the registered offices of the Issuer at c/o Maples Corporate Services Limited, P.O. Box 309, Ugland House, Grand Cayman, KY1-1104, Cayman Islands, and copies may be obtained from the registered offices of the Fiscal Agent at One Canada Square, London E14 5AL, United Kingdom.]

The following alternative language applies if the first tranche of an issue which is being increased was issued under a Prospectus with an earlier date.

[Terms used herein shall be deemed to be defined as such for the purposes of the terms and conditions (the "**Conditions**") set forth in the prospectus dated [*date of original prospectus*] [and the supplement(s) thereto dated [\bullet]] which are incorporated by reference into the prospectus dated 7 November 2016. This document constitutes the Final Terms of the Notes described herein for the purposes of Article 5.4 of Directive 2003/71/EC, as amended (the "**Prospectus Directive**") and must be read in conjunction with the prospectus dated [\bullet] 2016 [and the supplement(s) thereto dated [\bullet]], which [together] constitute[s] a base prospectus (the "**Prospectus**") for the purposes of the Prospectus Directive, save in respect of the Conditions, which are extracted from the prospectus dated [*date of original prospectus*] [and the supplement(s) thereto dated [\bullet]]. Full information on the Issuer, the Guarantor and the offer of the Notes is only available on the basis of the combination of these Final Terms and the Prospectus. The Prospectus [and the supplement(s) thereto] [is] [are] available for viewing at the market news section of the London Stock Exchange website (www.londonstockexchange.com/exchange/news/market-news/market-news-home.html) and during normal business hours at the registered offices of the Issuer at c/o Maples Corporate Services Limited, P.O. Box 309, Ugland House, Grand Cayman, KY1-1104, Cayman Islands, and copies may be obtained from the registered offices of the Fiscal Agent at One Canada Square, London E14 5AL, United Kingdom.]

1	(a) Issuer:	QNB Finance Ltd
	(b) Guarantor:	Qatar National Bank S.A.Q.
2	[(a)] Series Number:	[•]
	[(b)] Tranche Number:	[•]
3	Specified Currency or Currencies:	[•]
4	Aggregate Nominal Amount of Notes:	[•]
	[(a)] Series:	[•]
	[(b) Tranche:	[•]]
5	Issue Price:	 [•] per cent. of the Aggregate Nominal Amount [plus accrued interest from [•]]

6	[(a)] Specified Denominations:	[•]
	(b) Calculation Amount:	[•]
7	(a) Issue Date:	[•]
	(b) Interest Commencement Date:	[[•]/Issue Date/Not Applicable]
8	Maturity Date:	[•]
9	Interest Basis:	[[•] per cent. Fixed Rate]
		[[•] +/- [•] per cent. Floating Rate] [Zero Coupon]
10	Redemption/Payment Basis:	[Redemption at par]
		[•]
11	Change of Interest or Redemption/Payment Basis:	[●] [●]
11 12		
	Basis:	[•][Put Option][Call Option][Change of Control Put Event]
12	Basis: Put/Call Options:	 [•] [Put Option] [Call Option] [Change of Control Put Event] [(further particulars specified below)]

PROVISIONS RELATING TO INTEREST (IF ANY) PAYABLE

14	Fixed Rate Note Provisions:	[Applicable/Not Applicable]
	(a) Rate[(s)] of Interest:	 [•] per cent. per annum [payable [annually/semi- annually/quarterly/monthly/[•]] in arrear]
	(b) Interest Payment Date(s):	[•] in each year [adjusted in accordance with]
		[[●]/not adjusted]
	(c) Fixed Coupon Amount[(s)]:	[•] per Calculation Amount
	(d) Broken Amount(s):	[●] per Calculation Amount payable on the Interest Payment Date falling [in/on] [●]
	(e) Day Count Fraction:	[30/360/Actual/Actual (ICMA/ISDA)/[•]]
	(f) [Determination Dates:	[•] in each year]
	(g) Other terms relating to the method of calculating interest for Fixed Rate Notes:	[Not Applicable/[•]]
15	Floating Rate Note Provisions:	[Applicable/Not Applicable]

(a) Interest Period(s):	[•]
(b) Specified Interest Payment Dates:	[•]
(c) First Interest Payment Date:	[•]
(d) Interest Period Date:	 [•] (Not applicable unless different from Interest Payment Date)
(e) Business Day Convention:	[Floating Rate Business Day Convention/Following Business Day Convention/Modified Following Business Day Convention/Preceding Business Day Convention/[•]]
(f) Business Centre(s):	[●]
(g) Manner in which the Rate(s) of Interest is/are to be determined:	[Screen Rate Determination/ISDA Determination]
(h) Party responsible for calculating the Rate(s) of Interest and/or Interest Amount(s) (if not the [Fiscal Agent]):	[[Name] shall be the Calculation Agent
(i) Screen Rate Determination:	
— Reference Rate:	[•]
— Interest Determination Date(s):	[•]
— Relevant Time:	[•]
— Relevant Screen Page:	[•]
- Relevant Financial Centre:	[•]
(j) ISDA Determination:	
— Floating Rate Option:	[•]
— Designated Maturity:	[•]
— Reset Date:	[•]
(k) Linear Interpolation:	[Not applicable/Applicable – the Rate of Interest for the [long/short][first/last] Interest Period shall be calculated using linear interpolation (<i>specify for each</i> <i>short or long Interest Period</i>)]
(l) Margin(s):	[+/-][●] per cent. per annum
(m) Minimum Rate of Interest:	[●] per cent. per annum
(n) Maximum Rate of Interest:	[●] per cent. per annum
(o) Day Count Fraction:	[•]
(p) Fall back provisions, rounding provisions, denominator and any other terms relating to the method of	[•]

calculating interest on Floating Rate Notes, if different from those set out in the Conditions: (q) ISDA Definitions: [2000 ISDA Definitions (as amended and updated)/2006 ISDA Definitions (as amended and updated)] 16 **Zero Coupon Note Provisions:** [Applicable/Not Applicable] (a) Amortisation Yield: [•] per cent. per annum (b) Any other formula/basis of determining [•] amount payable: **PROVISIONS RELATING TO REDEMPTION** [Applicable/Not Applicable] 17 **Call Option:** (a) Optional Redemption Date(s): [•] [[•] per Calculation Amount] (b) Optional Redemption Amount(s) of each Note and method, if any, of calculation [Condition 6(b) applies] of such amount(s): (c) If redeemable in part: (i) Minimum Redemption Amount: [•] per Calculation Amount (ii) Maximum Redemption Amount: [•] per Calculation Amount (iii) Notice period: [•] 18 **Put Option:** [Applicable/Not Applicable] (a) Optional Redemption Date(s): [•] (b) Optional Redemption Amount(s) of each [•] per Calculation Amount Note and method, if any, of calculation [Condition 6(b) applies] of such amount(s): (c) Notice period: [•] 19 **Change of Control Put:** [Applicable/Not Applicable] (a) Change of Control Put Date: [•] (b) Change of Control Put Period: [•] 20 **Final Redemption Amount of each Note:** [•] per Calculation Amount 21 [Applicable/Not Applicable] **Early Redemption Amount:** Early Redemption Amount(s) per [•] Calculation Amount payable on redemption for taxation reasons or on event of default or other early redemption and/or the method of calculating the same (if required or if

different from that set out in the Conditions):

GENERAL PROVISIONS APPLICABLE TO THE NOTES

22	Form of Notes:	Bearer Notes:
		[Temporary Global Note exchangeable for a Permanent Global Note which is exchangeable for Definitive Notes in the limited circumstances specified in the Permanent Global Note]
		[Temporary Global Note exchangeable for Definitive Notes on [•] days' notice]
		[Permanent Global Note exchangeable for Definitive Notes in the limited circumstances specified in the Permanent Global Note]
		Registered Notes:
		[Regulation S Global Note registered in the name of a nominee for [a common depositary for Euroclear and Clearstream, Luxembourg]]
23	Financial Centre(s) or other special provisions relating to payment dates:	[Not Applicable/[•]]
24	Talons for future Coupons to be attached to Definitive Notes (and dates on which such Talons mature):	[Yes [•]/No]
25	Consolidation provisions:	[Not Applicable/The provisions in Condition 13 (Further Issues) apply]
Signed on behalf of QNB Finance Ltd:		
	Duly authorised	

Signed on behalf of Qatar National Bank S.A.Q.:

By: Duly authorised

PART B-OTHER INFORMATION

1	Listing	
	(a) Listing:	$[London/([\bullet])]$
	(b) Admission to trading:	[Application has been made by the Issuer (or on its behalf) for the Notes to be admitted to trading on the London Stock Exchange's Regulated Market with effect from $[\bullet]$.] [Application is expected to be made by the Issuer (or on its behalf) for the Notes to be admitted to trading on the London Stock Exchange's Regulated Market with effect from $[\bullet]$.]
	(c) Estimate of total expenses related to admission to trading:	[•]
2	Ratings:	The Notes to be issued have been rated:
		[S&P: [●]]
		[Moody's: [•]]
		[[Fitch: [•]]
3	[Interests of Natural and Legal Persons Invo	lved in the Issue/Offer]
	[Save as discussed in ["Subscription and Sale/O person involved in the offer of the Notes has an	<i>General Information</i> "], so far as the Issuer is aware, no interest material to the offer.]
4	Reasons for the Offer, Estimated Net Procee	ds and Total Expenses
	(a) Reasons for the offer:	[•]
	(b)] Estimated net proceeds:	[•]
	[(c) Estimated total expenses:	[•]
5	[Fixed Rate Notes only—Yield	
	Indication of yield:	[•]The yield is calculated at the Issue Date on the basis of the Issue Price. It is not an indication of future yield.]
6	Operational Information	
	ISIN:	[•]
	Common Code:	[•]
	Any clearing system(s) other than Euroclear Bank S.A./N.V. and Clearstream Banking, <i>société anonyme</i> and the relevant identification number(s):	[Not Applicable/[•]]
	Names and addresses of initial Paying Agent(s):	[•]
	Names and addresses of additional Paying Agent(s) (if any):	[•]
7	Distribution	
	(a) Method of distribution:	[Syndicated/Non-syndicated]

- (b) If syndicated, names of Managers: [Not Applicable/give names]
- (c) Stabilisation Manager(s) (if any):
- (d) If non-syndicated, name of Dealer:
- (e) US Selling Restrictions:
- [Not Applicable/give names]
- [Not Applicable/give name]
 - [Reg. S Compliance Category [1/2/3]; TEFRA C/TEFRA D/TEFRA not applicable]

FORM OF PRICING SUPPLEMENT

The Pricing Supplement in respect of each Tranche of Instruments issued under the Programme will be substantially in the following form, duly completed to reflect the particular terms of the relevant PD Exempt Instruments and their issue.

NO PROSPECTUS IS REQUIRED IN ACCORDANCE WITH DIRECTIVE 2003/71/EC, AS AMENDED (THE "**PROSPECTUS DIRECTIVE**") FOR THE ISSUE OF THE INSTRUMENTS DESCRIBED BELOW. THE UK LISTING AUTHORITY HAS NEITHER APPROVED NOR REVIEWED ANY INFORMATION CONTAINED IN THIS PRICING SUPPLEMENT AND ANY INSTRUMENTS ISSUED PURSUANT TO THIS PRICING SUPPLEMENT ARE NOT COMPLIANT WITH THE PROSPECTUS DIRECTIVE.

PART A-CONTRACTUAL TERMS

[Terms used herein shall be deemed to be defined as such for the purposes of the terms and conditions (the "**Conditions**") set forth in the prospectus dated 7 November 2016 [and the supplementary listing particulars dated [•]], which [together] constitute[s] listing particulars (the "**Listing Particulars**"). This document constitutes the Pricing Supplement of the PD Exempt Instruments described herein and must be read in conjunction with the Listing Particulars. Full information on the Issuer and the offer of the PD Exempt Instruments is only available on the basis of the combination of this Pricing Supplement and the Listing Particulars. The Listing Particulars [and the supplement(s) thereto] [is] [are] available for viewing during normal business hours at the registered offices of the Issuer at c/o Maples Corporate Services Limited, P.O. Box 309, Ugland House, Grand Cayman, KY1-1104, Cayman Islands, and copies may be obtained from the registered offices of the Fiscal Agent at One Canada Square, London E14 5AL, United Kingdom.]

The following alternative language applies if the first tranche of an issue which is being increased was issued under a Prospectus with an earlier date.

[Terms used herein shall be deemed to be defined as such for the purposes of the terms and conditions (the "**Conditions**") contained in the trust deed dated [*date of original trust deed*], a copy of which is set forth in the prospectus dated [*date of original prospectus*] [and the supplement(s) thereto dated [\bullet]] which are incorporated by reference into the prospectus dated 7 November 2016 [and the supplementary listing particulars dated [\bullet]], which [together] constitute[s] listing particulars (the "**Listing Particulars**"), and which are attached hereto. This document constitutes the Pricing Supplement of the PD Exempt Instruments described herein and must be read in conjunction with the Listing Particulars, save in respect of the Conditions, which are extracted from the Listing Particulars dated [*date of original prospectus*] [and the supplement(s) thereto dated [\bullet]]. Full information on the Issuer and the offer of the PD Exempt Instruments is only available on the basis of the combination of this Pricing Supplement and the Listing Particulars. The Listing Particulars [and the supplement(s) thereto] [is] [are] available for viewing during normal business hours at the registered offices of the Issuer at c/o Maples Corporate Services Limited, P.O. Box 309, Ugland House, Grand Cayman, KY1-1104, Cayman Islands, and copies may be obtained from the registered offices of the Fiscal Agent at One Canada Square, London E14 5AL, United Kingdom.]

1	(a) Issuer:	QNB Finance Ltd
	(b) Guarantor:	Qatar National Bank S.A.Q
2	[(a)] Series Number:	[•]
	[(b)] Tranche Number:	[•]
3	Specified Currency or Currencies:	[•]
4	Aggregate Nominal Amount of Notes:	[•]
	[(a)] Series:	[•]

[(b) Tranche:

[•]] 5 **Issue Price:** [•] per cent. of the Aggregate Nominal Amount [plus accrued interest from [•]] 6 [(a)] Specified Denominations: [•] (b) Calculation Amount: [•] 7 (a) Issue Date: [•] [[•]/Issue Date/Not Applicable] (b) Interest Commencement Date: **Maturity Date:** [•] 8 9 **Interest Basis:** [[•] per cent. Fixed Rate] [[•] +/- [•] per cent. Floating Rate] [Zero Coupon] 10 **Redemption/Payment Basis:** [Redemption at par] [•] 11 **Change of Interest or** [•] **Redemption/Payment Basis:** 12 [Put Option] **Put/Call Options:** [Call Option] [Change of Control Put Event] [(further particulars specified below)] 13 (a) Status of the Notes: [Senior/Subordinated] (b) Status of the Guarantee: [Senior/Subordinated] (c) [Date [Board] approval for issuance of [•] [and [•], respectively]] Notes [and Guarantee] obtained:

PROVISIONS RELATING TO INTEREST (IF ANY) PAYABLE

14	Fixed Rate Note Provisions:	[Applicable/Not Applicable]
	(a) Rate[(s)] of Interest:	<pre>[•] per cent. per annum [payable [annually/semi- annually/quarterly/monthly/[•]] in arrear]</pre>
	(b) Interest Payment Date(s):	[•] in each year [adjusted in accordance with]
		[[•]/not adjusted]
	(c) Fixed Coupon Amount[(s)]:	[•] per Calculation Amount
	(d) Broken Amount(s):	[●] per Calculation Amount payable on the Interest Payment Date falling [in/on] [●]
	(e) Day Count Fraction:	[30/360/Actual/Actual (ICMA/ISDA)/[•]]

	(f) [Determination Dates:	[●] in each year]
	(g) Other terms relating to the method of calculating interest for Fixed Rate Notes:	[Not Applicable/[•]]
15	Floating Rate Note Provisions:	[Applicable/Not Applicable]
	(a) Interest Period(s):	[•]
	(b) Specified Interest Payment Dates:	[•]
	(c) First Interest Payment Date:	[•]
	(d) Interest Period Date:	 [•] (Not applicable unless different from Interest Payment Date)
	(e) Business Day Convention:	[Floating Rate Business Day Convention/Following Business Day Convention/Modified Following Business Day Convention/Preceding Business Day Convention/[•]]
	(f) Business Centre(s):	[•]
	(g) Manner in which the Rate(s) of Interest is/are to be determined:	[Screen Rate Determination/ISDA Determination]
	(h) Party responsible for calculating the Rate(s) of Interest and/or Interest Amount(s) (if not the [Fiscal Agent]):	[[Name] shall be the Calculation Agent
	(i) Screen Rate Determination:	
	— Reference Rate:	[•]
	— Interest Determination Date(s):	[•]
	— Relevant Time:	[•]
	— Relevant Screen Page:	[•]
	Relevant Financial Centre:	[•]
	(j) ISDA Determination:	
	— Floating Rate Option:	[•]
	— Designated Maturity:	[•]
	— Reset Date:	[•]
	(k) Linear Interpolation:	[Not applicable/Applicable – the Rate of Interest for the [long/short][first/last] Interest Period shall be calculated using linear interpolation (<i>specify for each</i> <i>short or long Interest Period</i>)]
	(l) Margin(s):	[+/-][●] per cent. per annum
	(m) Minimum Rate of Interest:	[●] per cent. per annum

	(n) Maximum Rate of Interest:	[•] per cent. per annum
	(o) Day Count Fraction:	[•]
	(p) Fall back provisions, rounding provisions, denominator and any other terms relating to the method of calculating interest on Floating Rate Notes, if different from those set out in the Conditions:	[•]
	(q) ISDA Definitions:	[2000 ISDA Definitions (as amended and updated)/2006 ISDA Definitions (as amended and updated)]
16	Zero Coupon Note Provisions:	[Applicable/Not Applicable]
	(a) Amortisation Yield:	[●] per cent. per annum
	(b) Any other formula/basis of determining amount payable:	[•]
PRO	OVISIONS RELATING TO REDEMPTION	
17	Call Option:	[Applicable/Not Applicable]
	(a) Optional Redemption Date(s):	[•]
	(b) Optional Redemption Amount(s) of each Note and method, if any, of	[[•] per Calculation Amount]
	calculation of such amount(s):	[Condition 6(b) applies]
	(c) If redeemable in part:	
	(i) Minimum Redemption Amount:	[•] per Calculation Amount
	(ii) Maximum Redemption Amount:	[•] per Calculation Amount
	(iii)Notice period:	[•]
18	Put Option:	[Applicable/Not Applicable]
	(a) Optional Redemption Date(s):	[•]
	(b) Optional Redemption Amount(s) of each Note and method, if any, of calculation of such amount(s):	[•] per Calculation Amount[Condition 6(b) applies]
	(c) Notice period:	[•]
19	Change of Control Put:	[Applicable/Not Applicable]
	(a) Change of Control Put Date:	[•]
	(b) Change of Control Put Period:	[•]
20	Final Redemption Amount of each Note:	[•] per Calculation Amount

21 Early Redemption Amount:

[Applicable/Not Applicable]

[•]

Early Redemption Amount(s) per Calculation Amount payable on redemption for taxation reasons or on event of default or other early redemption and/or the method of calculating the same (if required or if different from that set out in the Conditions):

GENERAL PROVISIONS APPLICABLE TO THE NOTES

22	Form of Notes:	Bearer Notes:
		[Temporary Global Note exchangeable for a Permanent Global Note which is exchangeable for Definitive Notes in the limited circumstances specified in the Permanent Global Note]
		[Temporary Global Note exchangeable for Definitive Notes on [•] days' notice]
		[Permanent Global Note exchangeable for Definitive Notes in the limited circumstances specified in the Permanent Global Note]
		Registered Notes:
		[Regulation S Global Note registered in the name of a nominee for [a common depositary for Euroclear and Clearstream, Luxembourg]]
23	Financial Centre(s) or other special provisions relating to payment dates:	[Not Applicable/[•]]
24	Talons for future Coupons to be attached to Definitive Notes (and dates on which such Talons mature):	[Yes [•]/No]
25	Consolidation provisions:	[Not Applicable/The provisions in Condition 13 (Further Issues) apply]
26	Other terms or special conditions:	[Not Applicable/give details]
Signe	d on behalf of QNB Finance Ltd:	
	Duly authorised	
Signe	ed on behalf of Qatar National Bank S.A.Q.:	
By:		

Duly authorised

PART B-OTHER INFORMATION

	PART B	KINFORMATION
1	Listing	
	(a)) Listing:	[[•]/None]
	(b) Admission to trading:	[[•]/Not Applicable]
	(c) Estimate of total expenses related to admission to trading:	[•]
2	Ratings:	The Notes to be issued have been rated:
		[S&P: [●]]
		[Moody's: [•]]
		[[Fitch: [•]]
3	[Interests of Natural and Legal Persons Inv	volved in the Issue/Offer]
	[Save as discussed in ["Subscription and Sale person involved in the offer of the Notes has a	/General Information"], so far as the Issuer is aware, no an interest material to the offer.]
4	Reasons for the Offer, Estimated Net Proce	eeds and Total Expenses
	(a) Reasons for the offer:	[•]
	(b) Estimated net proceeds:	[•]
	(c) Estimated total expenses:	[•]
5	[Fixed Rate Notes only—Yield	
	Indication of yield:	[•]
		The yield is calculated at the Issue Date on the basis of the Issue Price. It is not an indication of future yield.]
6	Operational Information	
	ISIN:	[•]
	Common Code:	[•]
	Any clearing system(s) other than Euroclear Bank S.A./N.V. and Clearstream Banking, <i>société anonyme</i> and the relevant identification number(s):	[Not Applicable/[•]]
	Names and addresses of initial Paying Agent(s):	[•]
	Names and addresses of additional Paying Agent(s) (if any):	[•]
7	Distribution	
	(a) Method of distribution:	[Syndicated/Non-syndicated]

- (b) If syndicated, names of Managers: [Not Applicable/give names]
- (c) Stabilisation Manager(s) (if any):
- (d) If non-syndicated, name of Dealer:
- (e) US Selling Restrictions:
- (f) Additional selling restrictions:
- [Not Applicable/give names]
- [Not Applicable/give name]

[Reg. S Compliance Category [1/2/3]; TEFRA C/TEFRA D/TEFRA not applicable] [Not Applicable/*give details*]

TERMS AND CONDITIONS OF THE NOTES

The following is the text of the terms and conditions that, subject to completion and amendment and as supplemented or varied in accordance with the provisions of Part A of the relevant Final Terms, shall be applicable to the Notes in definitive form (if any) issued in exchange for the Global Note(s) representing each Series. Either (i) the full text of these terms and conditions together with the relevant provisions of Part A of the Final Terms or (ii) these terms and conditions as so completed, amended, supplemented or varied (and subject to simplification by the deletion of non-applicable provisions), shall be endorsed on such Bearer Notes or on the Certificates relating to such Registered Notes. All capitalised terms that are not defined in these Conditions will have the meanings given to them in Part A of the relevant Final Terms. Those definitions will be endorsed on the definitive Notes or Certificates, as the case may be. References in the Conditions to "**Notes**" are to the Notes of one Series only, not to all Notes that may be issued under the Programme. Notes to be issued may be senior Notes ("**Senior Notes**") or subordinated Notes ("**Subordinated Notes**"). In the case of PD Exempt Instruments issued under the Programme, references to the Final Terms in these Conditions shall be construed as references to the Pricing Supplement.

The Notes are issued pursuant to an agency agreement (as amended or supplemented as at the Issue Date, the "Agency Agreement") dated 7 November 2016 between QNB Finance Ltd (the "Issuer"), Qatar National Bank S.A.Q. (the "Guarantor"), The Bank of New York Mellon, acting through its London Branch as fiscal agent and the other agents named in it and with the benefit of a deed of covenant (as amended or supplemented as at the Issue Date, the "Deed of Covenant") dated 7 November 2016 executed by the Issuer and the Guarantor in relation to the Notes and a deed of guarantee (as amended or supplemented as at the Issue Date, the "Deed of Covenant") dated 7 November 2016 executed by the Issuer and the Guarantor in relation to the Notes and a deed of guarantee (as amended or supplemented as at the Issue Date, the "Deed of Guarantee") dated 7 November 2016 executed by the Guarantor in relation to the Notes. The fiscal agent, the paying agents, the registrar, the transfer agents and the calculation agent(s) for the time being (if any) are referred to below, respectively, as the "Fiscal Agent", the "Paying Agents" (which expression shall include the Fiscal Agent), the "Registrar", the "Transfer Agents" and the "Coupons") relating to interest bearing Notes in bearer form and, where applicable in the case of such Notes, talons for further Coupons (the "Talons") (the "Couponholders") are deemed to have notice of all of the provisions of the Agency Agreement applicable to them.

As used in these terms and conditions (the "**Conditions**"), "**Tranche**" means Notes which are identical in all respects.

Copies of the Agency Agreement, the Deed of Covenant and the Deed of Guarantee are available for inspection at the specified offices of each of the Paying Agents, the Registrar and the Transfer Agents.

1. Form, Denomination and Title

The Notes are issued in bearer form ("**Bearer Notes**") or in registered form ("**Registered Notes**") in each case in the Specified Denomination(s) shown hereon, provided that, in the case of any Notes which are to be admitted to trading on a regulated market within the European Economic Area or offered to the public in a Member State of the European Economic Area in circumstances which require the publication of a Prospectus under the Prospectus Directive, the minimum Specified Denomination shall be €100,000 (or its equivalent in any other currency as at the date of issue of the relevant Notes).

All Registered Notes shall have the same Specified Denomination.

This Note may be a Fixed Rate Note, a Floating Rate Note or a Zero Coupon Note, a combination of any of the foregoing or any other kind of Note, depending upon the Interest and Redemption/Payment Basis shown hereon.

This Note may also be a Senior Note, or a Subordinated Note, as indicated in the applicable Final Terms.

Bearer Notes are serially numbered and are issued with Coupons (and, where appropriate, a Talon) attached, save in the case of Zero Coupon Notes in which case references to interest (other than in relation to interest due after the Maturity Date), Coupons and Talons in these Conditions are not applicable.

Registered Notes are represented by registered certificates ("**Certificates**") and, save as provided in Condition 2(c), each Certificate shall represent the entire holding of Registered Notes by the same holder.

Title to the Bearer Notes and the Coupons and Talons shall pass by delivery. Title to the Registered Notes shall pass by registration in the register that the Issuer shall procure to be kept by the Registrar in accordance with the provisions of the Agency Agreement (the "**Register**"). Except as ordered by a court of competent jurisdiction or as required by law, the holder (as defined below) of any Note, Coupon or Talon shall be deemed to be and may be treated as its absolute owner for all purposes, whether or not it is overdue and regardless of any notice of ownership, trust or an interest in it, any writing on it (or on the Certificate representing it) or its theft or loss (or that of the related Certificate), and no person shall be liable for so treating the holder.

In these Conditions, "**Noteholder**" means the bearer of any Bearer Note or the person in whose name a Registered Note is registered (as the case may be), "**holder**" (in relation to a Note, Coupon or Talon) means the bearer of any Bearer Note, Coupon or Talon or the person in whose name a Registered Note is registered (as the case may be) and capitalised terms have the meanings given to them hereon, the absence of any such meaning indicating that such term is not applicable to the Notes.

2. No Exchange of Notes and Transfers of Registered Notes

(a) **No Exchange of Notes**

Registered Notes may not be exchanged for Bearer Notes. Bearer Notes of one Specified Denomination may not be exchanged for Bearer Notes of another Specified Denomination. Bearer Notes may not be exchanged for Registered Notes.

(b) **Transfer of Registered Notes**

One or more Registered Notes may be transferred upon the surrender (at the specified office of the Registrar or any Transfer Agent) of the Certificate representing such Registered Notes to be transferred, together with the form of transfer endorsed on such Certificate (or another form of transfer substantially in the same form and containing the same representations and certifications (if any), unless otherwise agreed by the Issuer), duly completed and executed and any other evidence as the Registrar or Transfer Agent may reasonably require. In the case of a transfer of part only of a holding of Registered Notes represented by one Certificate, a new Certificate in respect of the balance of the holding not transferred and a further new Certificate in respect of the balance of the holding not transferred shall be issued to the transferor. All transfers of Notes and entries on the Register will be made subject to the detailed regulations concerning transfers of Notes scheduled to the Agency Agreement. The regulations may be changed by the Issuer, with the prior written approval of the Registrar and the Noteholders. A copy of the current regulations will be made available by the Registrar to any Noteholder upon request.

(c) Exercise of Options or Partial Redemption in Respect of Registered Notes

In the case of an exercise of an Issuer's or Noteholders' option in respect of, or a partial redemption of, a holding of Registered Notes represented by a single Certificate, a new Certificate shall be issued to the holder to reflect the exercise of such option or in respect of the balance of the holding not redeemed. In the case of a partial exercise of an option resulting in Registered Notes of the same holding having different terms, separate Certificates shall be issued in respect of those Notes of that holding that have the same terms. New Certificates shall only be issued against surrender of the existing Certificates to the Registrar or any Transfer Agent. In the case of a transfer of Registered Notes to a person who is already a holder of Registered Notes, a new Certificate representing the enlarged holding shall only be issued against surrender of the Certificate representing the existing holding.

(d) **Delivery of New Certificates**

Each new Certificate to be issued pursuant to Conditions 2(b) or (c) shall be available for delivery within three business days of receipt of the form of transfer or Exercise Notice (as defined in Condition 6(e)) and surrender of the Certificate for exchange. Delivery of the new Certificate(s) shall be made at the specified office of the Transfer Agent or of the

Registrar (as the case may be) to whom delivery or surrender of such form of transfer, Exercise Notice or Certificate shall have been made or, at the option of the holder making such delivery or surrender as aforesaid and as specified in the form of transfer, Exercise Notice or otherwise in writing, be mailed by uninsured post at the risk of the holder entitled to the new Certificate to such address as may be so specified, unless such holder requests otherwise and pays in advance to the relevant Agent (as defined in the Agency Agreement) the costs of such other method of delivery and/or such insurance as it may specify. In this Condition 2(d), "**business day**" means a day, other than a Saturday or Sunday, on which banks are open for business in the place of the specified office of the relevant Transfer Agent or the Registrar (as the case may be).

(e) **Transfer Free of Charge**

Transfers of Notes and Certificates on registration, transfer, partial redemption or exercise of an option shall be effected without charge by or on behalf of the Issuer, the Registrar or the Transfer Agents, but upon payment of any tax or other governmental charges that may be imposed in relation to it (or the giving of such indemnity as the Registrar or the relevant Transfer Agent may require).

(f) **Closed Periods**

No Noteholder may require the transfer of a Registered Note to be registered (i) during the period of 15 days ending on the due date for redemption of that Note, (ii) during the period of 15 days before any date on which Notes may be called for redemption by the Issuer at its option pursuant to Condition 6(d), (iii) after any such Note has been called for redemption or (iv) during the period of seven days ending on (and including) any Record Date.

3. Guarantee and Status

(a) **Senior Guarantee**

The Guarantor has unconditionally and irrevocably guaranteed the due payment of all sums expressed to be payable by the Issuer under the Senior Notes and the Coupons. Its obligations in that respect (the "Senior Guarantee") are contained in the Deed of Guarantee.

(b) Status of Senior Notes and Senior Guarantee

The Senior Notes (being those Notes that specify their status as Senior) and the Coupons relating to them constitute direct, unconditional and (subject to Condition 4) unsecured obligations of the Issuer and shall at all times rank *pari passu* and without any preference among themselves. The payment obligations of the Issuer under the Senior Notes and the Coupons relating to them and of the Guarantor under the Senior Guarantee shall, save for such exceptions as may be provided by applicable legislation and subject to Condition 4, at all times rank at least equally with all other outstanding, present and future, unsecured and unsubordinated obligations of the Issuer and the Guarantor respectively.

(c) Subordinated Guarantee

The Guarantor has irrevocably and (subject as provided in the Subordinated Guarantee referred to below) unconditionally guaranteed the due payment of all sums expressed to be payable by the Issuer under the Subordinated Notes and Coupons on a subordinated basis. Its obligations in that respect (the "**Subordinated Guarantee**") are contained in the Deed of Guarantee.

The payment obligations of the Guarantor under the Subordinated Guarantee will be subordinated to all unsubordinated payment obligations of the Guarantor in the manner described below but will rank *pari passu* with all other subordinated payment obligations of the Guarantor which do not rank or are not expressed by their terms to rank junior to the payment obligations under the Subordinated Guarantee and in priority to all claims of shareholders of the Guarantor. The rights of the holders of Subordinated Notes against the Guarantor are subordinated in right of payment to the claims of all Senior Creditors of the Guarantor and, accordingly, payments under the Subordinated Guarantee by the Guarantor are conditional upon the Guarantor being solvent at the time of such payment and no payment shall be payable by the Guarantor in respect of the Subordinated Guarantee except to the extent that the Guarantor could make such payment, and any other payment required to be made to a creditor in respect of indebtedness which ranks or is expressed to rank *pari passu* with, or senior to, the Subordinated Guarantee and still be solvent immediately thereafter. For this purpose, the Guarantor shall be solvent if (i) it is able to pay its debts as they fall due and (ii) its assets exceed its liabilities, and the term "Senior Creditors of the Guarantor" shall mean creditors of the Guarantor (including depositors) other than creditors in respect of indebtedness where, by the terms of such indebtedness, the claims of the holders of the holders of the Subordinated Notes and the Coupons relating to them.

Each holder of a Subordinated Note unconditionally and irrevocably waives any right of set-off, counterclaim, abatement or other similar remedy which it might otherwise have, under the laws of any jurisdiction, in respect of the Subordinated Guarantee. No collateral is or will be given for the payment obligations under the Subordinated Guarantee, and any collateral that may have been or may in the future be given in connection with other indebtedness of the Guarantor shall not secure the payment obligations under the Subordinated Guarantee.

(d) Status of Subordinated Notes

The Subordinated Notes (being those Notes that specify their status as Subordinated) and the Coupons relating to them constitute direct, conditional and, as described below, unsecured obligations of the Issuer and rank pari passu and without any preference among themselves. The payment obligations of the Issuer in respect of the Subordinated Notes (whether on account of principal, interest or otherwise) will be subordinated to all unsubordinated payment obligations of the Issuer in the manner described below but will rank pari passu with all other subordinated payment obligations of the Issuer which do not rank or are not expressed by their terms to rank junior to the payment obligations under the Subordinated Notes and in priority to all claims of shareholders of the Issuer. The rights of the holders of Subordinated Notes against the Issuer are subordinated in right of payment to the claims of all Senior Creditors of the Issuer and, accordingly, payments in respect of the Subordinated Notes (whether on account of principal, interest or otherwise) by the Issuer are conditional upon the Issuer being solvent at the time of such payment, and no payment shall be payable by the Issuer in respect of the Subordinated Notes except to the extent that the Issuer could make such payment and any other payment required to be made to a creditor in respect of indebtedness which ranks or is expressed to rank pari passu with the Subordinated Notes and still be solvent immediately thereafter. For this purpose, the Issuer shall be solvent if (i) it is able to pay its debts as they fall due and (ii) its assets exceed its liabilities, and the term "Senior Creditors" shall mean creditors of the Issuer (including depositors) other than creditors in respect of indebtedness where, by the terms of such indebtedness, the claims of the holders of that indebtedness rank or are expressed to rank pari passu with, or junior to, the claims of the holders of the Subordinated Notes and the Coupons relating to them.

Each holder of a Subordinated Note unconditionally and irrevocably waives any right of set-off, counterclaim, abatement or other similar remedy which it might otherwise have, under the laws of any jurisdiction, in respect of such Note. No collateral is or will be given for the payment obligations under the Subordinated Notes, and any collateral that may have been or may in the future be given in connection with other indebtedness of the Issuer shall not secure the payment obligations under the Subordinated Notes.

4. Negative Pledge

This Condition 4 only applies to Senior Notes.

So long as any Senior Note or Coupon remains outstanding (as defined in the Agency Agreement) neither the Issuer nor the Guarantor will, and the Issuer and the Guarantor will procure that none of their respective Principal Subsidiaries (as defined below) will, create or have outstanding any mortgage, charge, lien, pledge or other security interest other than a Permitted Security Interest (each, a "Security Interest") upon, or with respect to, any of its present or future business, undertaking, assets or revenues (including any uncalled capital) to secure (i) any Relevant Indebtedness (as defined below) or Relevant Sukuk Obligation (as defined below), or (ii) any guarantee or indemnity in respect of any Relevant Indebtedness or Relevant Sukuk Obligation, unless the Issuer or the Guarantor, as the case may be, in the case of the creation of a Security Interest, before or at the same time and, in any other case, promptly, takes any and all action necessary to ensure that:

- (a) all amounts payable by it under the Notes and/or the Deed of Guarantee, as the case may be, are secured by the Security Interest equally and rateably with the Relevant Indebtedness, Relevant Sukuk Obligation, guarantee or indemnity, as the case may be; or
- (b) such other Security Interest or other arrangement (whether or not it includes the giving of a Security Interest) is approved by an Extraordinary Resolution (as defined in the Agency Agreement) of the Noteholders.

For the purposes of these Conditions:

"Excluded Subsidiary" means at any time a Subsidiary of the Issuer or the Guarantor, as the case may be, which is a special purpose entity whose principal assets are constituted by a project or projects and none of whose Indebtedness or Sukuk Obligations are directly or indirectly the subject of security or a guarantee, indemnity or any other form of assurance, undertaking or support from the Issuer or the Guarantor or any of their respective Principal Subsidiaries;

"Group" means the Guarantor together with its Subsidiaries;

"**Indebtedness**" means any indebtedness of any Person for money borrowed or raised including (without limitation) any indebtedness for or in respect of:

- (i) amounts raised by acceptance under any acceptance credit facility;
- (ii) amounts raised under any note purchase facility;
- (iii) the amount of any liability in respect of leases or hire purchase contracts which would, in accordance with applicable law and generally accepted accounting principles, be treated as finance or capital leases;
- (iv) the amount of any liability in respect of any purchase price for assets or services the payment of which is deferred for a period in excess of 60 days; and
- (v) amounts raised under any other transaction (including, without limitation, any forward sale or purchase agreement) having the commercial effect of a borrowing,

and for the avoidance of doubt "**Indebtedness**" shall be deemed to include any debt or other financing arrangement issued (or intended to be issued) in compliance with the principles of Shariah, whether entered into directly or indirectly by the Issuer or the Guarantor or a member of the Group, as the case may be

"**Permitted Security Interest**" means any Security Interest (i) in respect of any Relevant Indebtedness or Relevant Sukuk Obligation of any member of the Group incurred (a) to finance the ownership, acquisition, development, redevelopment or operation of any asset or (b) to finance or facilitate the receipt of any specified revenues or receivables in respect of which the Person or Persons to whom any such Relevant Indebtedness or Relevant Sukuk Obligation is or may be owed (for the purpose of this definition, the "**Lender**") by such member of the Group (for the purposes of this definition, the "Borrower") has or have no recourse whatsoever to any other member of the Group for the repayment thereof other than (1) recourse to the relevant Borrower for amounts

limited to the cash flow or the net cash flow from such asset, revenues or receivables, as the case may be, and/or (2) recourse to the proceeds of enforcement of any Security Interest (x) given by such Borrower over such asset, revenues or receivables or the income, cash flow or other proceeds deriving therefrom and/or (y) given by any owner of a voting equity interest in a Borrower over such equity interest to secure such Relevant Indebtedness or Relevant Sukuk Obligation; provided, that the extent of such recourse to such Borrower is limited solely to the amount of any recoveries made in respect of such enforcement; or (ii) securing Relevant Indebtedness or Relevant Sukuk Obligations of any Person existing at the time that such Person is acquired by or merged into or consolidated with any member of the Group; provided, however, that such Security Interest was not created in contemplation of such acquisition, merger or consolidation and does not extend to any assets or property of any member of the Group other than that of such Person prior to such acquisition, merger or consolidation, as the case may be.

"**Person**" means any individual, company, corporation, firm, partnership, joint venture, association, organisation, state or agency of a state or other entity, whether or not having separate legal personality.

"Principal Subsidiary" means, in relation to the Issuer or the Guarantor, any Subsidiary not being an Excluded Subsidiary (i) whose total assets represent not less than 10.0 per cent. of the consolidated total assets of the Issuer or the Guarantor (as the case may be) and its Subsidiaries taken as a whole, (ii) whose external revenues are not less than 10.0 per cent. of the consolidated revenues of the Issuer or the Guarantor (as the case may be) and its Subsidiaries taken as a whole, in each case in respect of the immediately preceding sub-paragraphs (i) and (ii), as calculated by reference to the most recent audited consolidated financial statements of the Issuer or the Guarantor (as the case may be) or (iii) to which is transferred all or substantially all of the business, undertaking or assets of a Subsidiary that immediately prior to such transfer is a Principal Subsidiary, whereupon the transferor Subsidiary shall immediately cease to be a Principal Subsidiary and the transferee Subsidiary shall immediately become a Principal Subsidiary, but shall cease to be a Principal Subsidiary under this sub-paragraph (iii) (but without prejudice to the provisions of sub-paragraph (i) or (ii) above) upon publication of its next audited consolidated financial statements. If (i) the Issuer or any other Subsidiary of the Guarantor or the Issuer (as the case may be) shall not in respect of any relevant financial period for whatever reason produce audited accounts or (ii) the Issuer or any other Subsidiary of the Guarantor or the Issuer (as the case may be) shall not have produced at the relevant time for the calculations required pursuant to this definition audited accounts for the same period as the period to which the latest audited consolidated accounts of the Issuer or the Guarantor (as the case may be) and its Subsidiaries relate, then there shall be substituted for the purposes of this definition the management accounts of the Issuer or such Subsidiary (as the case may be) for such period.

A report by the Chief Executive Officer and the Chief Financial Officer (or any person who at any time carries out the equivalent functions of such person (regardless of such person's title)) of the Issuer or the Guarantor, as applicable, that in their opinion a Subsidiary is or was or was not at any particular time or throughout a specified period a Principal Subsidiary shall, in the absence of manifest error, be conclusive and binding on all parties.

"**Relevant Indebtedness**" means any present or future Indebtedness (whether being principal, premium, interest or other amounts) for or in respect of any notes, bonds, debentures, debenture stock, loan stock or other securities which for the time being are, or are intended to be, or are capable of being, quoted, listed or ordinarily dealt in or traded on any stock exchange, over-the-counter or other securities market.

"**Relevant Sukuk Obligation**" means any undertaking or other obligation to pay any money given in connection with the issue of Islamic-compliant certificates, whether or not in return for consideration of any kind, which for the time being are, or are intended to be, or are capable of being, quoted, listed or ordinarily dealt in or traded on any stock exchange, over-the-counter or other securities market.

"**Subsidiary**" means any entity whose financial statements at any time are required by law or in accordance with generally accepted accounting principles to be fully consolidated with those of the Issuer or the Guarantor, as applicable.

"Sukuk Obligation" means any undertaking or other obligation to pay money given in connection with the issue of certificates whether or not in return for consideration of any kind.

5. Interest and other Calculations

(a) Interest on Fixed Rate Notes

Each Fixed Rate Note bears interest on its outstanding nominal amount from and including the Interest Commencement Date at the rate per annum (expressed as a percentage) equal to the Rate of Interest, such interest being payable in arrear on each Interest Payment Date provided that if the Specified Currency is Renminbi and any Interest Payment Date falls on a day which is not a Business Day, the Interest Payment Date will be the next succeeding Business Day unless it would thereby fall in the next calendar month in which event the Interest Payment Date shall be brought forward to the immediately preceding Business Day. The amount of interest payable shall be determined in accordance with Condition 5(g).

(b) Interest on Floating Rate Notes

- (i) Interest Payment Dates: Each Floating Rate Note bears interest on its outstanding nominal amount from and including the Interest Commencement Date at the rate per annum (expressed as a percentage) equal to the Rate of Interest, such interest being payable in arrear on each Interest Payment Date. The amount of interest payable shall be determined in accordance with Condition 5(g). Such Interest Payment Date(s) is/are either shown hereon as Specified Interest Payment Dates or, if no Specified Interest Payment Date(s) is/are shown hereon, Interest Payment Date shall mean each date which falls the number of months or other period shown hereon as the Interest Payment Date, after the Interest Payment Date or, in the case of the first Interest Payment Date, after the Interest Commencement Date.
- (ii) Business Day Convention: If any date referred to in these Conditions that is specified to be subject to adjustment in accordance with a Business Day Convention would otherwise fall on a day that is not a Business Day, then, if the Business Day Convention specified is (A) the Floating Rate Business Day Convention, such date shall be postponed to the next day that is a Business Day unless it would thereby fall into the next calendar month, in which event (x) such date shall be brought forward to the immediately preceding Business Day and (y) each subsequent such date shall be the last Business Day of the month in which such date would have fallen had it not been subject to adjustment, (B) the Following Business Day Convention, such date shall be postponed to the next day that is a Business Day, (C) the Modified Following Business Day Convention, such date shall be postponed to the next day that is a Business Day unless it would thereby fall into the next calendar month, in which event such date shall be brought forward to the immediately preceding Business Day or (D) the Preceding Business Day Convention, such date shall be brought forward to the immediately preceding Business Day.
- (iii) Rate of Interest for Floating Rate Notes: The Rate of Interest in respect of Floating Rate Notes for each Interest Accrual Period shall be determined in the manner specified hereon and the provisions below relating to either ISDA Determination or Screen Rate Determination shall apply, depending upon which is specified hereon.
 - (A) ISDA Determination for Floating Rate Notes

Where ISDA Determination is specified hereon as the manner in which the Rate of Interest is to be determined, the Rate of Interest for each Interest Accrual Period shall be determined by the Calculation Agent as a rate equal to the relevant ISDA Rate. For the purposes of this subparagraph (A), "**ISDA Rate**" for an Interest Accrual Period means a rate equal to the Floating Rate that would be determined by the Calculation Agent under a Swap Transaction under the terms of an agreement incorporating the ISDA Definitions and under which:

- a. the Floating Rate Option is as specified hereon;
- b. the Designated Maturity is a period specified hereon; and
- c. the relevant Reset Date is the first day of that Interest Accrual Period unless otherwise specified hereon.

For the purposes of this sub-paragraph (A), "Floating Rate", "Calculation Agent", "Floating Rate Option", "Designated Maturity", "Reset Date" and "Swap Transaction" have the meanings given to those terms in the ISDA Definitions.

Unless otherwise stated in the applicable Final Terms or (in the case of PD Exempt Instruments) the Pricing Supplement, the Minimum Rate of Interest shall be deemed to be zero.

- (B) Screen Rate Determination for Floating Rate Notes
 - a. Where Screen Rate Determination is specified hereon as the manner in which the Rate of Interest is to be determined, the Rate of Interest for each Interest Accrual Period will, subject as provided below, be either:
 - (1) the offered quotation; or
 - (2) the arithmetic mean of the offered quotations,

(expressed as a percentage rate per annum) for the Reference Rate which appears or appear, as the case may be, on the Relevant Screen Page at the Relevant Time on the Interest Determination Date in question as determined by the Calculation Agent. If five or more of such offered quotations are available on the Relevant Screen Page, the highest (or, if there is more than one such highest quotation, one only of such quotations) and the lowest (or, if there is more than one such lowest quotation, one only of such quotations) shall be disregarded by the Calculation Agent for the purpose of determining the arithmetic mean of such offered quotations.

if the Relevant Screen Page is not available or, if sub-paragraph b. a.(1) applies and no such offered quotation appears on the Relevant Screen Page, or, if sub-paragraph a.(2) applies and fewer than three such offered quotations appear on the Relevant Screen Page, in each case as at the Relevant Time, subject as provided below, the Calculation Agent shall request the principal Relevant Financial Centre office of each of the Reference Banks to provide the Calculation Agent with its offered quotation (expressed as a percentage rate per annum) for the Reference Rate at approximately the Relevant Time on the Interest Determination Date in question. If two or more of the Reference Banks provide the Calculation Agent with such offered quotations, the Rate of Interest for such Interest Accrual Period shall be the arithmetic mean of such offered quotations as determined by the Calculation Agent; and

if paragraph b. above applies and the Calculation Agent determines that fewer than two Reference Banks are providing offered quotations, subject as provided below, the Rate of Interest shall be the arithmetic mean of the rates per annum (expressed as a percentage) as communicated to (and at the request of) the Calculation Agent by the Reference Banks or any two or more of them, at which such banks were offered at the Relevant Time on the relevant Interest Determination Date, deposits in the Specified Currency for a period equal to that which would have been used for the Reference Rate by leading banks in the Relevant Financial Centre interbank market or, if fewer than two of the Reference Banks provide the Calculation Agent with such offered rates, the offered rate for deposits in the Specified Currency for a period equal to that which would have been used for the Reference Rate, or the arithmetic mean of the offered rates for deposits in the Specified Currency for a period equal to that which would have been used for the Reference Rate, at which, the Relevant Time on the relevant Interest Determination Date, any one or more banks (which bank or banks is or are in the opinion of the Issuer suitable for such purpose) informs the Calculation Agent it is quoting to leading banks in the Relevant Financial Centre interbank market provided that, if the Rate of Interest cannot be determined in accordance with the foregoing provisions of this paragraph, the Rate of Interest shall be determined as at the last preceding Interest Determination Date (though substituting, where a different Margin or Maximum or Minimum Rate of Interest is to be applied to the relevant Interest Accrual Period from that which applied to the last preceding Interest Accrual Period, the Margin or Maximum or Minimum Rate of Interest relating to the relevant Interest Accrual Period, in place of the Margin or Maximum or Minimum Rate of Interest relating to that last preceding Interest Accrual Period).

Unless otherwise stated in the applicable Final Terms or (in the case of PD Exempt Instruments) the Pricing Supplement, the Minimum Rate of Interest shall be deemed to be zero.

(c) Linear Interpolation

c.

Where Linear Interpolation is specified hereon as applicable in respect of an Interest Accrual Period, the Rate of Interest for such Interest Accrual Period shall be calculated by the Calculation Agent by straight line linear interpolation by reference to two rates based on the relevant Reference Rate (where Screen Rate Determination is specified hereon as applicable) or the relevant Floating Rate Option (where ISDA Determination is specified hereon as applicable), one of which shall be determined as if the Applicable Maturity were the period of time for which rates are available next shorter than the length of the relevant Interest Accrual Period and the other of which shall be determined as if the Applicable Maturity were the period of time for which rates are available next longer than the length of the relevant Interest Accrual Period; provided, however, that if there is no rate available for the period of time next shorter or, as the case may be, next longer, then the Calculation Agent shall determine such rate at such time and by reference to such sources as it determines appropriate.

"**Applicable Maturity**" means: (a) in relation to Screen Rate Determination, the period of time designated in the Reference Rate, and (b) in relation to ISDA Determination, the Designated Maturity.

(d) Zero Coupon Notes

Where a Note the Interest Basis of which is specified to be Zero Coupon is repayable prior to the Maturity Date and is not paid when due, the amount due and payable prior to the Maturity Date shall be the Early Redemption Amount of such Note. As from the Maturity Date, the Rate of Interest for any overdue principal of such a Note shall be a rate per annum (expressed as a percentage) equal to the Amortisation Yield (as described in Condition 6(b)(i)).

(e) Accrual of Interest

Interest shall cease to accrue on each Note on the due date for redemption unless, upon due presentation, payment is improperly withheld or refused, in which event interest shall continue to accrue (both before and after judgment) at the Rate of Interest in the manner provided in this Condition 5 to the Relevant Date (as defined in Condition 8).

(f) Margin, Maximum/Minimum Rates of Interest and Redemption Amounts and Rounding

- (i) If any Margin is specified hereon (either (x) generally, or (y) in relation to one or more Interest Accrual Periods), an adjustment shall be made to all Rates of Interest, in the case of (x), or the Rates of Interest for the specified Interest Accrual Periods, in the case of (y), calculated in accordance with (b) above by adding (if a positive number) or subtracting the absolute value (if a negative number) of such Margin subject always to the next paragraph.
- (ii) If any Maximum or Minimum Rate of Interest or Redemption Amount is specified hereon, then any Rate of Interest or Redemption Amount shall be subject to such maximum or minimum, as the case may be.
- (iii) For the purposes of any calculations required pursuant to these Conditions (unless otherwise specified), (x) all percentages resulting from such calculations shall be rounded, if necessary, to the nearest one hundred-thousandth of a percentage point (with 0.000005 of a percentage point being rounded up), (y) all figures shall be rounded to seven significant figures (provided that, if the eighth significant figure is a five or greater, the seventh significant figure shall be rounded up) and (z) all currency amounts that fall due and payable shall be rounded to the nearest unit of such currency (with half a unit being rounded up), save in the case of yen, which shall be rounded down to the nearest yen. For these purposes "unit" means the lowest amount of such currency that is available as legal tender in the country of such currency.

(g) Calculations

The amount of interest payable per Calculation Amount in respect of any Note for any Interest Accrual Period shall be equal to the product of the Rate of Interest, the Calculation Amount specified hereon, and the Day Count Fraction for such Interest Accrual Period, unless an Interest Amount is applicable to such Interest Accrual Period, in which case the amount of interest payable per Calculation Amount in respect of such Note for such Interest Accrual Period shall equal such Interest Amount. Where any Interest Period comprises two or more Interest Accrual Periods, the amount of interest payable per Calculation Amount in respect of such Interest Period shall be the sum of the Interest Amounts payable in respect of each of those Interest Accrual Periods. In respect of any other period for which interest is required to be calculated, the provisions above shall apply save that the Day Count Fraction shall be for the period for which interest is required to be calculated.

(h) Determination and Publication of Rates of Interest, Interest Amounts, Final Redemption Amounts, Early Redemption Amounts and Optional Redemption Amounts

The Calculation Agent shall, as soon as practicable on such date as the Calculation Agent may be required to calculate any rate or amount, obtain any quotation or make any determination or calculation, determine such rate and calculate the Interest Amounts for the relevant Interest Accrual Period, calculate the Final Redemption Amount, Early Redemption Amount or Optional Redemption Amount, obtain such quotation or make such determination or calculation, as the case may be, and cause the Rate of Interest and the Interest Amounts for each Interest Accrual Period and the relevant Interest Payment Date and, if required to be calculated, the Final Redemption Amount, Early Redemption Amount or Optional Redemption Amount to be notified to the Fiscal Agent, the Issuer, each of the Paying Agents, the Noteholders, any other Calculation Agent appointed in respect of the Notes that is to make a further calculation upon receipt of such information and, if the Notes are listed on a stock exchange and the rules of such exchange or other relevant authority so require, such exchange or other relevant authority as soon as possible after their determination but in no event later than (i) the commencement of the relevant Interest Period, if determined prior to such time, in the case of notification to such exchange of a Rate of Interest and Interest Amount, or (ii) in all other cases, the fourth Business Day after such determination. Where any Interest Payment Date or Interest Period Date is subject to adjustment pursuant to Condition 5(b)(ii), the Interest Amounts and the Interest Payment Date so published may subsequently be amended (or appropriate alternative arrangements made by way of adjustment) without notice in the event of an extension or shortening of the Interest Period. If the Notes become due and payable under Condition 10, the accrued interest and the Rate of Interest payable in respect of the Notes shall nevertheless continue to be calculated as previously in accordance with this Condition but no publication of the Rate of Interest or the Interest Amount so calculated need be made. The determination of any rate or amount, the obtaining of each quotation and the making of each determination or calculation by the Calculation Agent(s) shall (in the absence of manifest error) be final and binding upon all parties.

(i) **Definitions**

In these Conditions, unless the context otherwise requires, the following defined terms shall have the meanings set out below:

"Business Day" means:

- (1) in the case of a currency other than euro and Renminbi, a day (other than a Saturday or Sunday) on which commercial banks and foreign exchange markets settle payments in the principal financial centre for such currency and/or
- (2) in the case of euro, a day on which the TARGET System is operating (a "TARGET Business Day");
- (3) in the case of Renminbi, a day (other than a Saturday, Sunday or public holiday) on which commercial banks in Hong Kong are generally open for business and settlement of Renminbi payments in Hong Kong; and/or
- (4) in the case of a currency and/or one or more Business Centres, a day (other than a Saturday or a Sunday) on which commercial banks and foreign exchange markets settle payments in such currency in the Business Centre(s) or, if no currency is indicated, generally in each of the Business Centres.

"**Day Count Fraction**" means, in respect of the calculation of an amount of interest on any Note for any period of time (from and including the first day of such period to but excluding the last) (whether or not constituting an Interest Period or an Interest Accrual Period, the "**Calculation Period**"):

(1) if "Actual/Actual" or "Actual/Actual – ISDA" is specified hereon, the actual number of days in the Calculation Period divided by 365 (or, if any portion of that Calculation Period falls in a leap year, the sum of (A) the actual number of days in that portion of the Calculation Period falling in a leap year divided by 366 and (B) the actual number of days in that portion of the Calculation Period falling in a non-leap year divided by 365);

- (2) if "Actual/365 (Fixed)" is specified hereon, the actual number of days in the Calculation Period divided by 365;
- (3) if "Actual/360" is specified hereon, the actual number of days in the Calculation Period divided by 360;
- (4) if "Actual 365 (Sterling)" is specified hereon, the actual number of days in the Calculation Period divided by 365 or, in the case of an Interest Payment Date falling in a leap year, 366;
- (5) if "**30/360**", "**360/360**" or "**Bond Basis**" is specified hereon, the number of days in the Calculation Period divided by 360, calculated on a formula basis as follows:

Day Count Fraction =
$$\frac{[360 \times (Y_2 - Y_1)] + [30 \times (M_2 - M_1)] + (D_2 - D_1)}{360}$$

where:

- "Y₁" is the year, expressed as a number, in which the first day of the Calculation Period falls;
- "Y₂" is the year, expressed as a number, in which the day immediately following the last day included in the Calculation Period falls;
- "M₁" is the calendar month, expressed as a number, in which the first day of the Calculation Period falls;
- "M₂" is the calendar month, expressed as a number, in which the day immediately following the last day included in the Calculation Period falls;
- "D₁" is the first calendar day, expressed as a number, of the Calculation Period, unless such number would be 31, in which case D1 will be 30; and
- "D₂" is the calendar day, expressed as a number, immediately following the last day included in the Calculation Period, unless such number would be 31 and D1 is greater than 29, in which case D2 will be 30;
- (6) if "**30E/360**" or "**Eurobond Basis**" is specified hereon, the number of days in the Calculation Period divided by 360, calculated on a formula basis as follows:

Day Count Fraction =
$$\frac{[360 \times (Y_2 - Y_1)] + [30 \times (M_2 - M_1)] + (D_2 - D_1)}{360}$$

where:

- "Y₁" is the year, expressed as a number, in which the first day of the Calculation Period falls;
- "Y₂" is the year, expressed as a number, in which the day immediately following the last day included in the Calculation Period falls;
- " M_1 " is the calendar month, expressed as a number, in which the first day of the Calculation Period falls;
- " M_2 " is the calendar month, expressed as a number, in which the day immediately following the last day included in the Calculation Period falls;

- "D₁" is the first calendar day, expressed as a number, of the Calculation Period, unless such number would be 31, in which case D1 will be 30; and
- "D₂" is the calendar day, expressed as a number, immediately following the last day included in the Calculation Period, unless such number would be 31, in which case D2 will be 30;
- (7) if "**30E/360 (ISDA**)" is specified hereon, the number of days in the Calculation Period divided by 360, calculated on a formula basis as follows:

Day Count Fraction =
$$\frac{[360 \times (Y_2 - Y_1)] + [30 \times (M_2 - M_1)] + (D_2 - D_1)}{360}$$

where:

- " Y_1 " is the year, expressed as a number, in which the first day of the Calculation Period falls;
- "Y₂" is the year, expressed as a number, in which the day immediately following the last day included in the Calculation Period falls;
- "M₁" is the calendar month, expressed as a number, in which the first day of the Calculation Period falls;
- " M_2 " is the calendar month, expressed as a number, in which the day immediately following the last day included in the Calculation Period falls;
- "D₁" is the first calendar day, expressed as a number, of the Calculation Period, unless (i) that day is the last day of February or (ii) such number would be 31, in which case D₁ will be 30; and
- " D_2 " is the calendar day, expressed as a number, immediately following the last day included in the Calculation Period, unless (i) that day is the last day of February but not the Maturity Date or (ii) such number would be 31, in which case D_2 will be 30; and

(8) if "Actual/Actual-ICMA" is specified hereon,

- (i) if the Calculation Period is equal to or shorter than the Determination Period during which it falls, the number of days in the Calculation Period divided by the product of (x) the number of days in such Determination Period and (y) the number of Determination Periods normally ending in any year; and
- (ii) if the Calculation Period is longer than one Determination Period, the sum of:
 - (x) the number of days in such Calculation Period falling in the Determination Period in which it begins divided by the product of (1) the number of days in such Determination Period and (2) the number of Determination Periods normally ending in any year; and
 - (y) the number of days in such Calculation Period falling in the next Determination Period divided by the product of (1) the number of days in such Determination Period and (2) the number of Determination Periods normally ending in any year,

where:

"**Determination Period**" means the period from and including a Determination Date in any year to but excluding the next Determination Date.

"Determination Date" means the date(s) specified as such hereon or, if none is so specified, the Interest Payment Date(s).

"**Euro-zone**" means the region comprising member states of the European Union that adopt the single currency in accordance with the Treaty on the Functioning of the European Union, as amended.

"Interest Accrual Period" means the period beginning on and including the Interest Commencement Date and ending on but excluding the first Interest Period Date and each successive period beginning on and including an Interest Period Date and ending on but excluding the next succeeding Interest Period Date.

"Interest Amount" means:

- (1) in respect of an Interest Accrual Period, the amount of interest payable per Calculation Amount for that Interest Accrual Period and which, in the case of Fixed Rate Notes, and unless otherwise specified hereon, shall mean the Fixed Coupon Amount or Broken Amount specified hereon as being payable on the Interest Payment Date ending the Interest Period of which such Interest Accrual Period forms part provided that if the Specified Currency is Renminbi, the Fixed Coupon Amount shall be calculated by multiplying the product of the Rate of Interest and the Calculation Amount by the Day Count Fraction and rounding the resultant figure to the nearest CNY0.01 (CNY0.005 being rounded upwards); and
- (2) in respect of any other period, the amount of interest payable per Calculation Amount for that period "**Interest Commencement Date**" means the Issue Date or such other date as may be specified hereon.

"Interest Determination Date" means, with respect to a Rate of Interest and Interest Accrual Period, the date specified as such hereon or, if none is so specified, (i) the first day of such Interest Accrual Period if the Specified Currency is Sterling or Renminbi other than where the Specified Currency is Renminbi and the Reference Rate is CNH HIBOR or (ii) the day falling two Business Days in London for the Specified Currency prior to the first day of such Interest Accrual Period if the Specified Currency is neither Sterling nor euro nor Renminbi or (iii) the day falling two TARGET Business Days prior to the first day of such Interest Accrual Period if the Specified Currency is euro or (iv) the day falling two Business Days in Hong Kong prior to the first day of such Interest Accrual Period if the Reference Rate is CNH HIBOR.

"Interest Period" means the period beginning on and including the Interest Commencement Date and ending on but excluding the first Interest Payment Date and each successive period beginning on and including an Interest Payment Date and ending on but excluding the next succeeding Interest Payment Date unless otherwise specified hereon.

"Interest Period Date" means each Interest Payment Date unless otherwise specified hereon.

"ISDA Definitions" means the 2006 ISDA Definitions, as published by the International Swaps and Derivatives Association, Inc., unless otherwise specified hereon.

"**Rate of Interest**" means the rate of interest payable from time to time in respect of this Note and that is either specified or calculated in accordance with the provisions hereon.

"**Reference Banks**" means four major banks selected by the Calculation Agent in the interbank market that is most closely connected with the Reference Rate.

"**Reference Rate**" means one of the following benchmark rates (as specified in the relevant Final Terms) in respect of the currency and period specified in the relevant Final Terms:

- (i) LIBOR;
- (ii) EURIBOR;
- (iii) KIBOR;
- (iv) SHIBOR;
- (v) HIBOR;
- (vi) CNH HIBOR;
- (vii) KLIBOR;
- (viii) TRLIBOR or TRYLIBOR;
- (ix) SIBOR;
- (x) EIBOR;
- (xi) TIBOR;
- (xii) SAIBOR;
- (xiii) BBSW;
- (xiv) CHF LIBOR;
- (xv) GBP LIBOR;
- (xvi) CAD LIBOR;
- (xvii) NZD LIBOR;
- (xviii) DKK LIBOR;
- (xix) SEK LIBOR;
- (xx) AUD LIBOR;
- (xxi) JPY LIBOR;
- (xxii) MIBOR;
- (xxiii) PRIBOR;
- (xxiv) LIBID; or
- (xxv) LIMEAN.

"Relevant Financial Centre" means the financial centre specified as such hereon.

"**Relevant Screen Page**" means such page, section, caption, column or other part of a particular information service as may be specified hereon (or any successor or replacement page, section, caption, column or other part of a particular information service).

"Relevant Time" means the time specified as such hereon.

"**Specified Currency**" means the currency specified as such hereon or, if none is specified, the currency in which the Notes are denominated.

"TARGET System" means the Trans-European Automated Real-Time Gross Settlement Express Transfer (known as TARGET2) System which was launched on 19 November 2007 or any successor thereto.

(j) Calculation Agent

The Issuer shall procure that there shall at all times be one or more Calculation Agents if provision is made for them hereon and for so long as any Note is outstanding (as defined in the Agency Agreement). Where more than one Calculation Agent is appointed in respect of the Notes, references in these Conditions to the Calculation Agent shall be construed as each Calculation Agent performing its respective duties under the Conditions. If the Calculation Agent is unable or unwilling to act as such or if the Calculation Agent fails duly to establish the Rate of Interest for an Interest Accrual Period or to calculate any Interest Amount, Final Redemption Amount, Early Redemption Amount or Optional Redemption Amount, as the case may be, or to comply with any other requirement, the Issuer shall appoint a leading bank or financial institution engaged in the interbank market (or, if appropriate, money, swap or over-the-counter index options market) that is most closely connected with the calculation or determination to be made by the Calculation Agent (acting through its principal London office or any other office actively involved in such market) to act as such in its place. The Calculation Agent may not resign its duties without a successor having been appointed as aforesaid.

6. Redemption, Purchase and Options

(a) **Final Redemption**

Unless previously redeemed, purchased and cancelled as provided below, each Note shall be finally redeemed on the Maturity Date specified hereon at its Final Redemption Amount (which, unless otherwise provided, is its nominal amount). In the case of Fixed Rate Notes where the Specified Currency is Renminbi, if the Maturity Date falls on a day which is not a Business Day, the Maturity Date will be the next succeeding Business Day unless it would thereby fall in the next calendar month in which event the Maturity Date shall be brought forward to the immediately preceding Business Day.

(b) **Early Redemption**

Zero Coupon Notes:

- (i) The Early Redemption Amount payable in respect of any Zero Coupon Note shall be the Amortised Face Amount (calculated as provided below) of such Note upon redemption of such Note pursuant to Condition 6(c), Condition 6(d) or Condition 6(e) or upon it becoming due and payable as provided in Condition 10 unless otherwise specified hereon.
- (ii) Subject to the provisions of sub-paragraph (iii) below, the Amortised Face Amount of any such Note shall be the scheduled Final Redemption Amount of such Note on the Maturity Date discounted at a rate per annum (expressed as a percentage) equal to the Amortisation Yield (which, if none is shown hereon, shall be such rate as would produce an Amortised Face Amount equal to the issue price of the Notes if they were discounted back to their issue price on the Issue Date) compounded annually.
- (iii) If the Early Redemption Amount payable in respect of any such Note upon its redemption pursuant to Condition 6(c), Condition 6(d) or Condition 6(e) or upon it becoming due and payable as provided in Condition 10 is not paid when due, the

Early Redemption Amount due and payable in respect of such Note shall be the Amortised Face Amount of such Note as defined in sub-paragraph (ii) above, except that such sub-paragraph shall have effect as though the date on which the Note becomes due and payable were the Relevant Date. The calculation of the Amortised Face Amount in accordance with this sub-paragraph shall continue to be made (both before and after judgment) until the Relevant Date, unless the Relevant Date falls on or after the Maturity Date, in which case the amount due and payable shall be the scheduled Final Redemption Amount of such Note on the Maturity Date together with any interest that may accrue in accordance with Condition 5(c).

Where such calculation is to be made for a period of less than one year, it shall be made on the basis of the Day Count Fraction shown hereon.

Other Notes: The Early Redemption Amount payable in respect of any Note (other than Notes described in (i) above), upon redemption of such Note pursuant to Condition 6(c), Condition 6(d) or Condition 6(e) or upon it becoming due and payable as provided in Condition 10, shall be the Final Redemption Amount unless otherwise specified hereon.

(c) **Redemption for Taxation Reasons**

The Notes may be redeemed at the option of the Issuer in whole, but not in part, (but subject to consent, in the case of Subordinated Notes, having been obtained from the Central Bank of the State of Qatar (the "Regulator", which expression shall include any successor thereto as the relevant regulator of banks in the State of Qatar, where required) on any Interest Payment Date (if this Note is a Floating Rate Note) or, at any time, (if this Note is not a Floating Rate Note), on giving not less than 30 nor more than 60 days' notice to the Noteholders (which notice shall be irrevocable), at their Early Redemption Amount (as described in Condition 6(b) above) (together with interest accrued to the date fixed for redemption), if (i) the Issuer (or, if the Senior Guarantee in the case of Senior Notes, or the Subordinated Guarantee, in the case of Subordinated Notes, were called, the Guarantor) has or will become obliged to pay additional amounts as provided or referred to in Condition 8 as a result of any change in, or amendment to, the laws or regulations of the Cayman Islands (in the case of payment by the Issuer) or the State of Qatar (in the case of payment by the Guarantor) or, in each case, any political subdivision or any authority thereof or therein having power to tax, or any change in the application or official interpretation of such laws or regulations, which change or amendment becomes effective on or after the date on which agreement is reached to issue the first Tranche of the Notes (save in each case where such additional amounts are payable under the Income Tax Law No. (21) of 2009 of the State of Qatar and/or The Executive Regulations issued in September 2011 thereunder, in each case as originally enacted), and (ii) such obligation cannot be avoided by the Issuer (or the Guarantor, as the case may be) taking reasonable measures available to it, provided that no such notice of redemption shall be given earlier than 90 days prior to the earliest date on which the Issuer (or the Guarantor, as the case may be) would be obliged to pay such additional amounts were a payment in respect of the Notes (or either Guarantee, as the case may be) then due. Prior to the publication of any notice of redemption pursuant to this Condition 6(c), the Issuer shall deliver to the Fiscal Agent a certificate signed by two Directors of the Issuer (or the Guarantor, as the case may be) stating that the Issuer is entitled to effect such redemption and setting forth a statement of facts showing that the conditions precedent to the right of the Issuer so to redeem have occurred, and an opinion of independent legal advisers of recognised standing to the effect that the Issuer (or the Guarantor, as the case may be) has or will become obliged to pay such additional amounts as a result of such change or amendment.

(d) **Redemption at the Option of the Issuer**

If Call Option is specified hereon, the Issuer may, on giving not less than 15 nor more than 30 days' irrevocable notice to the Noteholders (or such other notice period as may be specified hereon) redeem, all or, if so provided, some, of the Notes on any Optional Redemption Date. Any such redemption of Notes shall be at their Optional Redemption

Amount specified hereon (which may be the Early Redemption Amount (as described in Condition 6(b) above), together with interest accrued to the date fixed for redemption. Any such redemption or exercise must relate to Notes of a nominal amount at least equal to the Minimum Redemption Amount to be redeemed specified hereon and no greater than the Maximum Redemption Amount to be redeemed specified hereon.

All Notes in respect of which any such notice is given shall be redeemed on the date specified in such notice in accordance with this Condition.

In the case of a partial redemption the notice to Noteholders shall also contain the certificate numbers of the Bearer Notes, or in the case of Registered Notes shall specify the nominal amount of Registered Notes drawn and the holder(s) of such Registered Notes, to be redeemed, which shall have been drawn in such place and in such manner as may be fair and reasonable in the circumstances, taking account of prevailing market practices, subject to compliance with any applicable laws and stock exchange or other relevant authority requirements.

(e) **Redemption at the Option of Noteholders**

(A) If Put Option is specified hereon, the Issuer shall, at the option of the holder of any such Note, upon the holder of such Note giving not less than 15 nor more than 30 days' notice to the Issuer (or such other notice period as may be specified hereon) redeem such Note on the Optional Redemption Date(s) at its Optional Redemption Amount specified hereon (which may be the Early Redemption Amount (as described in Condition 6(b) above)), together with interest accrued to the date fixed for redemption.

To exercise such option the holder must deposit (in the case of Bearer Notes) such Note (together with all unmatured Coupons and unexchanged Talons) with any Paying Agent or (in the case of Registered Notes) the Certificate representing such Note(s) with the Registrar or any Transfer Agent at its specified office, together with a duly completed option exercise notice ("**Exercise Notice**") in the form obtainable from any Paying Agent, the Registrar or any Transfer Agent (as applicable) within the notice period. No Note or Certificate so deposited and option exercised may be withdrawn (except as provided in the Agency Agreement) without the prior consent of the Issuer.

(B) If Change of Control Put Event is specified hereon and a Change of Control Put Event occurs, the holder of any such Note will have the option (a "Change of Control Put Option") (unless prior to the giving of the relevant Change of Control Put Event Notice (as defined below) the Issuer has given notice of redemption under Conditions 6(c) or 6(d) above) to require the Issuer to redeem or, at the Issuer's option, purchase (or procure the purchase of) that Note on the Change of Control Put Date (as defined below) at its principal amount together with interest accrued to (but excluding) the Change of Control Put Date.

A "**Change of Control Put Event**" will be deemed to occur if at any time the Government of the State of Qatar ceases to own, directly or indirectly, through the Qatar Investment Authority or otherwise 50.0 per cent. of the issued share capital of the Guarantor.

Promptly upon the Issuer becoming aware that a Change of Control Put Event has occurred, the Issuer shall give notice (a "**Change of Control Put Event Notice**") to the Noteholders in accordance with Condition 14 specifying the nature of the Change of Control Put Event and the procedure for exercising the Change of Control Put Option.

To exercise the Change of Control Put Option, the holder of a Bearer Note must deliver such Note to the specified office of any Paying Agent at any time during normal business hours of such Paying Agent falling within the period (the

"Change of Control Put Period") of 30 days after a Change of Control Put Event Notice is given, accompanied by a duly signed and completed notice of exercise in the form (for the time being current) obtainable from the specified office of any Paying Agent (a "Change of Control Put Notice"). The Note should be delivered together with all Coupons appertaining thereto maturing after the date which is seven Business Days after the expiration of the Change of Control Put Period (the "Change of Control Put Date"), failing which the Paying Agent will require payment from or on behalf of the Noteholder of an amount equal to the face value of any missing such Coupon. Any amount so paid will be reimbursed to the Noteholder against presentation and surrender of the relevant missing Coupon (or any replacement therefore issued pursuant to Condition 12) at any time after such payment, but before the expiry of the period of five years from the date on which such Coupon would have become due, but not thereafter. The Paying Agent to which such Note and Change of Control Put Notice are delivered will issue to the Noteholder concerned a non-transferable receipt in respect of the Note so delivered. Payment in respect of any Note so delivered will be made, if the holder duly specified a bank account in the Change of Control Put Notice to which payment is to be made, on the Change of Control Put Date by transfer to that bank account and, in every other case, on or after the Change of Control Put Date against presentation and surrender or (as the case may be) endorsement of such receipt at the specified office of any Paying Agent. A Change of Control Put Notice, once given, shall be irrevocable. For the purposes of these Conditions, receipts issued pursuant to this Condition 6(e) shall be treated as if they were Notes.

To exercise the Change of Control Put Option, the holder of a Registered Note must deposit the Certificate evidencing such Note(s) with the Registrar or any Transfer Agent at its specified office, together with a duly signed and completed Change of Control Put Notice obtainable from the Registrar or any Transfer Agent within the Change of Control Put Period. No Certificate so deposited and option so exercised may be withdrawn without the prior consent of the Issuer. Payment in respect of any Certificate so deposited will be made, if the holder duly specified a bank account in the Change of Control Put Notice to which payment is to be made, on the Change of Control Put Date by transfer to that bank account and, in every other case, by cheque drawn on a Bank and mailed to the holder (or to the first named of joint holders) of such Note at its address appearing in the Register.

The Issuer shall redeem or purchase (or procure the purchase of) the relevant Notes on the Change of Control Put Date unless previously redeemed (or purchased) and cancelled.

(f) **Purchases**

Each of the Issuer, the Guarantor and their Subsidiaries as defined in the Agency Agreement (with the consent of the Regulator in the case of Subordinated Notes) may at any time purchase Notes (provided that all unmatured Coupons and unexchanged Talons relating thereto are attached thereto or surrendered therewith) in the open market or otherwise at any price and such Notes may be held, resold or, at the option of the Issuer or the Guarantor or any of their respective Subsidiaries, as the case may be, surrendered to the Paying Agent for cancellation.

(g) Cancellation

All Notes purchased by or on behalf of the Issuer, the Guarantor or any of their Subsidiaries may be surrendered for cancellation, in the case of Bearer Notes, by surrendering each such Note together with all unmatured Coupons and all unexchanged Talons to the Fiscal Agent and, in the case of Registered Notes, by surrendering the Certificate representing such Notes to the Registrar and, in each case, if so surrendered, shall, together with all Notes redeemed by the Issuer, be cancelled forthwith (together with all unmatured Coupons and unexchanged Talons attached thereto or surrendered therewith). Any Notes so surrendered for cancellation may not be reissued or resold and the obligations of the Issuer and the Guarantor in respect of any such Notes shall be discharged. Notes so purchased, if not surrendered for cancellation, may also be held to maturity or resold in the open market or otherwise.

7. Payments and Talons

- (a) **Bearer Notes:** Payments of principal and interest in respect of Bearer Notes shall, subject as mentioned below, be made against presentation and surrender of the relevant Notes (in the case of all payments of principal and, in the case of interest, as specified in Condition 7(f)(v)) or Coupons (in the case of interest, save as specified in Condition 7(f)(v)), as the case may be:
 - (i) in the case of a currency other than Renminbi, at the specified office of any Paying Agent outside the United States by a cheque payable in the relevant currency drawn on, or, at the option of the holder, by transfer to an account denominated in such currency with, a Bank.
 - (ii) in the case of Renminbi, by transfer to a Renminbi account maintained by or on behalf of the Noteholder with a bank in Hong Kong.

In this Condition 7(a), "**Bank**" means a bank in the principal financial centre for such currency or, in the case of euro, in a city in which banks have access to the TARGET System.

(b) **Registered Notes**

- Payments of principal in respect of Registered Notes shall be made against presentation and surrender of the relevant Certificates at the specified office of any of the Transfer Agents or of the Registrar and in the manner provided in paragraph (ii) below.
- (ii) Interest on Registered Notes shall be paid to the person shown on the Register at the close of business on the fifth (in the case of Renminbi) and fifteenth (in the case of a currency other than Renminbi) day before the due date for payment thereof (the "**Record Date**"). Payments of interest on each Registered Note shall be made:

(x) in the case of a currency other than Renminbi, in the relevant currency by cheque drawn on a Bank and mailed to the holder (or to the first-named of joint holders) of such Note at its address appearing in the Register. Upon application by the holder to the specified office of the Registrar or any Transfer Agent before the Record Date, such payment of interest may be made by transfer to an account in the relevant currency maintained by the payee with a Bank; and

(y) in the case of Renminbi, by transfer to the registered account of the Noteholder.

In this Condition 7(b)(ii), "**registered account**" means the Renminbi account maintained by or on behalf of the Noteholder with a bank in Hong Kong, details of which appear on the Register at the close of business on the fifth business day before the due date for payment.

(c) **Payments in the United States**

Notwithstanding the foregoing, if any Bearer Notes are denominated in U.S. dollars, payments in respect thereof may be made at the specified office of any Paying Agent in New York City in the same manner as aforesaid if (i) the Issuer shall have appointed Paying Agents with specified offices outside the United States with the reasonable expectation that such Paying Agents would be able to make payment of the amounts on the Notes in the manner provided above when due, (ii) payment in full of such amounts at all such offices is illegal or effectively precluded by exchange controls or other similar

restrictions on payment or receipt of such amounts and (iii) such payment is then permitted by United States law, without involving, in the opinion of the Issuer, any adverse tax consequence to the Issuer.

(d) Payments Subject to Fiscal Laws

All payments are subject in all cases to any applicable fiscal or other laws, regulations and directives, in the place of payment or other laws to which the Issuer or the Guarantor or their agents agree to be subject, but without prejudice to the provisions of Condition 8. No commission or expenses shall be charged to the Noteholders or Couponholders in respect of such payments.

(e) **Appointment of Agents**

The Fiscal Agent, the Paying Agents, the Registrar, the Transfer Agents and the Calculation Agent initially appointed by the Issuer and the Guarantor and their respective specified offices are listed below. The Fiscal Agent, the Paying Agents, the Registrar, Transfer Agents and the Calculation Agent(s) act solely as agents of the Issuer and the Guarantor and do not assume any obligation or relationship of agency or trust for or with any Noteholder or Couponholder. The Issuer and the Guarantor reserves the right at any time to vary or terminate the appointment of the Fiscal Agent, any other Paying Agent, the Registrar, any Transfer Agent or the Calculation Agent(s) and to appoint additional or other Paying Agents or Transfer Agents, provided that the Issuer shall at all times maintain (i) a Fiscal Agent, (ii) a Registrar in relation to Registered Notes, (iii) a Transfer Agent in relation to Registered Notes, (iv) one or more Calculation Agent(s) where the Conditions so require and (v) such other agents as may be required by any other stock exchange on which the Notes may be listed.

In addition, the Issuer and the Guarantor shall forthwith appoint a Paying Agent in New York City in respect of any Bearer Notes denominated in U.S. dollars in the circumstances described in paragraph (c) above.

Notice of any such change or any change of any specified office shall promptly be given to the Noteholders.

(f) Unmatured Coupons and unexchanged Talons

- (i) Upon the due date for redemption of Bearer Notes which comprise Fixed Rate Notes, those Notes should be surrendered for payment together with all unmatured Coupons (if any) relating thereto, failing which an amount equal to the face value of each missing unmatured Coupon (or, in the case of payment not being made in full, that proportion of the amount of such missing unmatured Coupon that the sum of principal so paid bears to the total principal due) shall be deducted from the Final Redemption Amount, Early Redemption Amount or Optional Redemption Amount, as the case may be, due for payment. Any amount so deducted shall be paid in the manner mentioned above against surrender of such missing Coupon within a period of 10 years from the Relevant Date for the payment of such principal (whether or not such Coupon has become void pursuant to Condition 9).
- (ii) Upon the due date for redemption of any Bearer Note comprising a Floating Rate Note, unmatured Coupons relating to such Note (whether or not attached) shall become void and no payment shall be made in respect of them.
- (iii) Upon the due date for redemption of any Bearer Note, any unexchanged Talon relating to such Note (whether or not attached) shall become void and no Coupon shall be delivered in respect of such Talon.
- (iv) Where any Bearer Note that provides that the relative unmatured Coupons are to become void upon the due date for redemption of those Notes is presented for

redemption without all unmatured Coupons, and where any Bearer Note is presented for redemption without any unexchanged Talon relating to it, redemption shall be made only against the provision of such indemnity as the Issuer may require.

(v) If the due date for redemption of any Note is not a due date for payment of interest, interest accrued from the preceding due date for payment of interest or the Interest Commencement Date, as the case may be, shall only be payable against presentation (and surrender if appropriate) of the relevant Bearer Note or Certificate representing it, as the case may be. Interest accrued on a Note that only bears interest after its Maturity Date shall be payable on redemption of such Note against presentation of the relevant Note or Certificate representing it, as the case may be.

(g) Talons

On or after the Interest Payment Date for the final Coupon forming part of a Coupon sheet issued in respect of any Bearer Note, the Talon forming part of such Coupon sheet may be surrendered at the specified office of the Fiscal Agent in exchange for a further Coupon sheet (and if necessary another Talon for a further Coupon sheet) (but excluding any Coupons that may have become void pursuant to Condition 9).

(h) Non-Business Days

If any date for payment in respect of any Note or Coupon is not a business day, the holder shall not be entitled to payment until the next following business day nor to any interest or other sum in respect of such postponed payment. In this paragraph, "**business day**" means a day (other than a Saturday or a Sunday) on which banks and foreign exchange markets are open for business in the relevant place of presentation, in such jurisdictions as shall be specified as "**Financial Centres**" hereon and:

- (i) (in the case of a payment in a currency other than euro and Renminbi) where payment is to be made by transfer to an account maintained with a bank in the relevant currency, on which foreign exchange transactions may be carried on in the relevant currency in the principal financial centre of the country of such currency; or
- (ii) (in the case of a payment in euro) which is a TARGET Business Day; or
- (iii) (in the case of a payment in Renminbi) on which banks and foreign exchange markets are open for business and settlement of Renminbi payments in Hong Kong.

8. Taxation

All payments of principal and interest by or on behalf of the Issuer or the Guarantor in respect of the Notes and the Coupons or under the Senior Guarantee and the Subordinated Guarantee shall be made free and clear of, and without withholding or deduction for, any taxes, duties, assessments or governmental charges of whatever nature imposed, levied, collected, withheld or assessed by the Cayman Islands or the State of Qatar or any authority therein or thereof having power to tax, unless such withholding or deduction is required by law. In that event, the Issuer or, as the case may be, the Guarantor shall pay such additional amounts as shall result in receipt by the Noteholders and the Couponholders of such amounts as would have been received by them had no such withholding or deduction been required, except that no such additional amounts shall be payable with respect to any Note or Coupon:

(a) *Other connection*: to, or to a third-party on behalf of, a holder who is liable to such taxes, duties, assessments or governmental charges in respect of such Note or Coupon by reason of his having some connection with the Cayman Islands or, in the case of payments by the Guarantor, the State of Qatar other than the mere holding of the Note or Coupon; or

(b) *Presentation more than 30 days after the Relevant Date*: presented (or in respect of which the Certificate representing it is presented) for payment more than 30 days after the Relevant Date except to the extent that the holder of it would have been entitled to such additional amounts on presenting it for payment on the thirtieth such day.

As used in these Conditions, "**Relevant Date**" in respect of any Note or Coupon means the date on which payment in respect of it first becomes due or (if any amount of the money payable is improperly withheld or refused) the date on which payment in full of the amount outstanding is made or (if earlier) the date seven days after that on which notice is duly given to the Noteholders that, upon further presentation of the Note (or relative Certificate) or Coupon being made in accordance with the Conditions, such payment will be made, provided that payment is in fact made upon such presentation. References in these Conditions to (i) "**principal**" shall be deemed to include any premium payable in respect of the Notes, Final Redemption Amounts, Early Redemption Amounts, Optional Redemption Amounts, Amortised Face Amounts and all other amounts in the nature of principal payable pursuant to Condition 6 or any amendment or supplement to it, (ii) "**interest**" shall be deemed to include all Interest Amounts and all other amounts payable pursuant to Condition 5 or any amendment or supplement to it and (iii) "**principal**" and/or "**interest**" shall be deemed to include all amounts that may be payable under this Condition.

9. **Prescription**

Claims against the Issuer and/or the Guarantor for payment in respect of the Notes and Coupons (which for this purpose shall not include Talons) shall be prescribed and become void unless made within 10 years (in the case of principal) or five years (in the case of interest) from the appropriate Relevant Date in respect of them.

10. Events of Default

- (a) **Events of Default for Subordinated Notes:** This Condition 10(a) only applies to Subordinated Notes:
 - (i) If default is made in the payment of any principal or interest due under the Notes or any of them and the default continues for a period of seven days or more in the case of principal and 14 days or more in the case of interest, or
 - (ii) If default is made in any payment due under the Deed of Guarantee and the default continues for a period of 14 days, then any Noteholder may give written notice to the Issuer and the Guarantor at the specified office of the Fiscal Agent, effective upon the date of receipt thereof by the Fiscal Agent, that such Note is due and payable, whereupon the same shall, subject to Condition 3, become forthwith due and payable at its principal amount, together with accrued interest (if any) to the date of repayment without presentation, demand, protest or other notice of any kind and the Noteholder shall be entitled to the remedy set out in Condition 10(a)(iv),
 - (iii) If any one or more of the following events shall occur and be continuing:
 - (A) any order is made by any competent court or resolution passed for the winding up or dissolution of the Issuer or the Guarantor save for the purposes of reorganisation on terms previously approved by an Extraordinary Resolution of Noteholders; or
 - (B) any event which under the laws of the Cayman Islands or the State of Qatar or any other jurisdiction has an analogous effect to any of the events referred to in paragraph (A) above,

the rights and claims of the Subordinated Noteholders against (A) the Issuer in respect of or arising under the Subordinated Notes, or (B) the Guarantor in respect of or arising under the Subordinated Guarantee will, in each case, be subordinated in the manner provided in Condition 3(d) in the case of the Subordinated Notes and Condition 3(c) in the case of the Subordinated Guarantee.

(iv) No remedy against the Issuer or the Guarantor other than petitioning for the winding up or liquidation of the Issuer and/or the Guarantor, as the case may be, and the proving or claiming in any dissolution and liquidation of the Issuer or the Guarantor shall be available to the Noteholders whether for the recovering of amounts owing in respect of the Notes or in respect of any breach by the Issuer or the Guarantor of any other obligation, condition or provision binding on it under the Notes or the Deed of Guarantee.

(b) **Events of Default for Senior Notes**

This Condition 10(b) only applies to Senior Notes.

If any of the following events ("**Events of Default**") occurs and is continuing, the holder of any Note may give written notice to the Fiscal Agent at its specified office that such Note is immediately repayable, whereupon the Early Redemption Amount of such Note together (if applicable) with accrued interest to the date of payment shall become immediately due and payable:

- (i) if default is made in the payment of any principal or interest due under the Notes or any of them and the default continues for a period of seven days or more in the case of principal or 14 days or more in the case of interest; or
- (ii) if the Issuer or the Guarantor fails to perform or observe any of its other obligations under the Conditions or the Deed of Guarantee and (except in any case where the failure is incapable of remedy when no such continuation or notice as is hereinafter mentioned will be required) the failure continues for the period of 30 days next following the service by a Noteholder on the Issuer or the Guarantor, as the case may be, of written notice requiring the same to be remedied; or
- (iii) (A) any Indebtedness or Sukuk Obligation of the Issuer, the Guarantor or any of their respective Principal Subsidiaries is not paid when due or (as the case may be) within any originally applicable grace period, (B) any such Indebtedness or Sukuk Obligation becomes (or becomes capable of being declared) due and payable prior to its stated maturity by reason of default (however described) or (C) the Issuer, the Guarantor or any of their respective Principal Subsidiaries fails to pay when due or (as the case may be) within any originally applicable grace period any amount payable by it under any Guarantee of any Indebtedness or Sukuk Obligation, provided that each such event shall not constitute an Event of Default unless the aggregate amount of all such Indebtedness or Sukuk Obligations in respect of which such an event shall have occurred and be continuing, shall be more than U.S.\$15,000,000 (or its equivalent in any other currency or currencies); or
- (iv) one or more judgments or orders for the payment of any sum in excess of U.S.\$15,000,000 is rendered against the Issuer, the Guarantor or any of their respective Subsidiaries and continues unsatisfied, unstayed and unappealed (or, if appealed, the appeal is unsuccessful and thereafter the judgment continues unsatisfied and unstayed for a period of 30 days) for a period of 60 days after the date thereof; or
- (v) any order is made by any competent court or resolution passed for the winding up or dissolution of the Issuer, the Guarantor or any of their respective Principal Subsidiaries, save in connection with a Permitted Reorganisation; or
- (vi) the Issuer, the Guarantor or any of their respective Principal Subsidiaries ceases or threatens to cease to carry on the whole or a substantial part of its business, save in connection with a Permitted Reorganisation, or the Issuer, the Guarantor or any of

their respective Principal Subsidiaries stops or threatens to stop payment of, or is unable to, or admits inability to, pay its debts (or any class of its debts) as they fall due, or is deemed unable to pay its debts pursuant to or for the purposes of any applicable law, or is adjudicated or found bankrupt or insolvent; or

- (vii) (A) court or other formal proceedings are initiated against the Issuer, the Guarantor or any of their respective Principal Subsidiaries under any applicable liquidation, insolvency, composition, reorganisation or other similar laws, or an application is made (or documents filed with a court) for the appointment of an administrative or other receiver, manager, administrator or other similar official, or an administrative or other receiver, manager, administrator or other similar official is appointed, in relation to the Issuer, the Guarantor or any of their respective Principal Subsidiaries or, as the case may be, in relation to the whole or a substantial part of the undertaking or assets of any of them, or an encumbrancer takes possession of the whole or a substantial part of the undertaking or assets of any of them, or a distress, execution, attachment, sequestration or other process is levied, enforced upon, sued out or put in force against the whole or a substantial part of the undertaking or assets of any of them and (B) in any case (other than the appointment of an administrator) is not discharged within 30 days unless such proceedings are being actively pursued in good faith; or
- (viii) the Issuer, the Guarantor or any of their respective Principal Subsidiaries initiates or consents to judicial proceedings relating to itself under any applicable liquidation, insolvency, composition, reorganisation or other similar laws (including the obtaining of a moratorium) or makes a conveyance or assignment for the benefit of, or enters into any composition or other arrangement with, its creditors generally (or any class of its creditors) or any meeting is convened to consider a proposal for an arrangement or composition with its creditors generally (or any class of its creditors) save in connection with a Permitted Reorganisation; or
- (ix) any event occurs which under the laws of the Cayman Islands or the State of Qatar or any other jurisdiction has an analogous effect to any of the events referred to in paragraphs (v) to (viii) above; or
- (x) at any time it is or becomes unlawful for the Issuer or the Guarantor to perform or comply with any or all of its obligations under or in respect of the Notes, the Deed of Guarantee or any of the obligations of the Issuer or of the Guarantor thereunder are not or cease to be legal, valid, binding or enforceable; or
- (xi) by or under the authority of any government, (A) the management of the Issuer, the Guarantor or any of their respective Principal Subsidiaries is wholly or substantially displaced or the authority of the Issuer, the Guarantor or any of their respective Principal Subsidiaries in the conduct of its business is wholly or substantially curtailed or (B) all or a majority of the issued share capital of the Issuer, the Guarantor or any of their respective Principal Subsidiaries or the whole or a substantial part of its revenues or assets are seized, nationalised, expropriated or compulsorily acquired; or
- (xii) if the Deed of Guarantee ceases to be, or is claimed by the Guarantor not to be, in full force and effect; or
- (xiii) if the Issuer ceases to be a subsidiary wholly-owned and controlled, directly or indirectly, by the Guarantor.

For the purposes of these Conditions:

"Guarantee of any Indebtedness" means, in relation to any Indebtedness or Sukuk Obligation of any Person, any obligation of another Person to pay such Indebtedness or Sukuk Obligation including, without limitation:

- (a) any obligation to purchase such Indebtedness or Sukuk Obligation;
- (b) any obligation to lend money, to purchase or subscribe shares or other securities or to purchase assets or services in order to provide funds for the payment of such Indebtedness or Sukuk Obligation;
- (c) any indemnity against the consequences of a default in the payment of such Indebtedness or Sukuk Obligation; and
- (d) any other agreement to be responsible for such Indebtedness or Sukuk Obligation.

"Permitted Reorganisation" means:

- (a) any disposal by a Principal Subsidiary of the whole or a substantial part of its business, undertaking or assets to the Issuer or the Guarantor or any other wholly- owned Subsidiary of the Issuer or the Guarantor;
- (b) any amalgamation, consolidation or merger of a Principal Subsidiary with any other Principal Subsidiary or any other wholly-owned Subsidiary of the Issuer or the Guarantor; or
- (c) any amalgamation, consolidation, restructuring, merger or reorganisation on terms previously approved by an Extraordinary Resolution of Noteholders.

11. Meeting of Noteholders and Modifications

(a) Meetings of Noteholders

The Agency Agreement contains provisions for convening meetings of Noteholders to consider any matter affecting their interests, including the sanctioning by Extraordinary Resolution (as defined in the Agency Agreement) of a modification of any of these Conditions. Such a meeting may be convened by Noteholders holding not less than 10.0 per cent. in nominal amount of the Notes for the time being outstanding. The quorum for any meeting convened to consider an Extraordinary Resolution shall be two or more persons holding or representing a clear majority in nominal amount of the Notes for the time being outstanding, or at any adjourned meeting two or more persons being or representing Noteholders whatever the nominal amount of the Notes held or represented, unless the business of such meeting includes consideration of proposals, inter alia, (i) to amend the dates of maturity or redemption of the Notes or any date for payment of interest or Interest Amounts on the Notes, (ii) to reduce or cancel the nominal amount of, or any premium payable on redemption of, the Notes, (iii) to reduce the rate or rates of interest in respect of the Notes or to vary the method or basis of calculating the rate or rates or amount of interest or the basis for calculating any Interest Amount in respect of the Notes, (iv) if a Minimum and/or a Maximum Rate of Interest or Redemption Amount is shown hereon, to reduce any such Minimum and/or Maximum, (v) to vary any method of, or basis for, calculating the Final Redemption Amount, the Early Redemption Amount or the Optional Redemption Amount, including the method of calculating the Amortised Face Amount, (vi) to vary the currency or currencies of payment or denomination of the Notes, or (vii) to modify the provisions concerning the quorum required at any meeting of Noteholders or the majority required to pass the Extraordinary Resolution, or (viii) to modify or cancel the Senior Guarantee or the Subordinated Guarantee, in which case the necessary quorum shall be two or more persons holding or representing not less than two thirds or at any adjourned meeting not less than one-third in nominal amount of the Notes for the time being outstanding. Any Extraordinary Resolution duly passed shall be binding on Noteholders (whether or not they were present at the meeting at which such resolution was passed) and on all Couponholders.

The Agency Agreement provides that a resolution in writing signed by or on behalf of the holders of not less than 75.0 per cent. in nominal amount of the Notes outstanding shall for all purposes be as valid and effective as an Extraordinary Resolution passed at a meeting of

Noteholders duly convened and held. Such a resolution in writing may be contained in one document or several documents in the same form, each signed by or on behalf of one or more Noteholders.

These Conditions may be amended, modified or varied in relation to any Series of Notes by the terms of the relevant Final Terms in relation to such Series.

(b) Modification of Agency Agreement

The Issuer and the Guarantor shall only permit any modification of, or any waiver or authorisation of any breach or proposed breach of or any failure to comply with, the Agency Agreement, if to do so could not reasonably be expected to be prejudicial to the interests of the Noteholders.

(c) Substitution

The Issuer, or any previous substituted company, may at any time, without the consent of the Noteholders or the Couponholders, substitute for itself as principal debtor under the Notes, the Coupons and the Talons, any company (the "**Substitute**") that is the Guarantor, or a Subsidiary of the Guarantor, provided that no payment in respect of the Notes or the Coupons is at the relevant time overdue. The substitution shall be made by a deed poll (the "**Deed Poll**"), to be substantially in the form scheduled to the Agency Agreement as Schedule 8, and may take place only if:

- (i) a deed poll and such other documents (if any) shall be executed by the Issuer, the Substituted Debtor and (if the Substituted Debtor is not the Guarantor) the Guarantor as may be necessary to give full effect to the substitution (together, the "Documents") and (without limiting the generality of the foregoing) pursuant to which the Substituted Debtor shall undertake in favour of each Noteholder and Couponholder to be bound by the Conditions of the Notes and the provisions of the Agency Agreement as fully as if the Substituted Debtor had been named in the Notes, the Coupons and the Talons and the Agency Agreement as the principal debtor in respect of the Notes, the Coupons and the Talons in place of the Issuer (or any previous substitute) and (if the Substituted Debtor is not the Guarantor) pursuant to which the Guarantor shall unconditionally and irrevocably guarantee (the "New Deed of Guarantee") in favour of each Noteholder and Couponholder the payment of all sums payable by the Substituted Debtor as such principal debtor on the same terms *mutatis mutandis* as the Deed of Guarantee;
- without prejudice to the generality of Condition 11(c)(i) above, where the (ii) Substituted Debtor is incorporated, domiciled or resident for taxation purposes in a territory other than the Cayman Islands, the Documents shall contain a covenant by the Substituted Debtor and/or such other provisions as may be necessary to ensure that each Noteholder and Couponholder has the benefit of a covenant in terms corresponding to the provisions of Condition 8 with the substitution for the references to the Cayman Islands of references to the territory or territories in which the Substituted Debtor is incorporated, domiciled and/or resident for taxation purposes. The Documents shall also contain a covenant by the Substituted Debtor and (if the Substituted Debtor is not the Guarantor) the Guarantor to indemnify and hold harmless each Noteholder and Couponholder against all taxes or duties which arise by reason of a law or regulation having legal effect or being in reasonable contemplation thereof on the date such substitution becomes effective, which may be incurred or levied against such holder as a result of any substitution pursuant to this Condition and which would not have been so incurred or levied had such substitution not been made (and, without limiting the foregoing, any and all taxes or duties which are imposed on any such Noteholder or Couponholder by any political sub-division or taxing authority of any country in which such Noteholder or Couponholder resides or is subject to any such tax or duty and which would not have been so imposed had such substitution not been made);

- (iii) the Documents shall contain a representation and warranty by the Substituted Debtor and (if the Substituted Debtor is not the Guarantor) the Guarantor (A) that the Substituted Debtor and (if the Substituted Debtor is not the Guarantor) the Guarantor have obtained all necessary governmental and regulatory approvals and consents for such substitution and (if the Substituted Debtor is not the Guarantor) for the giving by the Guarantor of the New Deed of Guarantee in respect of the obligations of the Substituted Debtor on the same terms *mutatis mutandis* as the Deed of Guarantee and for the performance by each of the Substituted Debtor and (if the Substituted Debtor is not the Guarantor of its obligations under the Documents and that all such approvals and consents are in full force and effect and (B) that the obligations assumed by the Substituted Debtor and (if the Substituted Debtor is not the Guarantor) the Guarantor under the Documents are all legal, valid and binding in accordance with their respective terms;
- (iv) each stock exchange on which the Notes are listed shall have confirmed that following the proposed substitution of the Substituted Debtor the Notes will continue to be listed on such stock exchange;
- (v) the Issuer shall have delivered to the Fiscal Agent or procured the delivery to the Fiscal Agent of a legal opinion addressed to the Issuer, the Substituted Debtor and the Guarantor from a leading firm of lawyers in the country of incorporation of the Substituted Debtor to the effect that the Documents constitute legal, valid and binding obligations of the Substituted Debtor and that there are no circumstances which, upon the substitution becoming effective, would give rise to any of the events described in Condition 6(c) in respect of the Substituted Debtor, such opinion to be dated not more than seven days prior to the date of the substitution by Noteholders or Couponholders at the specified office of the Fiscal Agent;
- (vi) the Guarantor shall have delivered to the Fiscal Agent or procured the delivery to the Fiscal Agent of a legal opinion addressed to the Issuer, the Substituted Debtor and the Guarantor from a leading firm of Qatari lawyers acting for the Guarantor to the effect that, in the case where the Substituted Debtor is not the Guarantor, the Documents (including the New Deed of Guarantee given by the Guarantor in respect of the obligations of the Substituted Debtor) constitute legal, valid and binding obligations of the Guarantor, such opinion to be dated not more than seven days prior to the date of substitution of the Substituted Debtor for the Issuer and to be available for inspection by Noteholders or Couponholders at the specified office of the Fiscal Agent;
- (vii) the Guarantor shall have delivered to the Fiscal Agent or procured the delivery to the Fiscal Agent of a legal opinion addressed to the Issuer, the Substituted Debtor and the Guarantor from a leading firm of English lawyers to the effect that the Documents (including, if the Substituted Debtor is not the Guarantor, the New Deed of Guarantee given by the Guarantor in respect of the obligations of the Substituted Debtor) constitute legal, valid and binding obligations of the parties thereto under English law, such opinion to be dated not more than seven days prior to the date of substitution of the Substituted Debtor for the Issuer and to be available for inspection by Noteholders or Couponholders at the specified office of the Fiscal Agent;
- (viii) the Substituted Debtor shall have appointed the process agent appointed by the Issuer in Condition 17(c) or another person with an office in England as its agent in England to receive service of process on its behalf in relation to any legal action or proceedings arising out of or in connection with the Notes or the Documents;
- (ix) there being no outstanding Event of Default in respect of the Notes; and
- (x) any credit rating assigned to the Notes will remain the same or be improved when the Substituted Debtor replaces and substitutes the Issuer in respect of the Notes.

(d) Assumption by Substitute Debtor

Upon execution of the Documents as referred to in Condition 11(c) above, the Substituted Debtor shall be deemed to be named in the Notes as the principal debtor in place of the Issuer (or of any previous substitute under these provisions) and the Notes shall thereupon be deemed to be amended to give effect to the substitution. The execution of the Documents shall operate to release the Issuer as issuer (or such previous substitute as aforesaid) from all of its obligations as principal debtor in respect of the Notes.

(e) **Deposit of Documents**

The Documents shall be deposited with and held by the Fiscal Agent for so long as any Note remains outstanding and for so long as any claim made against the Substituted Debtor or (if the Substituted Debtor is not the Guarantor) the Guarantor by any Noteholder or Couponholder in relation to the Notes or the Documents shall not have been finally adjudicated, settled or discharged. The Substituted Debtor and (if the Substituted Debtor is not the Guarantor) the Guarantor) the Guarantor) the Guarantor shall acknowledge in the Documents the right of every Noteholder or Couponholder to production of the Documents for the enforcement of any of the Notes, the Coupons, the Talons or the Documents.

(f) Notice of Substitution

Not less than 15 business days after execution of the Documents, the Substituted Debtor shall give notice thereof to the Noteholders in accordance with Condition 14. References in Condition 10 to obligations under the Notes shall be deemed to include obligations under the Deed Poll, and, where the Deed Poll contains a guarantee, the events listed in Condition 10 shall be deemed to include that guarantee not being (or being claimed by the guarantor not to be) in full force and effect.

12. Replacement of Notes, Certificates, Coupons and Talons

If a Note, Certificate, Coupon or Talon is lost, stolen, mutilated, defaced or destroyed, it may be replaced, subject to applicable laws, regulations and stock exchange or other relevant authority regulations, at the specified office of any Fiscal Agent (in the case of Bearer Notes, Coupons or Talons) and of the Registrar (in the case of Certificates) or such other Paying Agent or Transfer Agent, as the case may be, as may from time to time be designated by the Issuer for the purpose and notice of whose designation is given to Noteholders, in each case on payment by the claimant of the fees and costs incurred in connection therewith and on such terms as to evidence, security and indemnity (which may provide, inter alia, that if the allegedly lost, stolen or destroyed Note, Certificate, Coupon or Talon is subsequently presented for payment or, as the case may be, for exchange for further Coupons, there shall be paid to the Issuer on demand the amount payable by the Issuer in respect of such Notes, Certificates, Coupons or further Coupons) and otherwise as the Issuer may require. Mutilated or defaced Notes, Certificates, Coupons or Talons must be surrendered before replacements will be issued.

13. Further Issues

The Issuer may from time to time without the consent of the Noteholders or Couponholders create and issue further notes having the same terms and conditions as the Notes (so that, for the avoidance of doubt, references in these Conditions to "**Issue Date**" shall be to the first issue date of the Notes) and so that the same shall be consolidated and form a single series with such Notes, and references in these Conditions to "**Notes**" shall be construed accordingly.

14. Notices

Notices to the holders of Registered Notes shall be mailed to them at their respective addresses in the Register and deemed to have been given on the fourth weekday (being a day other than a Saturday or a Sunday) after the date of mailing. Notices to the holders of Bearer Notes shall be valid if published in a daily newspaper of general circulation in London (which is expected to be the Financial Times). If any such publication is not practicable, notice shall be validly given if published

in another leading daily English language newspaper with general circulation in Europe. Any such notice shall be deemed to have been given on the date of such publication or, if published more than once or on different dates, on the date of the first publication as provided above. The Issuer shall also ensure that notices are duly published in a manner that complies with any relevant rules of any stock exchange or other relevant authority on which Notes are for the time being, or by which they have for the time being been, admitted to trading.

Couponholders shall be deemed for all purposes to have notice of the contents of any notice given to the holders of Bearer Notes in accordance with this Condition.

15. Currency Indemnity

Any amount received or recovered in a currency other than the currency in which payment under the relevant Note or Coupon is due (whether as a result of, or of the enforcement of, a judgment or order of a court of any jurisdiction, in the insolvency, winding-up or dissolution of the Issuer or the Guarantor or otherwise) by any Noteholder or Couponholder in respect of any sum expressed to be due to it from the Issuer or the Guarantor shall only constitute a discharge to the Issuer or the Guarantor, as the case may be, to the extent of the amount in the currency of payment under the relevant Note or Coupon that the recipient is able to purchase with the amount so received or recovered in that other currency on the date of that receipt or recovery (or, if it is not practicable to make that purchase on that date, on the first date on which it is practicable to do so). If the amount received or recovered is less than the amount expressed to be due to the recipient under any Note or Coupon, the Issuer, failing whom the Guarantor, shall indemnify it against any loss sustained by it as a result. In any event, the Issuer, failing whom the Guarantor, shall indemnify the recipient against the cost of making any such purchase. For the purposes of this Condition, it shall be sufficient for the Noteholder or Couponholder, as the case may be, to demonstrate that it would have suffered a loss had an actual purchase been made. These indemnities constitute a separate and independent obligation from the Issuer's and the Guarantor's other obligations, shall give rise to a separate and independent cause of action, shall apply irrespective of any indulgence granted by any Noteholder or Couponholder and shall continue in full force and effect despite any other judgment, order, claim or proof for a liquidated amount in respect of any sum due under any Note or Coupon or any other judgment or order.

16. Contracts (Rights of Third Parties) Act 1999

No person shall have any right to enforce any term or condition of the Notes under the Contracts (Rights of Third Parties) Act 1999 except and to the extent (if any) that the Notes expressly provide for such Act to apply to any of their terms.

17. Governing Law and Jurisdiction

(a) **Governing Law**

The Notes, the Coupons and the Talons and any non-contractual obligations arising out of or in connection with them are governed by, and shall be construed in accordance with, English law save that the provisions of Conditions 3(c) and 3(d) (and related provisions of the Agency Agreement) relating to Subordination and waiver of set off of the Subordinated Notes are governed by, and shall be construed in accordance with, Qatari law.

(b) Agreement to Arbitrate

Subject to Condition 17(c), any dispute arising out of, relating to or having any connection with the Notes and/or the Coupons (including any dispute as to its existence, validity, interpretation, performance, breach or termination or the consequences of its nullity and any dispute relating to any non-contractual obligations arising out of or in connection with them) (a "**Dispute**") shall be referred to and finally resolved by arbitration in accordance with the Arbitration Rules of the LCIA (the "**Rules**"), which Rules (as amended from time to time) are incorporated by reference into this Condition. For these purposes:

(i) the seat of arbitration shall be London;

- (ii) there shall be three arbitrators, each of whom shall have no connection with any party thereto and shall be an attorney experienced in international securities transactions. The parties to the Dispute shall each nominate one arbitrator and both arbitrators in turn shall appoint a further arbitrator who shall be the chairman of the tribunal. In cases where there are multiple claimants and/or multiple respondents, the class of claimants jointly, and the class of respondents jointly shall each nominate one arbitrator. If one party or both fails to nominate an arbitrator within the time limits specified by the Rules, such arbitrator(s) shall be appointed by the LCIA. If the party nominated arbitrators fail to nominate the third arbitrator within 15 days of the appointment of the second arbitrator, such arbitrator shall be appointed by the LCIA; and
- (iii) the language of the arbitration shall be English.

(c) **Option to litigate**

Notwithstanding Condition 17(b), any Noteholder may, in the alternative, and at its sole discretion, by notice in writing to the Issuer and the Guarantor:

- (i) within 28 days of service of a Request for Arbitration (as defined in the Rules); or
- (ii) in the event no arbitration is commenced,

require that a Dispute be heard by a court of law. If a Noteholder gives such notice, the Dispute to which such notice refers shall be determined in accordance with Condition 17(d) and any arbitration commenced under Condition 17(b) in respect of that Dispute will be terminated. Each of the parties to the terminated arbitration will bear its own costs in relation thereto.

(d) Effect of exercise of option to litigate

In the event that a notice pursuant to Condition 17(c) is issued, the following provisions shall apply:

- subject to paragraph (iii) below, the courts of England shall have exclusive jurisdiction to settle any Dispute and each of Issuer and the Guarantor submits to the exclusive jurisdiction of such courts;
- (ii) each of Issuer and the Guarantor agrees that the courts of England are the most appropriate and convenient courts to settle any Dispute and, accordingly, that it will not argue to the contrary; and
- (iii) this Condition 17(d) is for the benefit of the Noteholders only. As a result, and notwithstanding paragraph (i) above, a Noteholder may take proceedings relating to a Dispute ("**Proceedings**") in any other courts with jurisdiction. To the extent allowed by law, a Noteholder may take concurrent Proceedings in any number of jurisdictions.

(e) Joinder

The following shall apply to any Dispute arising out of or in connection with the Notes in respect of which a request for arbitration has been served. In relation to any such disputes if, in the absolute discretion of the first arbitral tribunal to be appointed in any of the disputes, they are so closely connected that it is expedient for them to be resolved in the same proceedings, that arbitral tribunal shall have the power to order that the proceedings to resolve that dispute shall be consolidated with those to resolve any of the other disputes, provided that no date for the final hearing of the first arbitration has been fixed. If that arbitrat tribunal so orders, the parties to each dispute which is a subject of its order shall be treated as having consented to that dispute being finally decided:

- (i) by the arbitral tribunal that ordered the consolidation unless the LCIA decides that arbitral tribunal would not be suitable or impartial; and
- (ii) in accordance with the procedure, at the seat and in the language specified in the relevant agreement under which the arbitral tribunal that ordered the consolidation was appointed, save as otherwise agreed by all parties to the consolidated proceedings or, in the absence of any such agreement, ordered by the arbitral tribunal in the consolidated proceedings.

Any dispute which is subject to a contractual option to litigate shall only be capable of consolidation pursuant to this Condition 17(e) if:

- (A) the time limit for exercise of the option to which the dispute is subject has expired and the option has not been exercised; or
- (B) the right of the option-holder to exercise the option has otherwise been validly waived.

(f) Service of Process

Each of the Issuer and the Guarantor hereby irrevocably and unconditionally appoints Qatar National Bank S.A.Q. (London Branch), at its registered office for the time being, as its agent for service of process in England in respect of any Proceedings and undertakes that in the event of such agent ceasing so to act it will appoint another person as its agent for that purpose. Such service shall be deemed completed on delivery to such process agent (whether or not, it is forwarded to and received by the Issuer or the Guarantor). If for any reason such process agent ceases to be able to act as such or no longer has an address in London, each of the Issuer and the Guarantor irrevocably agrees to appoint a substitute process agent and shall immediately notify Noteholders of such appointment in accordance with Condition 14. Nothing shall affect the right to serve process in any manner permitted by law.

(g) Waiver of immunity

To the extent that the Issuer or the Guarantor, respectively, may claim for itself or its assets or revenues immunity from jurisdiction, enforcement, prejudgment proceedings, injunctions and all other legal proceedings and relief and to the extent that such immunity (whether or not claimed) may be attributed to it or its assets or revenues, the Issuer and the Guarantor agrees not to claim and irrevocably and unconditionally waives such immunity in relation to any Proceedings or Disputes. Further, the Issuer and the Guarantor, respectively, irrevocably and unconditionally consents to the giving of any relief or the issue of any legal proceedings, including, without limitation, jurisdiction, enforcement, prejudgment proceedings and injunctions in connection with any Proceedings or Disputes.

SUMMARY OF PROVISIONS RELATING TO THE NOTES WHILE IN GLOBAL FORM

1. Initial Issue of Notes

Global Notes and Certificates may be delivered on or prior to the original issue date of the Tranche to a Common Depositary.

Upon the initial deposit of a Global Note with a common depositary for Euroclear and Clearstream, Luxembourg (the "**Common Depositary**") or registration of Registered Notes in the name of any nominee for Euroclear and Clearstream, Luxembourg and delivery of the relative Global Certificate to the Common Depositary, Euroclear or Clearstream, Luxembourg will credit each subscriber with a nominal amount of Notes equal to the nominal amount thereof for which it has subscribed and paid.

Notes that are initially deposited with the Common Depositary may also be credited to the accounts of subscribers with (if indicated in the relevant Final Terms) other clearing systems through direct or indirect accounts with Euroclear and Clearstream, Luxembourg held by such other clearing systems. Conversely, Notes that are initially deposited with any other clearing system may similarly be credited to the accounts of subscribers with Euroclear, Clearstream, Luxembourg or other clearing systems.

2. Relationship of Accountholders with Clearing Systems

Each of the persons shown in the records of Euroclear, Clearstream, Luxembourg or any other clearing system ("Alternative Clearing System") as the holder of a Note represented by a Global Note or a Global Certificate must look solely to Euroclear, Clearstream, Luxembourg or any such Alternative Clearing System (as the case may be) for its share of each payment made by the Issuer to the bearer of such Global Note or the holder of the underlying Registered Notes, as the case may be, and in relation to all other rights arising under the Global Notes or Global Certificates, subject to and in accordance with the respective rules and procedures of Euroclear, Clearstream, Luxembourg, or such Alternative Clearing System (as the case may be). Such persons shall have no claim directly against the Issuer in respect of payments due on the Notes for so long as the Notes are represented by such Global Note or Global Certificate and such obligations of the Issuer will be discharged by payment to the bearer of such Global Note or the holder or the holder of the underlying Registered Notes, as the case may be, in respect of each amount so paid.

3. Exchange

3.1 Temporary Global Notes

Each temporary Global Note will be exchangeable, free of charge to the holder, on or after its Exchange Date:

- (i) if the relevant Final Terms indicate that such Global Note is issued in compliance with the C Rules or in a transaction to which TEFRA is not applicable (as to which, see "*Overview of the Programme—Selling Restrictions*"), in whole, but not in part, for the Definitive Notes defined and described below; and
- (ii) otherwise, in whole or in part upon certification as to non-U.S. beneficial ownership in the form set out in the Agency Agreement for interests in a permanent Global Note or, if so provided in the relevant Final Terms, for Definitive Notes.

3.2 Permanent Global Notes

Each permanent Global Note will be exchangeable, free of charge to the holder, on or after its Exchange Date in whole but not, except as provided under paragraph 3.4 below, in part for Definitive Notes:

- (i) if the permanent Global Note is held on behalf of Euroclear or Clearstream, Luxembourg or an Alternative Clearing System and any such clearing system is closed for business for a continuous period of 14 days (other than by reason of holidays, statutory or otherwise) or announces an intention permanently to cease business or in fact does so; or
- (ii) if principal in respect of any Notes is not paid when due, by the holder giving notice to the Fiscal and Principal Paying Agent of its election for such exchange.

In the event that a Global Note is exchanged for Definitive Notes (as defined below), such Definitive Notes shall be issued in Specified Denomination(s) only. A Noteholder who holds a principal amount of less than the minimum Specified Denomination will not receive a Definitive Note in respect of such holding and would need to purchase a principal amount of Notes such that it holds an amount equal to one or more Specified Denominations.

3.3 Permanent Global Certificates

If the applicable Final Terms state that the Notes are to be represented by a permanent Global Certificate on issue, the following will apply in respect of transfers of Notes held in Euroclear or Clearstream, Luxembourg or an Alternative Clearing System. These provisions will not prevent the trading of interests in the Notes within a clearing system while they are held on behalf of such clearing system, but will limit the circumstances in which the Notes may be withdrawn from the relevant clearing system.

Transfers of the holding of Notes represented by any Global Certificate pursuant to Condition 2(b) may only be made in part:

- (i) if the relevant clearing system is closed for business for a continuous period of 14 days (other than by reason of holidays, statutory or otherwise) or announces an intention permanently to cease business or does in fact do so; or
- (ii) if principal in respect of any Notes is not paid when due; or
- (iii) with the consent of the Issuer,

provided that, in the case of the first transfer of part of a holding pursuant to paragraph 3.3(i) or 3.3(ii) above, the Registered Holder has given the Registrar not less than 30 days' notice at its specified office of the Registered Holder's intention to effect such transfer.

3.4 Partial Exchange of Permanent Global Notes

For so long as a permanent Global Note is held on behalf of a clearing system and the rules of that clearing system permit, such permanent Global Note will be exchangeable in part on one or more occasions for Definitive Notes if principal in respect of any Notes is not paid when due.

3.5 Delivery of Notes

On or after any due date for exchange the holder of a Global Note may surrender such Global Note or, in the case of a partial exchange, present it for endorsement to or to the order of the Fiscal and Principal Paying Agent. In exchange for any Global Note, or the part thereof to be exchanged, the Issuer will (i) in the case of a temporary Global Note exchangeable for a permanent Global Note, deliver, or procure the delivery of, a permanent Global Note in an aggregate nominal amount equal to that of the whole or that part of a temporary Global Note that is being exchangeable for a subsequent exchange or, in the case of a Subsequent exchange or (ii) in the case of a Global Note exchangeable for Definitive Notes, deliver, or procure the delivery of, an equal aggregate nominal amount of duly executed and authenticated Definitive Notes. In this Prospectus, "**Definitive Notes**" means, in relation to any Global Note, the definitive Bearer Notes for which such Global Note may be exchanged (if

appropriate, having attached to them all Coupons in respect of interest that have not already been paid on the Global Note and a Talon). Definitive Notes will be security printed in accordance with any applicable legal and stock exchange requirements in or substantially in the form set out in the Schedules to the Agency Agreement. On exchange in full of each permanent Global Note, the Issuer will, if the holder so requests, procure that it is cancelled and returned to the holder together with the relevant Definitive Notes.

3.6 Exchange Date

"Exchange Date" means, in relation to a temporary Global Note, the day falling after the expiry of 40 days after its issue date and, in relation to a permanent Global Note, a day falling not less than 60 days, or in the case of failure to pay principal in respect of any Notes when due 30 days, after that on which the notice requiring exchange is given and on which banks are open for business in the city in which the specified office of the Fiscal and Principal Paying Agent is located and in the city in which the relevant clearing system is located.

4. Amendment to Conditions

The temporary Global Notes, permanent Global Notes and Global Certificates contain provisions that apply to the Notes that they represent, some of which modify the effect of the terms and conditions of the Notes set out in this Prospectus. The following is a summary of certain of those provisions:

4.1 Payments

No payment falling due after the Exchange Date will be made on any Global Note unless exchange for an interest in a permanent Global Note or for Definitive Notes is improperly withheld or refused. Payments on any temporary Global Note issued in compliance with the D Rules before the Exchange Date will only be made against presentation of certification as to non-U.S. beneficial ownership in the form set out in the Agency Agreement. All payments in respect of Notes represented by a Global Note will be made against presentation for endorsement and, if no further payment falls to be made in respect of the Notes, surrender of that Global Note to or to the order of the Fiscal and Principal Paying Agent or such other Paying Agent as shall have been notified to the Noteholders for such purpose. A record of each payment so made will be endorsed on each Global Note, which endorsement will be *prima facie* evidence that such payment has been made in respect of the Notes. For the purpose of any payments made in respect of a Global Note, the relevant place of presentation shall be disregarded in the definition of "**business day**" set out in Condition 7(h) (*Non-Business Days*).

All payments in respect of Notes represented by a Global Certificate will be made to, or to the order of, the person whose name is entered on the Register at the close of business on the record date which shall be on the Clearing System Business Day immediately prior to the date for payment, where "Clearing System Business Day" means Monday to Friday inclusive except 25 December and 1 January.

4.2 Prescription

Claims against the Issuer in respect of Notes that are represented by a permanent Global Note will become void unless it is presented for payment within a period of 10 years (in the case of principal) and five years (in the case of interest) from the appropriate Relevant Date (as defined in Condition 9).

4.3 Meetings

The holder of a permanent Global Note or of the Notes represented by a Global Certificate shall (unless such permanent Global Note or Global Certificate represents only one Note) be treated as being two persons for the purposes of any quorum requirements of a meeting of Noteholders and, at any such meeting, the holder of a permanent Global Note shall be

treated as having one vote in respect of each integral currency unit of the Specified Currency of the Notes. All holders of Registered Notes are entitled to one vote in respect of each integral currency unit of the Specified Currency of the Notes comprising such Noteholder's holding, whether or not represented by a Global Certificate.

4.4 Cancellation

Cancellation of any Note represented by a permanent Global Note that is required by the Conditions to be cancelled (other than upon its redemption) will be effected by reduction in the nominal amount of the relevant permanent Global Note.

4.5 Purchase

Notes represented by a permanent Global Note may only be purchased by the Issuer, the Guarantor or any of their respective subsidiaries if they are purchased together with the rights to receive all future payments of interest (if any) thereon.

4.6 Issuer's Option

Any option of the Issuer provided for in the Conditions of any Notes while such Notes are represented by a permanent Global Note shall be exercised by the Issuer giving notice to the Noteholders within the time limits set out in and containing the information required by the Conditions, except that the notice shall not be required to contain the serial numbers of Notes drawn in the case of a partial exercise of an option and accordingly no drawing of Notes shall be required. In the event that any option of the Issuer is exercised in respect of some but not all of the Notes of any Series, the rights of accountholders with a clearing system in respect of the Notes will be governed by the standard procedures of Euroclear, Clearstream, Luxembourg or any other clearing system (as the case may be).

4.7 Noteholders' Options

Any option of the Noteholders provided for in the Conditions of any Notes while such Notes are represented by a permanent Global Note may be exercised by the holder of the permanent Global Note giving notice to the Fiscal and Principal Paying Agent within the time limits relating to the deposit of Notes with a Paying Agent or Transfer Agent set out in the Conditions substantially in the form of the notice available from any Paying Agent, except that the notice shall not be required to contain the serial numbers of the Notes in respect of which the option has been exercised, and stating the nominal amount of Notes in respect of which the option is exercised and at the same time presenting the permanent Global Note to the Fiscal Agent, or to a Paying Agent acting on behalf of the Fiscal Agent, for notation.

4.8 Events of Default

Each Global Note provides that the holder may cause such Global Note, or a portion of it, to become due and repayable in the circumstances described in Condition 10 (*Events of Default*) by stating in the notice to the Fiscal and Principal Paying Agent the nominal amount of such Global Note that is becoming due and repayable. If principal in respect of any Note is not paid when due, the holder of a Global Note or Registered Notes represented by a Global Certificate may elect for direct enforcement rights against the Issuer and the Guarantor under the terms of an Amended and Restated Deed of Covenant executed as a deed by the Issuer and the Guarantor on 7 November 2016 to come into effect in relation to the whole or a part of such Global Note or one or more Registered Notes, as the case may be, as accountholders with a clearing system. Following any such acquisition of direct rights, the Global Note or, as the case may be, the Global Certificate and the corresponding entry in the register kept by the Registrar will become void as to the specified portion or Registered Notes, as the case may be. However, no such election may be made in respect of Notes represented by a Global Certificate unless the transfer of the whole or a part of the

holding of Notes represented by that Global Certificate shall have been improperly withheld or refused.

4.9 Notices

So long as any Notes are represented by a Global Note and such Global Note is held on behalf of a clearing system, notices to the holders of Notes of that Series may be given by delivery of the relevant notice to that clearing system for communication by it to entitled accountholders in substitution for publication as required by the Conditions or by delivery of the relevant notice to the holder of the Global Note. The Issuer shall also ensure that notices are duly published in a manner that complies with any relevant rules of any stock exchange or other relevant authority on which the Notes are for the time being, or by which they have for the time being been, admitted to trading.

5. Electronic Consent and Written Resolution

While any Global Note is held on behalf of, or any Global Certificate is registered in the name of any nominee for, a clearing system, then:

- (i) approval of a resolution proposed by the Issuer given by way of electronic consents communicated through the electronic communications systems of the relevant clearing system(s) in accordance with their operating rules and procedures by or on behalf of the holders of not less than 75.0 per cent. in nominal amount of the Notes outstanding (an "Electronic Consent" as defined in the Agency Agreement) shall, for all purposes (including matters that would otherwise require an Extraordinary Resolution to be passed at a meeting for which the Special Quorum was satisfied), take effect as an Extraordinary Resolution passed at a meeting of Noteholders duly convened and held, and shall be binding on all Noteholders and holders of Coupons and Talons whether or not they participated in such Electronic Consent; and
- (ii) where Electronic Consent is not being sought, for the purpose of determining whether a Written Resolution (as defined in the Agency Agreement) has been validly passed, the Issuer shall be entitled to rely on: (a) consents or instructions given in writing directly to the Issuer by accountholders in the clearing system with entitlements to such Global Note or Global Certificate; and/or (b) where the accountholders hold any such entitlement on behalf of another person, written consent from or written instruction by the person identified by that accountholder as the person for whom such entitlement is held. For the purpose of establishing the entitlement to give any such consent or instruction, the Issuer shall be entitled to rely on any certificate or other document issued by, in the case of (a) above, Euroclear, Clearstream, Luxembourg or any other relevant clearing system (the "relevant clearing system") and, in the case of (b) above, the relevant clearing system and the accountholder identified by the relevant clearing system for the purposes of (b) above. Any resolution passed in such manner shall be binding on all Noteholders and Couponholders, even if the relevant consent or instruction proves to be defective. As used in this paragraph, "commercially reasonable evidence" includes any certificate or other document issued by Euroclear, Clearstream, Luxembourg or any other relevant clearing system, or issued by an accountholder of them or an intermediary in a holding chain, in relation to the holding of interests in the Notes. Any such certificate or other document shall, in the absence of manifest error, be conclusive and binding for all purposes. Any such certificate or other document may comprise any form of statement or print out of electronic records provided by the relevant clearing system (including Euroclear's EUCLID or Clearstream, Luxembourg's CreationOnline system) in accordance with its usual procedures and in which the accountholder of a particular principal or nominal amount of the Notes is clearly identified together with the amount of such holding. The Issuer shall not be liable to any person by reason of having accepted as valid or not having rejected any certificate or other document to such effect purporting to be issued by any such person and subsequently found to be forged or not authentic.

USE OF PROCEEDS

The net proceeds from the issue of each Tranche will be loaned by the Issuer to QNB under a Notes Loan Agreement and applied by QNB for general corporate purposes. If, in respect of any particular issue, there is a particular identified use of proceeds, this will be stated in the applicable Final Terms. See "*Business Description of the Issuer—Material Contracts*".

None of the proceeds from the issuance of any Tranche of Notes will be used to fund, finance or facilitate any activities, business or transaction of the QNB Group's operations in Libya, Sudan, Iran, Syria and/or Yemen, or transactions with any individual or entity or in any country that is the subject of any sanctions administered or enforced by the U.S. Department of Treasury's OFAC, the UN Security Council, the European Union, the United States, the United Kingdom or other relevant sanctions authorities. Similarly, repayment of any principal or interest in connection with any Tranche of Notes will not be from funds originating in or involving, directly or indirectly, any of the countries identified above or any sanctioned individual, entity or country.

SELECTED FINANCIAL INFORMATION OF QNB

QNB's selected historical consolidated financial data as at and for the financial year ended 31 December 2015 set forth below has been derived from the 2015 Financial Statements (including the related notes thereto) and QNB's selected historical consolidated financial data as at and for the financial years ended 31 December 2014 and 2013, respectively, set forth below has been derived from the 2014 Financial Statements (including the comparative information as at and for the financial year ended 31 December 2013 contained therein and including the related notes thereto). QNB's selected historical consolidated financial data as at and for the nine-month periods ended 30 September 2016 and 2015, respectively, set forth below has been derived from the 2016 Interim Financial Statements (including the comparative information as at and for the nine-month period ended 30 September 2015 contained therein and including the related notes thereto). The 2015 Financial Statements, the 2014 Financial Statements and the 2016 Interim Financial Statements (including the related notes thereto) (collectively, the "Consolidated Financial Statements"), have been incorporated by reference into this Prospectus. The selected historical consolidated financial data set forth below should be read in conjunction with, and is qualified by reference to, the Consolidated Financial Statements. The Consolidated Financial Statements are available as described under "General Information". The results of operations for any period are not necessarily indicative of the results to be expected for any future period.

	As at 31 December				As at 30 September			
	2013	2014	2015	2015 ⁽²⁾	2015	2016	2016 ⁽²⁾	
	(QR)	(QR)	(QR)	(U.S.\$) (in thousands)	(QR)	(QR)	(U.S.\$)	
ASSETS						(unaudited)		
Cash and Balances with								
Central Banks	22,909,453	30,754,168	31,565,771	8,671,915	33,525,802	46,432,090	12,756,069	
Due from Banks Loans and Advances to	13,602,258	29,955,019	17,100,764	4,698,012	25,399,740	35,653,534	9,794,927	
Customers	310,712,046	338,129,995	388,292,129	106,673,662	366,567,305	507,134,479	139,322,659	
Investment Securities	78,302,635	67,695,913	81,157,075	22,295,900	74,714,179	92,268,580	25,348,511	
Investments in Associates	5,840,008	7,963,437	7,950,721	2,184,264	7,905,249	7,366,495	2,023,762	
Property and Equipment	1,390,966	1,779,344	1,753,715	481,790	1,735,507	4,423,306	1,215,194	
Intangible Assets	5,549,805	5,461,265	5,377,758	1,477,406	5,401,713	6,302,753	1,731,526	
Other Assets	5,178,937	4,617,535	5,409,207	1,486,046	5,642,217	13,564,948	3,726,634	
Total Assets	443,486,108	486,356,676	538,607,140	147,968,995	520,891,712	713,146,185	195,919,282	
LIABILITIES								
Due to Banks	11,568,043	22,113,705	36,281,598	9,967,472	31,215,137	46,436,481	12,757,275	
Customer Deposits ⁽¹⁾	335,539,171	360,337,979	395,190,302	108,568,764	381,225,310	500,519,976	137,505,488	
Debt Securities	21,754,224	21,779,361	16,342,420	4,489,676	21,798,434	31,912,960	8,767,297	
Other Borrowings	12,408,154	12,524,373	15,120,489	4,153,980	13,673,621	23,193,080	6,371,725	
Other Liabilities ⁽¹⁾	8,489,232	11,639,332	13,616,933	3,740,916	12,950,460	35,341,018	9,709,071	
Total Liabilities	389,758,824	428,394,750	476,551,742	130,920,808	460,862,962	637,403,515	175,110,856	
EQUITY								
Issued Capital	6,997,294	6,997,294	6,997,294	1,922,334	6,997,294	8,396,753	2,306,800	
Legal Reserve	23,086,902	23,086,902	23,086,902	6,342,555	23,086,902	24,486,361	6,727,022	
Risk Reserve	2,750,000	3,500,000	5,000,000	1,373,626	3,500,000	5,000,000	1,373,626	
Fair Value Reserve	1,401,954	573,808	283,607	77,914	311,428	(1,092,416)	(300,114)	
Foreign Currency	1,101,951	575,000	203,007	,,,,,,,,,,,,,,,,,,,,,,,,,,,,,,,,,,,,,,,	511,120	(1,0)2,110)	(500,111)	
Translation Reserve	(957,107)	(1,329,797)	(2,033,640)	(558,692)	(1,747,524)	(3,550,058)	(975,291)	
Other Reserves	1,719,114	1,706,123	1,212,210	333,025	1,235,235	727,308	199,810	
Retained Earnings	17,830,304	22,448,494	26,556,932	7,295,860	25,708,918	30,848,030	8,474,734	
Total Equity Attributable				.,_,,,,,,,,,,,,,,,,,,,,,,,,,,,,,,,,,,,,				
to Equity Holders of								
the Bank	52,828,461	56,982,824	61,103,305	16,786,622	59,092,253	64,815,978	17,806,587	
Non-Controlling Interests	898,823	979,102	952,093	261,565	936,497	926,692	254,586	
Instrument Eligible for Additional Tier 1						10,000,000	2,747,253	
	53,727,284	57,961,926	62,055,398	17,048,187	60,028,750	75,742,670	20,808,426	
Total Equity	33,121,284	57,901,920	02,055,398	17,040,187	00,020,750	/5,/42,0/0	20,000,420	
Total Liabilities and Equity	443,486,108	486,356,676	538,607,140	147,968,995	520,891,712	713,146,185	195,919,282	

Notes:

Customer deposits include margins ("Margins") held for direct and indirect credit facilities amounting to QR1.4 billion as at 31 December 2013, QR2.8 billion as at 31 December 2014. With effect from 30 September 2015, these Margins were reclassified to Other Liabilities.

(2) This column reflects a translation of Qatari Riyal amounts into U.S.\$ at an exchange rate of QR3.64 per US dollar.

	Year ended 31 December				Nine-month period ended 30 September			
	2013	2014	2015	2015 ⁽¹⁾	2015	2016	2016 ⁽¹⁾	
	(QR)	(QR)	(QR)	(U.S.\$)	(QR)	(QR)	(U.S.\$)	
		(in thou				(in thousands)		
						(unaudited)		
Interest Income	16,770,879	18,666,333	20,019,476	5,499,856	14,869,368	28,625,908	7,864,260	
Interest Expense	(5,211,139)	(6,404,346)	(7,273,706)	(1,998,271)	(5,322,615)	(15,008,411)	(4,123,190)	
Net Interest Income	11,559,740	12,261,987	12,745,770	3,501,585	9,546,753	13,617,497	3,741,070	
Fee and Commission								
Income	2,096,103	2,326,643	2,499,966	686,804	1,868,519	2,973,724	816,957	
Fee and Commission	(1(7,001))	(211, 797)	(257.040)	(70, (10))	(106.715)	(055 147)	(70,005)	
Expense	(167,801)	(211,787)	(257,049)	(70,618)	(186,715)	(255,147)	(70,095)	
Net Fee and Commission	1.000.000			(1 (10 (1 (01 00 1			
	1,928,302	2,114,856	2,242,917	616,186	1,681,804	2,718,577	746,862	
Foreign Exchange Gain	761,623	814,952	746,295	205,026	595,012	617,623	169,677	
Income from Investment Securities	183,728	96,522	162,418	44,620	159,970	238,124	65,419	
	13,918	126,532	5,036	1,384	9,824	293,260	80,566	
Other Operating Income	14,447,311		15,902,436	4,368,801	11,993,363	17,485,081	4,803,594	
Operating Income Staff Expenses	(1,670,590)	15,414,849 (1,880,095)	(2,055,104)	4,308,801 (564,589)	(1,527,127)	(2,777,728)	4,803,594 (763,112)	
Depreciation	(1,070,390) (255,362)	(1,880,093) (252,517)	(2,055,104) (241,370)	(66,310)	(1,327,127) (181,035)	(316,559)	(86,967)	
Net Impairment Losses on	(235,302)	(232,317)	(241,370)	(00,510)	(181,055)	(310,339)	(80,907)	
Investment Securities	(61,892)	(89,951)	(179,774)	(49,388)	(160,513)	(46,799)	(12,857)	
Net Impairment Losses on	(01,0)2)	(0),)01)	(17),771)	(1),500)	(100,515)	(10,777)	(12,007)	
Loans and advances to								
Customers	(1,515,912)	(1,109,301)	(433,043)	(118,968)	(232,947)	(1,552,958)	(426,637)	
Other Expenses ⁽²⁾	(1,214,111)	(1,273,323)	(1,357,528)	(372,947)	(1,023,673)	(2,413,416)	(663,026)	
I I	(4,717,867)	(4,605,187)	(4,266,819)	(1,172,203)	(3,125,295)	(7,107,460)	(1,952,599)	
Share of Results of								
Associates	269,848	373,053	365,938	100,532	383,016	64,110	17,612	
Profit Before Income Taxes	9,999,292	11,182,715	12,001,555	3,297,130	9,251,084	10,441,731	2,868,607	
Income Tax Expense	(462,032)	(665,077)	(672,791)	(184,832)	(489,723)	(740,522)	(203,440)	
Profit for the Year/Period	9,537,260	10,517,638	11,328,764	3,112,298	8,761,361	9,701,209	2,665,167	
Attributable to:								
Equity Holders of the Bank	9,478,637	10,454,701	11,264,242	3,094,572	8,720,707	9,653,152	2,651,965	
Non-Controlling Interests	58,623	62,937	64,522	17,726	40,654	48,057	13,202	
Profit for the Year/Period	9,537,260	10,517,638	11,328,764	3,112,298	8,761,361	9,701,209	2,665,167	
Basic and Diluted Earnings								
Per Share (QR)	13.5	14.9	16.1	4.4	12.5	11.5	3.2	

CONSOLIDATED INCOME STATEMENT DATA

Notes:

This column reflects a translation of Qatari Riyal amounts into U.S.\$ at an exchange rate of QR3.64 per U.S. dollar. This figure also includes amortisation of intangible assets and other provisions.

(1) (2)

		Year ended 3	1 December	Nine-month period ended 30 September				
	2013	2014	2015	2015 ⁽¹⁾	2015	2016	2016 ⁽¹⁾	
	(QR)	(QR) (in thou	(QR) sands)	(U.S.\$)	(QR)	(QR) (in thousands) (unaudited)	(U.S.\$)	
Profit for the Year/Period Other Comprehensive Income to be Reclassified to Income Statement in Subsequent Periods Foreign Currency Translation Differences for Foreign	9,537,260	10,517,638	11,328,764	3,112,298	8,761,361	9,701,209	2,665,167	
Operations	(316,644)	(372,690)	(703,843)	(193,363)	(417,727)	(1,519,243)	(417,375)	
Income of Associates Effective Portion of Changes in Fair Value of Cash Flow	(32,060)	(11,940)	(493,913)	(135,690)	(470,888)	(484,611)	(133,135)	
Hedges Available-for-Sale Investment Securities	661,272	(941,850)	(17,329)	(4,761)	(156,419)	(551,476)	(151,504)	
Net Change in Fair Value Net Amount Transferred to	437,270	126,081	(196,495)	(53,982)	(31,919)	(690,385)	(189,666)	
Income Statement	(107,991)	(12,377)	(76,377)	(20,983)	(74,042)	(139,922)	(38,440)	
Total Other Comprehensive Income for the Year/Period,								
net of Income Tax	641,847	(1,212,776)	(1,487,957)	(408,779)	(1,150,995)	(3,385,637)	(930,120)	
Total Comprehensive Income for the Year/Period	10,179,107	9,304,862	9,840,807	2,703,519	7,610,366	6,315,572	1,735,047	
Attributable to: Equity Holders of the Bank	10,120,484	9,241,925	9,776,285	2,685,793	7,569,712	6,275,809	1,724,123	
Non-Controlling Interests	58,623	62,937	64,522	17,726	40,654	39,763	10,924	
Total Comprehensive Income for the Year/Period	10,179,107	9,304,862	9,840,807	2,703,519	7,610,366	6,315,572	1,735,047	

CONSOLIDATED STATEMENT OF COMPREHENSIVE INCOME DATA

Note: (1)

1) This column reflects a translation of Qatari Riyal amounts into U.S.\$ at an exchange rate of QR3.64 per U.S. dollar.

CONSOLIDATED STATEMENT OF CHANGES IN EQUITY DATA

	Issued Capital	Legal Reserve	Risk Reserve	Fair Value Reserve	Foreign Currency Translation Reserve	Other Reserves	Retained Earnings	Equity Attributable to Equity Holders of Parent	Non- Controlling Interests	Total
Balance at 1 January 2015	6,997,294	23,086,902	3,500,000	573,808	(QR (1,329,797)	in thousands) 1,706,123	22,448,494	56,982,824	979,102	57,961,926
Total Comprehensive Income for the Year Profit for the Year	_	_	_	_	_	_	11,264,242	11.264.242	64.522	11.328.764
Total Other Comprehensive Income		_	_	(290,201)	(703,843)	(493,913)		(1,487,957)		(1,487,957)
Total Comprehensive Income for the Year		_		(290,201)	(703,843)	(493,913)	11,264,242	9,776,285	64,522	9,840,807
Transfer to Risk Reserve		_	1,500,000				(1,500,000)			
Transfer to Social and Sports Fund Transactions with Equity Holders, Recognised Directly in Equity	_	_	_	_	_	_	(195,520)	(195,520)		(195,520)
Dividend for the year 2014	—	—	—	—	—	—	(5,247,971)	(5,247,971)	-	(5,247,971)
Net Movement in Non-controlling Interests							(212,313)	(212,313)	(91,531)	(303,844)
Total Transactions with Equity Holders, Recognised Directly in Equity		_		_			(5,460,284)	(5,460,284)	(91,531)	(5,551,815)
	6 007 004	23.086.902	5,000,000	283.607	(2,033,640)	1,212,210	26,556,932	61,103,305	952.093	62,055,398
Balance at 31 December 2015	0,557,254	25,000,702	2,000,000	200,007	(2,000,040)	1,212,210	20,000,002	01,105,505	,,,,,,,	02,000,000
Balance at 1 January 2014	6,997,294	23,086,902	2,750,000	1,401,954	(957,107)	1,719,114	17,830,304	52,828,461	898,823	53,727,284
Total Comprehensive Income for the Year Profit for the Year	_	_	_	_	_	_	10,454,701	10,454,701	62,937	10,517,638
Total Other Comprehensive Income		_		(828,146)	(372,690)	(12,991)	1,051	(1,212,776)		(1,212,776)
Total Comprehensive Income for the Year				(828,146)	(372,690)	(12,991)	10,455,752	9,241,925	62,937	9,304,862
Transfer to Risk Reserve		—	750,000	—	—	_	(750,000)	_	—	_
Transfer to Social and Sports Fund Transactions with Equity Holders, Recognised Directly in Equity Dividend for the vary 2012		_	_	_	_	_	(189,456)	(189,456)	_	(189,456)
Dividend for the year 2013 Net Movement in Non-controlling Interests		_	_	_		_	(4,898,100)	(4,898,106)	17,342	(4,898,106) 17,342
Total Transactions with Equity Holders,									17,542	17,542
Recognised Directly in Equity	_	_		_	_		(4,898,106)	(4,898,106)	17,342	(4,880,764)
Balance at 31 December 2014	6,997,294	23,086,902	3,500,000	573,808	(1,329,797)	1,706,123	22,448,494	56,982,824	979,102	57,961,926
Balance at 1 January 2013 Total Comprehensive Income for the Year	6,997,294	23,086,902	1,750,000	411,403	(640,463)	1,751,174	13,721,522	47,077,832	910,860	47,988,692
Profit for the Year	_	_	_	_	_	_	9,478,637	9,478,637	58,623	9,537,260
Total Other Comprehensive Income				990,551	(316,644)	(32,060)		641,847		641,847
Total Comprehensive Income for the Year				990,551	(316,644)	(32,060)	9,478,637	10,120,484	58,623	10,179,107
Transfer to Risk Reserve		—	1,000,000	—	—	—	(1,000,000)	_	—	_
Transfer to Social and Sports Fund Transactions with Equity Holders, Recognised Directly in Equity	_	—	_	_	—	_	(171,478)	(171,478)	_	(171,478)
Dividend for the year 2012		_	_	—	_	_	(4,198,377)	(4,198,377)		(4,198,377)
Net Movement in Non-controlling Interests	_	_	_	_	_	_	_	_	(70,660)	(70,660)
Total Transactions with Equity Holders,										
Recognised Directly in Equity							(4,198,377)	(4,198,377)	(70,660)	(4,269,037)
Balance at 31 December 2013	6,997,294	23,086,902	2,750,000	1,401,954	(957,107)	1,719,114	17,830,304	52,828,461	898,823	53,727,284

CONSOLIDATED STATEMENT OF CASH FLOWS DATA

		Year ended 31	December	
	2013	2014	2015	2015 ⁽¹⁾
	(QR)	(QR)	(QR)	(U.S.\$)
Cash Flows from Operating Activities: Profit for the Year Before Taxes Adjustments for:	9,999,292	11,182,715	12,001,555	3,297,130
Interest Income	(16,770,879)	(18,666,333)	(20,019,476)	(5,499,856)
Interest Expense	5,211,139	6,404,346	7,273,706	1,998,271
Depreciation	255,362	252,517	241,370	66,310
Net Impairment Losses on Loans and Advances	1,515,912	1,109,301	433,043	118,968
Net Impairment Losses on Investment Securities	61,892	89,951	179,774	49,388
Other Provisions	30,584	12,940	12,969	3,563
Dividend Income	(75,737)	(84,145)	(86,041)	(23,638)
Net Gain on Sale of Property and Equipment	_	(75,822)	(159)	(44)
Net Gain on Sale of Available-for-Sale Securities	(107,991)	(12,377)	(76,377)	(20,893)
Amortisation of Intangible Assets	76,207	78,505	79,775	21,916
Net Amortisation of Premium or Discount on				
Financial Investments	(96,487)	(25,906)	(27,148)	(7,458)
Net Share of Results of Associates	(150,810)	(231,418)	(178,566)	(49,057)
—	(51,516)	34,274	(165,575)	(45,488)
Changes in:				
Due from Banks	(6,646,294)	(1,859,629)	(1,338,061)	(367,599)
Loans and Advances to Customers	(40,192,238)	(28,527,250)	(50,595,177)	(13,899,774)
Other Assets	(775,826)	(43,723)	(372,896)	(102,444)
Due to Banks	(11,608,356)	10,545,662	14,167,893	3,892,278
Customer Deposits	32,901,823	24,798,808	37,698,823	10,356,820
Other Liabilities	188,415	1,543,275	(2,391,977)	(657,137)
Cash (used in) from Operations	(26,183,992)	6,491,417	(2,996,970)	(823,343)
Interest Received	16,045,288	18,439,829	19,546,140	5,369,819
Interest Paid	(5,659,368)	(5,724,205)	(7,600,125)	(2,087,946)
Dividends Received	75,737	84,145	86,041	23,638
Income Tax Paid	(214,692)	(524,930)	(661,824)	(181,820)
Other Provisions Paid	(2,390)	(3,414)	(5,372)	(1,476)
Net Cash from (used in) Operating Activities	(15,939,417)	18,762,842	8,367,890	2,298,871
Cash Flows from Investing Activities:	(22.0(2.100))	(22,052,(42))	(71,072,020)	(10,505,(12))
Acquisition of Investment Securities	(33,963,109)	(32,053,642)	(71,073,236)	(19,525,613)
Proceeds from Sale/Redemption of Investment	17 712 (00	42 214 442	55 220 (22	15 170 501
Securities Investments in Associates	17,713,698	42,314,443	55,220,622 (49,909)	15,170,501
	(103)	(2,101,929)	(49,909)	(13,711)
Acquisition of Subsidiary, Net of Cash Acquired	(4,718,558)	(601.001)	(200.201)	(70,752)
Acquisition of Property and Equipment	(272,449)	(691,901)	(290,301)	(79,753)
Proceeds from Sale of Property and Equipment	32,098	83,212	1,833	504
Net Cash from (used in) Investing Activities	(21,208,423)	7,550,183	(16,190,991)	(4,448,074)
Cash Flows from Financing Activities:				
Proceeds from Issue of Debt Securities	9,057,937	_	(5,460,750)	(1,500,206)
Proceeds from Other Borrowings	5,169,535	99,754	2,563,174	704,169
Dividends Paid	(4,197,226)	(4,887,261)	(5,231,852)	(1,437,322)
Net Cash from (used in) Financing Activities	10,030,246	(4,787,507)	(8,129,428)	(2,233,359)
Net Increase/(Decrease) in Cash and Cash				()))
Equivalents	(27,117,594)	21,525,518	(15,952,529)	(4,382,563)
Effect of Exchange Rate Fluctuations on Cash	((,-,-,-,-,-,-,)	(-,= 02,= 00)
Held	114,351	812,329	2,571,816	706,543
Cash and Cash Equivalents at 1 January	48,096,723	21,093,480	43,431,327	11,931,683
	21,093,480	43,431,327	30,050,614	8,255,663
Cash and Cash Equivalents at 31 December	21,075,700	13,527	50,050,017	0,433,003

Note: This column reflects a translation of Qatari Riyal amounts into U.S.\$ at an exchange rate of QR3.64 per U.S. dollar. (1)

INTERIM CONSOLIDATED STATEMENT OF CASH FLOWS DATA

	Nine-month period ended 30 September (Unaudited)				
	2015	2016	<i>2016</i> ⁽¹⁾		
	(QR)	(QR) (in thousands)	(U.S.\$)		
Cash Flows from Operating Activities	8,271,909	8,998,251	2,472,047		
Cash Flows from Investing Activities					
Acquisition of Investment Securities	(52,359,926)	(52,568,049)	(14,441,771)		
Proceeds from Sale/Redemption of Investment Securities	43,274,196	51,759,942	14,219,764		
Investments in Associates	(49,909)	—	_		
Acquisition of Subsidiary, net of cash acquired		(9,610,068)	(2,640,129)		
Purchase of Property and Equipment	(206,241)	(616,591)	(169,393)		
Proceeds from Sale of Property and Equipment	1,833	36	10		
Net Cash used in Investing Activities	(9,340,047)	(11,034,730)	(3,031,519)		
Cash Flows from Financing Activities Proceeds from Issuance of Instrument Eligible for Additional Tier					
1 Capital		10,000,000	2,747,253		
Proceeds from Debt Securities		10,436,998	2,867,307		
Repayment of Debt Securities		(784,871)	(215,624)		
Proceeds from Other Borrowings	1,123,654	9,307,712	2,557,064		
Repayment of Other Borrowings		(3,144,836)	(863,966)		
Dividends Paid	(5,231,687)	(2,463,095)	(676,674)		
Net Cash from (used in) Financing Activities	(4,108,033)	23,351,908	6,415,359		
Net Increase /(Decrease) in Cash and Cash Equivalents Effect of Exchange Rate Fluctuations on Cash and Cash	(5,176,171)	21,315,429	5,855,887		
Equivalents	2,098,782	(3,323,995)	(913,185)		
Cash and Cash Equivalents at 1 January	43,431,327	30,050,614	8,255,663		
Cash and Cash Equivalents at 30 September	40,353,938	48,042,048	13,198,365		

SELECTED RATIOS

		d for the year en 1 December	As at and for the nine- month period ended 30 September	
	2013	2014	2015	2016
Selected Ratios				
Cost to Income Ratio ⁽²⁾	20.4%	20.8%	21.5%	30.0%
Non-Performing Loans Ratio ⁽³⁾	1.6%	1.6%	1.4%	1.8%
Loan Loss Coverage Ratio ⁽⁴⁾	123.2%	124.2%	127.4%	130.0%
Loans to Deposits Ratio ⁽⁵⁾	93.0%	94.6%	98.3%	101.3%
Capital Adequacy Ratio ⁽⁶⁾⁽⁷⁾	15.6%	16.2%	16.3%	14.3%

Notes:

This column reflects a translation of Qatari Riyal amounts into U.S.\$ at an exchange rate of QR3.64 per U.S. dollar. (1)

This represents staff expenses, depreciation and other expenses divided by the operating income plus share of results of associates. (2)

(3) This represents Non-performing loans divided by gross loans and advances to customers.

This represents Allowance for Impairment of Loans and Advances to Customers divided by non-performing loans and advances. (4) This represents Allowance for impaintent of Datas and Advances to Customers divided by hor-performing totals and advances. This represents Net Loans and Advances to Customers divided by customer deposits. Margins held for direct and indirect credit facilities amounting to QR1.4 billion as at 31 December 2013, QR2.8 billion as at 31 December 2014 have been excluded in calculating the (5) customer deposits balance.

(6)

This represents total eligible capital divided by risk-weighted assets. Until 31 December 2013, Capital Adequacy Ratio was computed as per QCB Basel II requirements. With effect from 1 January 2014, (7) Capital Adequacy Ratio has been computed in accordance with QCB Basel III requirements.

BUSINESS DESCRIPTION OF THE ISSUER

General

The Issuer was incorporated as an exempted company with limited liability under the laws of the Cayman Islands on 18 October 2010 under the name QNB Finance Ltd (with registered number 246643). The registered office of the Issuer is at c/o Maples Corporate Services Limited, P.O. Box 309, Ugland House, Grand Cayman, KY1-1104, Cayman Islands. The issued share capital of the Issuer comprises 100 ordinary shares of par value U.S.\$1.00 each. The Issuer is a wholly-owned subsidiary of QNB.

Business/Principal Activities

The Issuer was established to raise capital through the issue of its U.S.\$1.5 billion 3.125 per cent. notes due 2015 issued on 16 November 2010, or any other financing instruments in accordance with its Memorandum of Association and Articles of Association, including the Notes.

On 27 April 2016, the Issuer established an AUD 2 billion debt issuance programme for the issuance of Australian dollar-denominated medium-term notes, which may be issued in the Australian wholesale capital market. As of the date of this Prospectus, no issuance has yet taken place under this programme.

The Issuer has not engaged, since its incorporation, in any activities other than those incidental to: (i) its registration as an exempted company; (ii) the authorisation and issue from time to time of the Notes and the execution and completion of other documents and matters related thereto; (iii) the ownership of such interests and other assets in relation to the Notes; (iv) the other matters contemplated in this Prospectus; (v) the authorisation and execution of the other documents referred to in this Prospectus to which it is or will be a party; and (vi) other matters which are incidental or ancillary to those activities.

The Issuer's ongoing activities will principally comprise: (i) the issue of the Notes (or any other financing instruments in accordance with its Memorandum of Association and Articles of Association); (ii) the entering into of any documents related to the issue of the Notes; and (iii) the exercise of related rights and powers and other activities referred to in this Prospectus or reasonably incidental to those activities.

Organisational Structure

The Issuer has no subsidiaries, employees or non-executive directors.

Management/Directors

The Directors of the Issuer and their respective business addresses and principal activities are:

Name	Business Address	Principal Activities
Mr. Abdulla Mubarak Al-Khalifa	c/o Qatar National Bank S.A.Q., P.O. Box 1000, Doha, Qatar	Qatar National Bank S.A.Q., Executive General Manager, Chief Business Officer
Ms. Noor Mohamed Al-Naimi	c/o Qatar National Bank S.A.Q., P.O. Box 1000, Doha, Qatar	Qatar National Bank S.A.Q., General Manager, Group Treasury

The Company Secretary of the Issuer is Maples Secretaries (Cayman) Limited ("**MSL**"), whose business address is P.O. Box 309, Ugland House, Grand Cayman, KY1-1104, Cayman Islands. The directors of MSL are Alasdair Robertson, David Brooks and Scott Somerville.

There are no potential conflicts of interest between the private interests or other duties of the Directors or the Company Secretary of the Issuer listed above and their duties to the Issuer.

Material Contracts

The Issuer has entered and will enter, on or subsequent to the issue of any Series of Notes under the Programme, into a Notes Loan Agreement with QNB, pursuant to which the Issuer provides the net proceeds received from the issue of the Notes to QNB. Under each Notes Loan Agreement, QNB agrees to repay the

proceeds of the loan made thereunder to the Issuer on the relevant maturity date of the Notes (subject to other relevant terms of that Notes Loan Agreement). In the case of each such issuance, the notes are guaranteed by QNB and the proceeds of each issuance made available to QNB pursuant to one or more Notes Loan Agreements, whereby QNB will be obligated to make payments to the Issuer that match the payment obligations of the Issuer under the Notes.

The following table sets forth a summary of the Issuer's outstanding Notes by maturity and currency of denomination, as at the date of this Prospectus:

Year of Maturity	USD	EUR	CHF	JPY	CNY	HKD	SGD	AUD	Total
				(U.S	5.\$ in millio	ns)			
2017	2,007	586	77	_	19	24	4	—	2,717
2018	4,142	615		221	212	20	14		5,224
2019	117	_	_	58	19	43		_	237
2020	1,000							23	1,023
2021	1,450		154	45					1,649
2023	·	22	103	_	_	60	_		185
Total	8,716	1,223	334	324	250	147	18	23	11,035

Financial Information

The Issuer's selected historical financial data as at and for the nine-month period ended 30 September 2016 and as at and for the year ended 31 December 2015 has been derived from the unaudited interim financial information as at and for the nine-month period ended 30 September 2016 and the audited financial statements as at and for the year ended 31 December 2015, in each case, of the Issuer (including the related notes thereto), respectively incorporated by reference in this Prospectus (collectively, the "Issuer Financial Statements"). The selected historical financial data set forth below should be read in conjunction with, and are qualified by reference to, the Issuer Financial Statements. The Issuer Financial Statements are available as described under "General Information". The results of operations for any period are not necessarily indicative of the results to be expected for any future period.

STATEMENT OF FINANCIAL POSITION DATA

	As at 31 December 2015	As at 30 September 2016
	(U.S.\$ in t	thousands)
		(Unaudited)
Assets:		
Due from Parent Company	6,034,706	11,786,475
Total Assets	6,034,706	11,786,475
Liabilities: Debt Securities Other Borrowings Other Liabilities Total Liabilities		6,908,735 4,820,725 57,015 11,786,475
Equity: Share Capital ⁽¹⁾ Retained Earnings Total Equity Total Liabilities and Equity		

STATEMENT OF COMPREHENSIVE INCOME DATA

	Year ended 31 December 2015	Nine months ended 30 September 2016	
	(U.S.\$ in thousands)		
		(Unaudited)	
Income:			
Interest Income	172,717	133,721	
Expenses:			
Interest Expense	(172,717)	(133,721)	
Profit for the Year/Period			
Total Comprehensive Income for the Year/Period			

STATEMENT OF CASH FLOW DATA

	Year ended 31 December 2015	Nine months ended 30 September 2016
	(U.S.\$ in thousands)	
		(Unaudited)
Net Cash from (used in) Operating Activities	5,725,522	(5,669,385)
Net Cash from Investing Activities	174,055	191,479
Net Cash from (used in) Financing Activities	(5,899,577)	5,477,906
Cash and cash equivalents	—	—

Note:

(1) The share capital of the Issuer is U.S.\$100.

BUSINESS DESCRIPTION OF THE QNB GROUP

Overview

QNB was established in 1964 as the country's first Qatari-owned commercial bank and is now the largest commercial bank in Qatar for which financial statements are published, and the largest bank in the Middle East and Africa ("**MEA**") region, where the bank has a strong focus. QNB is 50.0 per cent. owned by the Government, through the QIA, with the other 50.0 per cent. being publicly listed on the QSE. As at 30 September 2016, QNB had a market capitalisation of QR131.0 billion (U.S.\$36.0 billion), making QNB the largest bank overall listed on the QSE. Moreover, as at 30 June 2016 (the most recent date for which financial figures are publicly available for QSE listed banks), QNB held the largest market share of total assets by value at 55.3 per cent., loans and advances by value at 57.4 per cent. and customer deposits at 58.6 per cent. as compared to all other banks operating in Qatar (excluding the International Bank of Qatar ("**IBQ**"), for which published interim financial statements are not available).

QNB is one of the fastest growing banks in the MENA region, particularly in the GCC, having achieved compound annual growth rates in both net profit and total assets of 17.6 per cent. and 19.8 per cent., respectively, from the year ended and as at 31 December 2009 to the year ended and as at 31 December 2015. For the six-month period ended 30 June 2016 and the year ended 31 December 2015, QNB had the highest net profit of any bank in Qatar, amounting to QR6.3 billion (U.S.\$1.7 billion) and QR11.3 billion (U.S.\$3.1 billion), respectively. In addition, based on published financial statements of financial institutions in the GCC that publish such financial statements, QNB had the highest profits for the six-month period ended 30 June 2016 of any financial institution in the GCC that publishes financial statements.

QNB offers a broad suite of financial products and services to its customers, with business divisions focused on corporate banking, retail banking, international banking, asset and wealth management services and treasury. Through these business divisions, QNB caters to the needs of individual (including high-net-worth), corporates, institutional, government and government-related clients, both domestically and internationally. QNB also has the largest distribution network in Qatar, comprising 67 branches and service centres and more than 400 automatic teller machine ("**ATM**") locations as at 30 September 2016.

Through a combination of QNB's own branches, representative offices, subsidiaries and associates, QNB is present in more than 30 countries around the world (including Qatar), primarily in the MENA region, having expanded its international network since 2005. QNB has achieved its extended regional coverage through a combination of organic growth and acquisitions. For example, in 2009, ONB established a new bank in Syria, QNB-Syria, in which QNB has a 50.8 per cent. equity ownership stake as at the date of this Prospectus. QNB also launched a new private bank in Switzerland in 2009. In 2011, QNB established branches in Lebanon and South Sudan. In addition, since 2005, QNB has acquired strategic ownership interests in banks throughout the MENA region, including a 34.5 per cent. stake in the Housing Bank for Trade & Finance (Jordan), a 50.8 per cent. stake in Mansour Bank (Iraq), a 40.0 per cent. stake in CBI (UAE) and a 99.96 per cent. stake in QNB Tunisia (Tunisia). In early 2011, QNB also acquired a 69.6 per cent. stake in QNB Indonesia (known as QNB Kesawan until November 2014) and in August 2012, it acquired a 49.0 per cent. stake in Bank of Commerce and Development (Libya), one of the country's leading private sector banks. On 31 March 2013, QNB acquired 97.12 per cent. of Société Générale's Egyptian unit, National Société Générale Bank ("NSGB"). On 4 July 2013, ONB commenced operations in India through a wholly-owned subsidiary and on 30 July 2013, QNB established a representative office in Shanghai. On 2 June 2014, QNB increased its stake in QNB Indonesia to 78.59 per cent. and on 7 November 2014, ONB further increased its stake in ONB Indonesia to 82.59 per cent. On 4 September 2014, QNB acquired 12.5 per cent. (taking into account the convertible preference shares acquired by QNB) of Ecobank, a leading pan-African bank, and later acquired an additional 11.0 per cent. on 15 September 2014, increasing the total stake held by QNB to 23.5 per cent. (taking into account the convertible preference shares acquired by QNB). Subsequently, in October 2014, Nedbank exercised its right to increase its stake in Ecobank to 20 per cent., reducing QNB's stake to 19.4 per cent. (taking into account the convertible preference shares held by QNB). In January 2015, QNB increased its stake in Ecobank in various tranches, resulting in QNB holding a stake of 20.0 per cent. in Ecobank (taking into account the convertible preference shares held by QNB). On 13 October 2016, QNB excercised its option to convert its preference shares in Ecobank into ordinary shares. On 30 March 2015, QNB commenced operations at a new representative office in Ho Chi Minh City, Vietnam. On 15 June 2016, the QNB Group completed the acquisition of 99.81 per cent. of the shares of Finansbank A.Ş. (now known as QNB Finansbank) from NBG. See also "Competitive Strengths-Leading Regional Presence and Growing International Network".

QNB has launched a wide range of initiatives in Qatar, where the Qatar operations of QNB's corporate banking services accounted for 64.8 per cent. of total segment profit for the year ended 31 December 2015 and 57.7 per cent. of total segment profit for the nine-month period ended 30 September 2016. In 2008, for example, QNB established QNB Capital LLC ("QNB Capital"), a QFC-registered entity, to provide high quality investment banking and advisory services in Qatar and the MENA region. QNB Capital is split primarily into six business divisions focusing on: (i) mergers and acquisitions; (ii) equity capital markets; (iii) debt capital markets; (iv) strategic advisory; (v) project finance and infrastructure; and (vi) asset management.

Since its inception, ONB Capital has been mandated on a number of high-profile transactions, supporting ONB's market-leading position in the area of corporate finance and advisory services in Oatar. Specifically, ONB Capital has acted as a joint lead manager on a number of local, regional and international sovereign and corporate bond and sukuk offerings totalling over U.S.\$31 billion over the last five years. In June 2016, ONB Capital acted as a joint lead manager for the State of Qatar's U.S.\$9 billion triple tranche bond issuance, the largest bond issuance in the MENA region to date. In addition, QNB Capital has acted as a joint lead manager on four other bond and sukuk transactions totalling U.S.\$2.5 billion in 2016 to date. ONB Capital has also provided financial advice in connection with the merger of a number of Qatar-based entities, including the sale of QP's Amwaj operation to Gulf International Services and on the merger between Qatar Navigation and Qatar Shipping, one of the largest public company mergers ever undertaken in Qatar. During 2015 and 2016, QNB Capital advised the QNB Group on its successful acquisition of Finansbank A.S. (now known as QNB Finansbank) in Turkey, a transaction with a value of EUR 2.71 billion (QR11.0 billion). QNB Capital continues to provide financial and strategic advisory services to a number of Qatari companies across various mandates, including companies considering an initial public offering, a cross-border acquisition in the hospitality sector, capital restructuring for a manufacturing company and advising government related entities on utilising public-private partnership models for large scale projects based in Qatar. In addition, QNB Capital advises on and undertakes the asset management of a large real estate portfolio predominantly based in Europe that includes properties such as the Shard in London.

QNB believes that its direct involvement in many of the largest transactions involving Qatar locally and internationally provides QNB Capital with a competitive advantage in this area.

QNB's conservative credit policy and effective utilisation of risk management tools has enabled the QNB Group to maintain a high quality loan portfolio. QNB had a non-performing loan ratio (the ratio of non-performing loans to gross loans) of 1.4 per cent. as at 31 December 2015 and 1.8 per cent. as at 30 September 2016, with a corresponding loan loss coverage ratio (the ratio of allowance for impairment of loans and advances to non-performing loans) of 127.4 per cent. as at 31 December 2015 and 130 per cent. as at 30 September 2016. Moreover, as at 31 December 2015 and 30 September 2016, QNB's total capital adequacy ratio stood at 16.3 per cent. and 14.3 per cent., respectively, which is above the 10 per cent. minimum threshold set by the QCB and the 8 per cent. minimum threshold set by the QCB Basel II requirements for the year ended 31 December 2015. QCB currently implements a minimum threshold of 12.5 per cent. (including a capital conservation buffer of 2.5 per cent.) under QCB Basel III requirements. In addition, QNB's total assets increased by QR174.5 billion (U.S.\$48 billion), or 32.4 per cent., from QR538.6 billion (U.S.\$148 billion) as at 31 December 2015 to QR713.1 billion (U.S.\$195.9 billion) as at 30 September 2016.

As a result of QNB's historically strong operating performance and financial condition, QNB has the highest credit rating among banks operating in Qatar and is among the highest rated banks in the GCC and MENA region with current long-term ratings of Aa3 (Moody's Investors Service), A+ (Standard & Poor's Ratings Services), AA- (Fitch Ratings) and AA- (Capital Intelligence). In addition, QNB has demonstrated its ability to raise additional capital through its May 2011 U.S.\$3.5 billion rights offer (which was fully subscribed), and its ability to issue debt instruments through its February 2012 U.S.\$1.0 billion debt issuance under the Programme, its November 2012 U.S.\$1.0 billion debt issuance under the Programme, its April 2013 U.S.\$1.0 billion debt issuance under the Programme, its May 2016 U.S.\$1.1 billion debt issuance under the Programme, its August 2016 U.S.\$1.0 billion debt issuance under the Programme, its August 2016 U.S.\$1.0 billion debt issuance under the Programme, its August 2016 U.S.\$1.0 billion debt issuance under the Programme, its August 2016 U.S.\$1.0 billion debt issuance under the Programme, its August 2016 U.S.\$1.0 billion debt issuance under the Programme and its August 2016 U.S.\$1.0 billion debt issuance under the Programme and its August 2016 U.S.\$1.0 billion debt issuance under the Programme. Additionally, in May 2016, QNB entered into a EUR 2.25 billion senior unsecured term loan facility with a syndicate of international banks and, in June 2016, QNB issued its inaugural QR10 billion Additional Tier 1 Perpetual Capital Notes, which represented the largest issuance of Tier 1 capital instruments in the MEA region to date. Since 2013, QNB has been ranked as one of the world's strongest banks by Bloomberg Markets and has consistently been rated as one of the top 50 safest banks in the world, according to the Global Finance Magazine. In 2016, the Banker magazine ranked QNB in the

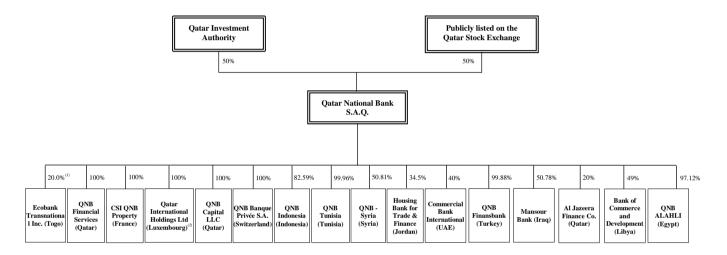
world's top 100 banks. The QNB brand has also maintained its ranking as the most valuable bank brand in the MEA region, according to Brand Finance magazine.

Management believes that QNB is well positioned to leverage its strengths and capitalise on the opportunities to continue its growth in an effort to achieve its objective to be recognised as the largest financial institution within the MEA region, as measured by both net profit and total assets.

Ownership and Operational Structure of the QNB Group

QNB's shareholding structure has remained stable since its incorporation, when it was established by Emiri Decree No. (7) of 1964. QNB, which is structured as a holding company, is currently 50.0 per cent. owned by the State, through the QIA, with the remaining 50.0 per cent. being publicly listed on the QSE. See *"Management—Directors' and Senior Managers' Interests"*. Moreover, the QIA has demonstrated its support of QNB by keeping its equity ownership unchanged, having participated in rights issues in 2008 and 2011.

The organisational structure chart below sets forth the shareholding structure of the QNB Group as at the date of this Prospectus:



Notes:

(1) Taking into account the convertible preference shares held by QNB, QNB's shareholding in Ecobank is 20.0 per cent.

(2) Ansbacher Group Holdings Limited (Luxembourg) is held indirectly through QNB International Holdings Ltd (Luxembourg).

Competitive Strengths

QNB believes that its business is characterised by the competitive strengths discussed below, and that these competitive strengths position QNB to successfully implement its strategy and to continue its growth plans.

Leading Domestic Presence

QNB is the largest commercial bank in Qatar and, as at 30 June 2016 (the most recent date for which figures are publicly available for QSE listed banks), held the largest market share of total assets by value (55.3 per cent.), loans and advances by value (57.4 per cent.) and customer deposits (58.6 per cent.) as compared to all other Qatari banks (based on the published financial statements of all banks in Qatar, excluding IBQ, for which published interim financial statements are not available). QNB believes that its substantial market share lead over its competitors, as well as its long history, extensive distribution network, broad suite of innovative financial products and services, and positive brand recognition are some of its key strengths. These strengths, coupled with QNB's strong operating performance and financial position, are expected to assist QNB in its customer retention and acquisition efforts and to help QNB to achieve further growth as Qatar's economy continues to grow.

Excluding the convertible preference shares held by QNB, QNB's shareholding in Ecobank is 18.0 per cent. On 13 October 2016, QNB excercised its option to convert its preference shares in Ecobank into ordinary shares.

Leading Regional Presence and Growing International Network

Through a combination of QNB's own branches, representative offices, subsidiaries and associates, QNB is present in more than 30 countries, including Qatar, Algeria, Bahrain, China, Egypt, France, Jordan, India, Kuwait, Lebanon, Libya, Indonesia, Iran, Iraq, Mauritania, Myanmar, Oman, Palestine (West Bank), Singapore, Sudan, South Sudan, Switzerland, Syria, Tunisia, Turkey, the UAE, the United Kingdom, Vietnam and Yemen. QNB's regional presence and international network exceeds the international coverage of any other Qatari bank. Furthermore, the QNB Group maintains and adheres to its risk management, compliance and internal control policies and procedures in its international operations. ONB's head office directly oversees and supervises risk management, compliance and internal control policies and procedures of the ONB Group's international operations in certain high risk countries such as Sudan and Syria. Given ONB's successful international expansion undertaken through a combination of organic growth and acquisitions, ONB believes that it is well positioned to enhance further its international presence. ONB also believes that its continued international growth and expansion will diversify ONB's business activities and geographical coverage and, in turn, reduce its reliance on the Qatari market. For example, on 31 March 2013, QNB completed the acquisition of a controlling stake in NSGB, representing 97.12 per cent. of its total share capital, which included Société Générale's entire stake of 77.17 per cent. and a further 19.95 per cent. stake acquired by way of a mandatory tender offer at a total cost of QR8.7 billion. NSGB (now QNB ALAHLI), an Egypt-based bank, was founded in 1978 and is the second largest private bank in Egypt with 201 branches across the country and more than 5,600 employees and has assets of U.S.\$17.1 billion as at 30 September 2016.

On 22 January 2013, QNB acquired an additional 49.96 per cent. stake in QNB-Tunisia at a cost of U.S.\$64.5 million, bringing its total shareholding to 99.96 per cent. It had previously purchased a 50 per cent. stake in 2008.

On 4 July 2013, QNB commenced operations in India having received all regulatory approvals required to establish a fully-owned subsidiary under the name of "QNB India Private Limited", which offers consultancy and advisory services in investment and finance for Middle Eastern companies looking to establish business and/or invest in India. In addition, as part of its international expansion strategy, QNB plans to expand in selected countries in the MENA region, such as Morocco.

On 30 July 2013, QNB commenced operations of its Qatar National Bank S.A.Q. Shanghai Representative Office after receiving all of the required regulatory approvals. The main activity of QNB's Shanghai representative office will be extending intermediary services in the field of investment and trade with Middle Eastern companies that are looking to establish their business or invest money in China. QNB's Shanghai representative office will also act as a liaison with Chinese companies that are looking to expand into the ever growing Middle Eastern market and facilitate investments by Chinese companies in the Middle East.

On 4 September 2014, QNB acquired 12.5 per cent. (taking into account the convertible preference shares acquired by QNB) of Ecobank, a leading pan-African bank. QNB later acquired an additional 11.0 per cent. on 15 September 2014, increasing the total stake held by QNB to 23.5 per cent. (taking into account the convertible preference shares acquired by QNB). Subsequently, in October 2014, Nedbank exercised its right to increase its stake in Ecobank to 20 per cent., reducing QNB's stake to 19.4 per cent. (taking into account the convertible preference shares held by QNB). In January 2015, QNB increased its stake in Ecobank in various tranches, resulting in QNB holding a stake of 20.0 per cent. in Ecobank (taking into account the convertible preference shares held by QNB). On 13 October 2016, QNB excercised its option to convert its preference shares in Ecobank into ordinary shares. The acquisitions have enabled the QNB Group to become a significant shareholder of Ecobank, while strengthening the partnership with the bank. The QNB Group believes the acquisition is a fundamental step towards achieving QNB's long-term strategic vision (See "*Strategy*").

On 30 March 2015, QNB commenced operations at a new representative office in Ho Chi Minh City, Vietnam. QNB Group's strategy in respect of this representative office is to promote the development of trade flows between Qatar and Vietnam and provide trade and investment intermediary services for companies in the Middle East that intend to establish their business or to invest in Vietnam. In addition, QNB will also act as a liaison with Vietnamese companies that intend to expand into the Middle East market.

In 2016, QNB Group established a representative office in Myanmar after receiving approval from the Central Bank of Myanmar. Following approval from the Saudi Arabian Cabinet in 2015, QNB received

approval this year for a branch licence from the Saudi Arabia Monetary Agency ("SAMA"). In these two markets, QNB will support the various economic development initiatives underway by initially offering its broad suite of wholesale and commercial banking products and services and leveraging its in-depth expertise in areas such as structured/project finance and transaction banking.

On 15 June 2016, the QNB Group completed the acquisition of 99.81 per cent. of the shares of Finansbank A.Ş. (now known as QNB Finansbank) from NBG for EUR 2.71 billion (QR11.0 billion). QNB has subsequently increased its ownership stake in QNB Finansbank from 99.81 per cent. to 99.88 per cent. by purchasing shares from minority shareholders for a total cost of QR12.3 million (U.S.\$3.4 million). QNB Finansbank, which was incorporated in 1987, is the fifth-largest privately owned universal bank by total assets, customer deposits and loans in Turkey. As of 30 September 2016, QNB Finansbank had U.S.\$32.4 billion of total assets, U.S.\$21.4 billion in net loans and U.S.\$16.9 billion in customer deposits.

With the addition of QNB Finansbank to its network and access to a new market, QNB Group has further extended its international presence, having already seen interest from both regional companies doing business in Turkey and from Turkish contractors and businesses based in the MEA region. Following the acquisition of QNB Finansbank, QNB Group has begun to work closely with such businesses towards an integrated offering from and into Turkey vis-à-vis the other countries in which QNB operates.

In August 2016, QNB obtained approval from the Reserve Bank of India to open a branch in India and approval from the Central Bank of Cuba to open a representative office in Cuba.

Strong Operating Performance, Financial Position and Credit Ratings

QNB has historically been one of the best performing banks in Qatar and the MENA region. For the six months ended 30 June 2016 and the year ended 31 December 2015. ONB had the highest net profit of any bank in Oatar (based on the published financial statements of all commercial banks in Oatar, excluding IBO, for which published interim financial statements are not available), amounting to QR6.3 billion (U.S.\$1.7 billion) and QR11.3 billion (U.S.\$3.1 billion), respectively. Moreover, QNB's total assets increased by QR174.5 billion (U.S.\$48 billion), or 32.4 per cent., from QR538.6 billion (U.S.\$148 billion) as at 31 December 2015 to QR713.1 billion (U.S.\$195.9 billion) as at 30 September 2016. QNB's conservative credit policy and effective utilisation of risk management tools has enabled the QNB Group to maintain a high quality loan portfolio. For example, QNB had a non-performing loan ratio (the ratio of non-performing loans to total loans) of 1.8 per cent. as at 30 September 2016, with the corresponding coverage ratio (the ratio of allowance for impairment of loans and advances to non-performing loans) of 130 per cent., as compared to a non-performing loan ratio of 1.4 per cent. as at 31 December 2015, with the corresponding coverage ratio of 127.3 per cent. In addition, as at 30 September 2016, QNB's total capital adequacy ratio was 14.3 per cent., which is significantly above the 12.5 per cent. minimum threshold (including a capital conservation buffer of 2.5 per cent.) set by the QCB Basel III requirements. QNB has the highest credit rating among banks operating in Qatar and is among the highest rated banks in the MENA region. QNB's current long-term ratings are Aa3 (Moody's Investors Service), A+ (Standard & Poor's Ratings Services), AA- (Fitch Ratings) and AA- (Capital Intelligence). QNB believes that its strong operating performance and financial condition, together with its investment grade credit ratings, will enable QNB to take advantage of new opportunities in the MENA region and internationally thus enabling ONB to continue its international growth and expansion strategy.

Strong Qatari Government Support

QNB's shareholding structure has remained stable since its incorporation in 1964, when it was established by Emiri Decree No. (7) of 1964. QNB is currently, and has always been, 50.0 per cent. owned by the Government. The Government's stake is currently held through the QIA with the remaining 50.0 per cent. listed on the QSE and held publicly. The QIA has demonstrated its support of QNB by maintaining a constant equity ownership through participating in rights issues in 2008 and 2011. Furthermore, the Government's recent financial support initiatives extended to domestic banks listed on the QSE (including QNB) during the 2008-2009 global financial crisis demonstrated the Government's willingness to maintain investor confidence in the Qatari economy as well as the Qatari banking sector. As part of the initiatives taken by the Government to support domestic banks listed on the QSE, QNB sold a portion of its portfolio of Qatari equity securities to the Government in March 2009, receiving a proportion of the support in such programme offered by the Government to seven of the nine domestic banks listed on the QSE by reference to its market share of bank exposure to listed equities in Qatar. In June 2009, the Government purchased certain loans, advances and

other exposures relating to the real estate sector from QNB and a number of other Qatari domestic banks for an aggregate amount of QR15.5 billion (U.S.\$4.3 billion), with QNB receiving a portion of the amount by reference to its market share of bank exposure to real estate in Qatar. Overall, QNB believes that this financial support ensured that the Qatari banking sector as a whole remained liquid and also that it fostered investor confidence. QNB also believes that it will continue to benefit, both directly and indirectly, from its strong ties to the Government.

Exposure to High-Value Transactions

ONB Capital continues to be mandated on high-profile transactions, supporting ONB's market-leading position in the area of corporate finance and financial and strategic advisory services. Since its establishment as the investment banking arm of QNB, QNB Capital has advised on most of the largest debt and equity transactions involving Qatar, including acting as a joint lead manager in connection with a number of sovereign and corporate bond offerings totalling over U.S.\$31 billion over the last five years. In June 2016, QNB Capital acted as a joint lead manager for the State of Qatar's U.S.\$9 billion triple tranche bond issuance, the largest bond issuance in the MENA region to date. In addition, ONB Capital has acted as a joint lead manager on four other bond and sukuk transactions totalling U.S.\$2.5 billion in 2016 to date. QNB Capital has also provided financial advice in connection with the merger of a number of Qatar-based entities, including the sale of QP's Amwaj operation to Gulf International Services and on the merger between Qatar Navigation and Oatar Shipping, one of the largest public company mergers ever undertaken in Oatar. ONB Capital was also the lead financial advisor for the U.S.\$885 million initial public offering of Mesaieed Petrochemical Holding Company that was listed on the QSE in 2014. During 2016, QNB Capital advised the QNB Group on its successful acquisition of Finansbank A.Ş. (now known as QNB Finansbank) in Turkey, a transaction with a value of EUR 2.71 billion (QR11.0 billion). QNB Capital continues to provide financial and strategic advisory services to a number of Qatari companies across various mandates, including companies considering an initial public offering, a cross-border acquisition in the hospitality sector, capital restructuring for a manufacturing company and advising government-related entities on utilising publicprivate partnership models for large scale projects based in Qatar. QNB believes that the increasingly important role that Qatar plays internationally, coupled with global appetite for investing in the GCC (and Oatar in particular) and the MENA region, will provide increased opportunities for ONB Capital to create new revenue streams.

Experienced Management Team and Commitment to Corporate Governance

QNB Group believes in the value of its people and particularly the value of its experienced management team. The QNB Group Chairman, H.E. Mr. Ali Shareef Al-Emadi, has over 20 years of experience in the banking sector, including eight years serving as Group Chief Executive Officer of the QNB Group, until his appointment as Minister of Finance in June 2013.

Day-to-day management of the QNB Group is entrusted to its Chief Executive Officer, Mr. Ali Ahmed Al-Kuwari, who has almost 25 years of experience in the banking sector, including seven years serving as Chief Business Officer of the QNB Group. Mr. Al-Kuwari is aided by an experienced executive management team. All of the senior members of QNB's Board of Directors and executive management team have extensive knowledge of the banking sector in Qatar and the MENA region and bring with them a wealth of experience in leading financial institutions with an international presence.

QNB's Board of Directors sets the standard for a robust and effective corporate governance framework for the entire QNB Group. Management believes that corporate governance is a matter of vital importance and a fundamental part of the business practices of the QNB Group and that the combination of an existing team of highly experienced professionals, coupled with best practice corporate governance standards, positions the QNB Group well for future growth.

Commitment to Training and Development of Personnel

QNB is committed to the training and development of its employees, having created and implemented a number of training and development programmes for both domestic and international staff. QNB has also introduced a Management Development Programme, an Executive Development Programme in conjunction with Duke University and a Graduate Development Programme all in an effort to reinforce QNB's commitment to the development of its staff. In 2014, QNB also introduced the "QNB Leadership Development Programme", a specialised development programme for senior management in Qatar.

Management believes that QNB is unique in this approach to training and development and that, with the current policies in place, a new generation of business leaders will continue to drive QNB's historical success.

In 2016, QNB launched its 'Career Progression and Career Options' project for more than 140 nominated staff (including 122 Qatari nationals) in selected positions and business groups. The project, which reflects QNB's emphasis on career development and talent retention, entails a structured development plan with a particular focus on formal courses and certifications, as well as practical learning in the workplace through on-the-job training, projects and assignments.

Strategy

Over the last few years, QNB has achieved significant growth and profitability. Consequently, QNB Group is now the largest bank in the GCC and MEA region. ONB's key strengths are buttressed by several "core qualities", such as the strength of the QNB brand, robust cost controls, market leading capital ratios, broad sectoral expertise, prudent risk management and strong and growing relationships with the public and private sector in Qatar and also internationally. Two major drivers have driven the growth of the economy and the domestic banking sector in recent years. Firstly, the favourable macroeconomic environment in Oatar, driven by hydrocarbon revenues, a large investment spending programme and the resulting rapidly growing population. Secondly, the State's diversification drive (with the non-hydrocarbon sector growing 5.5 per cent. year-on-year as at the first quarter of 2016). These two factors have provided resilience in the face of declining oil prices to the economy and banking sector overall. QNB is committed to invest in Qatar's future and it continues today with significant financing support deployed on major projects that support the continued diversification drive. This is reflected by continued strong performance from QNB's Corporate portfolio. Secondly, QNB's international expansion has offered QNB the opportunity to enter new markets, where it has a competitive advantage and offer its wide range of products and services to a broader customer base, while leveraging its capabilities, in-depth expertise and diversified geographical reach. This is reflected by the increasingly strong performance of ONB's international operations, with loan contribution rising from 21.6 per cent, as at 31 December 2014 to 24.2 per cent, as at 31 December 2015 and the deposit contribution from 36.3 per cent. as at 31 December 2014 to 38.5 per cent. as at 31 December 2015. ONB's management believes that ONB's growth strategy is aligned with Oatar's overall objectives as a country and that, going forward, it is imperative for ONB to establish a significant presence in other markets and to maximise the strengths of its business while also diversifying sources of risk and earnings.

In 2005, QNB announced its commitment to expand internationally and in 2011 stated its Vision 2017: "To be a Middle East and Africa Icon". With its remarkable growth in the previous years, QNB has now become the largest financial institution in the MEA region, based on key financial metrics. Following a group-wide strategic review in 2014, QNB defined its Vision 2020 to become "one of the leading banks in Middle East, Africa and South East Asia". Although recent macroeconomic headwinds have presented challenges to its industry and its vision, the Middle East, Africa and Southeast Asia (the "MEASEA") continue to be the focal points for QNB Group's global growth. These regions require trade and investment flows to support the building of the foundations for socio-economic development such as infrastructure, including transport, real estate, power, telecoms, healthcare, education and tourism. This will, in turn, also drive population growth, consumer demand and consumption, resulting in higher economic growth across these markets. By strategically positioning its business in these key growth corridors, QNB is securing its vision to become the leading bank in MEASEA. Through its own network as well as through its partners and alliances, ONB has the necessary local knowledge, niche expertise and an understanding of the risks and opportunities to successfully create and capture significant value in those markets. This positively contributes to ONB's growth and adds additional strength to the QNB Group by diversifying its sources of revenue and profit. Furthermore, to realise this vision, QNB has developed a five-year strategy with an implementation roadmap, focused on organic and inorganic growth complemented by stepping up QNB's human capital and technology infrastructure. QNB regularly engages leading international management consulting firms to assist in developing its corporate or country strategies. ONB's corporate level strategy comprises the following key elements:

Consolidation and Strengthening of the Corporate Banking Line

QNB intends to further strengthen its market position by consolidating its corporate banking line, which has proven to be its strongest performing business line. The total segment revenue (operating income including share of results of associates) generated by QNB's corporate banking division (Qatar operations) amounted to

38.0 per cent., 53.4 per cent., 54.2 per cent. and 54.2 per cent. of the QNB Group's total segment revenue (operating income including share of results of associates) for the nine-month periods ended 30 September 2016 and 2015 and for the years ended 31 December 2015 and 31 December 2014, respectively. QNB believes that its corporate banking line has the potential for further growth in parallel with the rapid development of Qatar's economy. As part of this ongoing strategy, the QNB Group established QNB Capital in 2008, through which QNB has participated in a number of key Government and quasi-Government financial mandates. Reflecting Qatar's economy, the management of QNB believes that these key opportunities in the corporate banking line are primarily within the oil and gas, utilities, telecommunications, real estate, aviation, health and education sectors. Accordingly, QNB Capital is targeting these sectors, particularly transactions involving private corporate clients and major governmental contracts, as well as leveraging its experience in arranging Qatari Riyal denominated facilities. QNB also believes that it is well-placed to further strengthen its corporate clients internationally.

Geographic Expansion and Diversification

International expansion is one of the key cornerstones of QNB's strategy to achieve its vision of becoming a leading Middle East, Africa and South East Asian bank by 2020. In line with this vision, QNB will continue to strategically invest in markets that expand its geographic footprint while ensuring adequate due diligence is conducted. These regions have several of the world's fastest-growing markets, fuelled by ongoing improvement in business conditions, favourable demographics and increasing globalisation. Furthermore, there are significant trade and investment flows within and across these regions, which QNB, as financial intermediary, could facilitate. Growth in these regions is key to QNB achieving its goals, and this is shown not just with QNB's history but also by its recent alliance with Ecobank, a key player in the Middle Africa market. Across QNB's defined geography, new markets would be considered from the following perspectives: the macroeconomic outlook, banking sector penetration, growth potential (competitive attractiveness) and regulatory requirements for market entry. See also "*—Competitive Strengths—Leading Regional Presence and Growing International Network*" and "*—Recent Developments*".

QNB believes that its investments in established banking sectors, such as Switzerland, coupled with its investments in emerging markets, will allow QNB to diversify its geographical sources of revenues. The QNB Group seeks to benefit from such diversification by obtaining stable returns from mature markets while gaining higher returns and growth rates from higher risk emerging markets. Although international expansion continues to be an integral part of QNB's growth strategy, in response to global economic realities over the past several years, QNB has adopted a cautious approach to its international expansion activities.

ONB intends to further its international expansion into markets in which some of its existing clients are particularly active through a combination of organic growth and carefully planned acquisitions. QNB believes that a wider geographical presence gained through such expansion will reduce the QNB Group's exposure to certain economic risks in the event of any economic downturn and, in turn, provide stability to its financial position. See "Overview of the Business-International Banking". QNB also intends to focus on cross-selling its existing products and services, leveraging its dominant market position in Qatar, to markets in the GCC, MENA and wider regions, and will focus on both conventional and Islamic banking in international markets, as QNB deems appropriate. QNB will continue to consider and review potential acquisition targets as well as other investment opportunities, if and when they present themselves. QNB evaluates and, in certain cases, engages in discussions and negotiations regarding these types of opportunities on a continual basis, some of which, if acted upon, could have a material impact on the business, financial condition, results of operations and prospects of the QNB Group. See "Risk Factors-Factors that may affect QNB's ability to fulfil its obligations under the Deed of Guarantee—QNB began its international expansion plans in 2005 and does not have a long track record of operating its recently established and acquired international businesses, which are located in emerging markets and are thus subject to various risks relating to emerging markets generally".

Diversified Product Offerings

QNB intends to diversify the QNB Group's product offerings, both conventional and Islamic, in order to increase and solidify its client base and fee-generating business. For example, the QNB Group has already established "QNB First", a retail banking service targeted at high-income individuals. Furthermore, QNB began offering new brokerage services in May 2011 through QNB's wholly-owned subsidiary, QNB Financial Services ("QNB FS"). In September 2014, QNB also announced seven new product offerings, to

meet the growing market and customer demands within the SME sector in Qatar. Through its new branches and investments, the QNB Group will offer a mixture of conventional corporate and retail banking products and services to address the needs of local customers of certain selected markets where QNB believes it has a competitive advantage and its offering is differentiated. By creating new income streams in selected markets, the QNB Group seeks to reduce its exposure to the risks inherent in banking business through diversification of its product offerings, revenue stream, as well as customers.

Operational Performance throughout the QNB Group

One of the QNB Group's main strategic initiatives is to maximise its operational performance in order to further increase its market share by (i) developing products that address the customers' needs, (ii) realising operational and financial synergies across the QNB Group and (iii) utilising the experience of the QNB Group's management to oversee the operational performance across its regional and international network. QNB seeks to increase its operational performance by improving its asset quality through risk management and investing in strong IT infrastructure to centralise data processing and operational risk management policy. Through QNB's software system and risk management policy, QNB monitors key risk areas and effectively manages liquidity and funding requirements.

Maintaining a High Quality Debt Portfolio through its Risk Management Programme

The QNB Group is focused on minimising its exposure to credit risks through the maintenance and improvement of a thorough risk management programme and organised control system. The QNB Group has in place a conservative credit and risk assessment programme that has supported its strong and stable growth across the MENA region in recent years. The QNB Group continues to seek profitable opportunities in lending while employing a conservative approach towards risk management. See "*Risk Management*".

Operating Performance and Financial Position

Operating Segments of Business

The QNB Group is primarily organised into four operating segments of business: (i) corporate banking, (ii) consumer banking, (iii) asset and wealth management, and (iv) international banking. The table below shows the contribution that each of these operating segments made to consolidated net profit and consolidated total assets for the nine-month period ended and as at 30 September 2016, respectively, as compared to the prior respective period:

	Q	atar Operation	s			
	Corporate Banking	Consumer Banking	Asset and Wealth Management	International Banking ⁽¹⁾	Unallocated and Intra- group Transactions	Total
			· · · · · · · · · · · · · · · · · · ·	udited)		
			(QR in th	iousands)		
As at and for the nine-month						
period ended 30 September 2016:						
Total Segment Revenue (Operating Income including Share of Results						
of Associates)	6,662,927	587,949	677.752	9,558,809	61,754	17,549,191
Segment Profit ⁽²⁾	5,573,242	109,342	386,162	3,745,423	(161,017)	9,653,152
Segment Investments	47,508,731		24,735	44,735,114		92,268,580
Segment Loans and Advances	290,639,265	9,921,335	18,747,603	187,826,276	_	507,134,479
Segment Customer Deposits	178,769,808	22,730,421	46,257,159	252,762,588	_	500,519,976
Segment Assets	439,622,914	23,912,503	47,764,690	399,361,864	(197,515,786)	713,146,185
As at and for the nine-month						
period ended 30 September 2015:						
Total Segment Revenue (Operating						
Income including Share of Results	< <0 0 000	500.000				10.054.050
of Associates)	6,602,999	583,320	689,267	4,445,576	55,217	12,376,379
Segment Profit ⁽²⁾	5,702,082	110,725	337,847	2,636,963	(66,910)	8,720,707
Segment Investments	48,539,746		23,346	26,151,087	—	74,714,179
Segment Loans and Advances	250,158,229	9,603,300	19,830,218	86,975,558	—	366,567,305
Segment Customer Deposits	167,590,673	21,483,309	46,863,538	145,287,790	(120 276 991)	381,225,310
Segment Assets	347,893,744	22,410,431	47,956,952	232,007,466	(129,376,881)	520,891,712

Notes:

(1) Includes QNB ALAHLI and other subsidiaries.

(2) Attributable to the equity holders of QNB.

The table below shows the contribution that QNB's five principal business divisions made to the QNB Group (see "*Description of The QNB Group—Overview of the Business*") as at and for the years ended 31 December 2015, 2014 and 2013, respectively. The QNB Group does not, for reporting purposes, treat Treasury as a separate reporting segment and it is reported as part of corporate banking.

Qatar Operations

_	Corporate Banking	Consumer Banking	Asset and Wealth Management	International Banking ⁽³⁾	QNB ALAHLI	Unallocated and Intra- group Transactions	Total
As at and for the year			(QR in thousands)			
ended 31 December 2015: Total Segment Revenue (Operating Income including Share of Results							
of Associates)	8,824,808	722,942	855,351	5,829,084	—	36,189	16,268,374
Segment Profit ⁽²⁾	7,301,958	93,602	517,812	3,443,441	—	(92,571)	11,264,242
Segment Assets As at and for the year ended 31 December 2014: Total Segment Revenue (Operating Income including Share of Results	376,540,078	22,904,930	46,490,602	246,111,429		(153,439,899)	538,607,140
of Associates)	8,564,122	693,479	829,284	5,542,056	—	158,961	15,787,902
Segment Profit ⁽²⁾	7,181,561 335,002,218	86,420 20,634,806	450,881 42,694,138	2,876,476 208,563,650	—	(140,637) (120,538,136)	10,454,701 486,356,676
Segment Assets As at and for the year ended 31 December 2013: Total Segment Revenue (Operating Income including Share of Results	555,002,218	20,034,800	42,094,138	208,303,030	_	(120,538,130)	480,330,070
of Associates)	8,176,428	643,273	775,663	2,621,776	2,390,525	109,494	14,717,159
Segment Profit ⁽²⁾	6,526,747	87,298	434,515	1,778,186	841,332	(189,441)	9,478,637
Segment Assets	318,124,784	17,088,527	41,859,006	141,840,022	43,056,856	(118,483,087)	443,486,108

Notes:

(1) Treasury contributes income to Corporate Banking for financial reporting purposes.

(2) Attributable to the equity holders of QNB.

(3) With effect from 2014, International Banking includes QNB ALAHLI and other subsidiaries.

Set forth below is a brief discussion of QNB's consolidated operating performance and financial position as at and for the nine-month period ended 30 September 2016, as compared to the corresponding nine-month period for the prior year, QNB's consolidated operating performance and financial position as at and for the year ended 31 December 2015, as compared to the year ended 31 December 2014, and QNB's consolidated operating performance and financial position as at and for the year ended 31 December 2014, as compared to the year ended 31 December 2014, as compared to the year ended 31 December 2014, as compared to the year ended 31 December 2014.

Nine-Month Period Ended and as at 30 September 2016 Compared to Nine-Month Period Ended and as at 30 September 2015

Operating Income

Operating income increased by QR5.5 billion (U.S.\$1.5 billion), or 45.8 per cent., to QR17.5 billion (U.S.\$4.8 billion) for the nine-month period ended 30 September 2016 from QR12 billion (U.S.\$3.3 billion) for the nine-month period ended 30 September 2015. This increase was primarily due to the increase in net interest income, which increased by QR4.1 billion (U.S.\$1.1 billion), or 42.6 per cent., to QR13.6 billion (U.S.\$3.7 billion) for the nine-month period ended 30 September 2016 from QR9.5 billion (U.S.\$2.6 billion) for the nine-month period ended 30 September 2016 from QR9.5 billion (U.S.\$2.6 billion) for the nine-month period ended 30 September 2015. The primary drivers for the foregoing increase in the various components of operating income were net interest income and improved management of costs.

Net Profit

The foregoing increase in operating income resulted in an increase in net profit by QR0.9 billion (U.S.\$0.3 billion), or 10.7 per cent., to QR9.7 billion (U.S.\$2.7 billion) for the nine-month period ended 30 September 2016 from QR8.8 billion (U.S.\$2.4 billion) for the nine-month period ended 30 September 2015.

Financial Position

Total assets increased by QR192.3 billion (U.S.\$52.8 billion), or 36.9 per cent., to QR713.1 billion (U.S.\$195.9 billion) as at 30 September 2016 from QR520.9 billion (U.S.\$143.1 billion) as at 30 September 2015. Contributing to this increase in total assets was an increase in loans and advances to customers which increased by QR140.6 billion (U.S.\$38.6 billion), or 38.3 per cent., to QR507.1 billion (U.S.\$139.3 billion) as at 30 September 2016 from QR366.6 billion (U.S.\$100.7 billion) as at 30 September 2015. In addition, total liabilities increased by QR176.5 billion (U.S.\$48.5 billion), or 38.3 per cent., to QR637.4 billion (U.S.\$175.1 billion) as at 30 September 2016 from QR460.9 billion (U.S.\$126.6 billion) as at 30 September 2015. The foregoing increases resulted in total equity increasing by QR15.7 billion (U.S.\$4.3 billion), or 26.2 per cent., to QR75.7 billion (U.S.\$20.8 billion) as at 30 September 2016 from QR60.0 billion (U.S.\$16.5 billion) as at 30 September 2015.

Year Ended and as at 31 December 2015 Compared to Year Ended and as at 31 December 2014

Operating Income

Operating income increased by QR0.5 billion (U.S.\$0.1 billion) or 3.2 per cent., to QR15.9 billion (U.S.\$4.4 billion) for the year ended 31 December 2015 from QR15.4 billion (U.S.\$4.2 billion) for the year ended 31 December 2014. This increase was primarily due to the increase in net interest income, which increased by QR0.5 billion (U.S.\$0.1 billion), or 3.9 per cent., to QR12.7 billion (U.S.\$3.5 billion) for the year ended 31 December 2015 from QR12.3 billion (U.S.\$3.4 billion) for the year ended 31 December 2015 from QR12.3 billion (U.S.\$3.4 billion) for the year ended 31 December 2015 from QR12.3 billion (U.S.\$3.4 billion) for the year ended 31 December 2014. The primary drivers for the foregoing increases in the various components of operating income were the increases in net interest income and improved management of costs.

Net Profit

The foregoing increase in operating income resulted in increasing net profit by QR0.8 billion (U.S.\$0.2 billion), or 7.7 per cent., to QR11.3 billion (U.S.\$3.1 billion) for the year ended 31 December 2015 from QR10.5 billion (U.S.\$2.9 billion) for the year ended 31 December 2014.

Financial Position

Total assets increased by QR52.3 billion (U.S.\$14.4 billion), or 10.7 per cent., to QR538.6 billion (U.S.\$148.0 billion) as at 31 December 2015 from QR486.4 billion (U.S.\$133.6 billion) as at 31 December 2014. Contributing to this increase in total assets was an increase in loans and advances to customers, which increased by QR50.2 billion (U.S.\$13.8 billion), or 14.8 per cent., to QR388.3 billion (U.S.\$106.7 billion) as at 31 December 2015 from QR338.1 billion (U.S.\$92.9 billion) as at 31 December 2014.

In addition, total liabilities increased by QR48.2 billion (U.S.\$13.2 billion), or 11.2 per cent., to QR476.6 billion (U.S.\$130.9 billion) as at 31 December 2015 from QR428.4 billion (U.S.\$117.7 billion) as at 31 December 2014. The foregoing increases in total assets and total liabilities resulted in total equity attributable to the equity holders of QNB increasing by QR4.1 billion (U.S.\$1.1 billion), or 7.2 per cent., to QR61.1 billion (U.S.\$16.8 billion) as at 31 December 2015 from QR57 billion (U.S.\$15.7 billion) as at 31 December 2014.

Year Ended and as at 31 December 2014 Compared to Year Ended and as at 31 December 2013

Operating Income

Operating income increased by QR1.0 billion (U.S.\$0.3 billion) or 6.7 per cent., to QR15.4 billion (U.S.\$4.2 billion) for the year ended 31 December 2014 from QR14.4 billion (U.S.\$4.0 billion) for the year ended 31 December 2013. This increase was primarily due to the increase in net interest income, which increased by QR0.7 billion (U.S.\$0.2 billion), or 6.1 per cent., to QR12.3 billion (U.S.\$3.4 billion) for the year ended 31

December 2014 from QR11.6 billion (U.S.\$3.2 billion) for the year ended 31 December 2013. Net fees and commission income increased by QR0.2 billion (U.S.\$0.05 billion), or 9.7 per cent., to QR2.1 billion (U.S.\$0.6 billion) for the year ended 31 December 2014 from QR1.9 billion (U.S.\$0.5 billion) for the year ended 31 December 2013. The primary drivers for the foregoing increases in the various components of operating income were the increases in net interest income and improved management of costs.

Net Profit

The foregoing increase in operating income resulted in increasing net profit by QR1.0 billion (U.S.\$0.3 billion), or 10.3 per cent., to QR10.5 billion (U.S.\$2.9 billion) for the year ended 31 December 2014 from QR9.5 billion (U.S.\$2.6 billion) for the year ended 31 December 2013.

Financial Position

Total assets increased by QR42.9 billion (U.S.\$11.8 billion), or 9.7 per cent., to QR486.4 billion (U.S.\$133.6 billion) as at 31 December 2014 from QR443.5 billion (U.S.\$121.8 billion) as at 31 December 2013. Contributing to this increase in total assets were loans and advances to customers, which increased by QR27.4 billion (U.S.\$7.5 billion), or 8.8 per cent., to QR338.1 billion (U.S.\$92.9 billion) as at 31 December 2014 from QR310.7 billion (U.S.\$85.4 billion) as at 31 December 2013.

In addition, total liabilities increased by QR38.6 billion (U.S.\$10.6 billion), or 9.9 per cent., to QR428.4 billion (U.S.\$117.7 billion) as at 31 December 2014 from QR389.8 billion (U.S.\$107.1 billion) as at 31 December 2013. The foregoing increases in total assets and total liabilities resulted in total equity attributable to the equity holders of QNB increasing by QR4.2 billion (U.S.\$1.1 billion), or 7.9 per cent., to QR57.0 billion (U.S.\$15.7 billion) as at 31 December 2014 from QR52.8 billion (U.S.\$14.5 billion) as at 31 December 2013.

Overview of the Business

Within the main operating segment of conventional banking, QNB has five principal divisions, as follows:

- **Corporate and Institutional Banking**: QNB's corporate and institutional banking division offers a full spectrum of products and services catering to the needs of diverse customers across sectors ranging from large corporates, contractors finance, commercial banking (traders and manufacturers), small and medium sized enterprises ("SMEs"), government and semi-government sector agencies, and financial institutions domestically, as well as providing support to international corporate and financial institutions. The products and services offered by the corporate banking division include structured and project finance, syndication, cash management and trade finance, as well as other commercial banking products and services through Treasury and Asset Management functions. Revenues of the corporate banking division are derived mainly from products and services provided to large corporates, medium-sized companies, contracting sectors, and government and semi-government organisations. QNB's corporate banking products and services are tailored to suit the particular needs of each client.
- **Retail Banking**: QNB's retail banking division offers a wide range of products and services to individuals in Qatar, where the retail banking sector is highly competitive. High-income/affluent individuals are served through QNB First. QNB's retail banking product and service offering includes current accounts, savings accounts, deposit accounts, credit and debit cards, travel insurance, personal loans, vehicle loans, mortgages, and safety deposit boxes. QNB also provides tailored accounts for expatriate Indians and Jordanians through arrangements with HDFC Bank and the Housing Bank for Trade & Finance, respectively. QNB has the largest distribution network in Qatar, comprising 67 branches and service centres and more than 400 ATM locations as at 30 September 2016.
- *International Banking*: QNB operates internationally, either directly or through its branches, representative offices, subsidiaries or associates, in more than 30 countries (including Qatar).
- Asset and Wealth Management: QNB commenced asset and wealth management services in 2005. QNB is the largest provider of asset management services in Qatar and has assets under management of QR12.8 billion (U.S.\$3.5 billion) as at 30 September 2016. QNB's asset

management suite of products consists of equities, local, regional and emerging markets, capital guaranteed products and fixed income products. This division also caters to the needs of high-networth investors through its private banking unit, QNB Private. QNB Private offers a broad array of onshore and offshore products as well as services tailored to the needs of the target segment. QNB FS, the first independently regulated, licensed brokerage unit launched by a bank in Qatar, is also a part of QNB's asset and wealth management services division. It commenced trading activities on the QSE in May 2011 and offers a multi-market, multi-currency trading platform with access to several GCC markets, including Qatar, the UAE and Oman. It also provides a trading solution for buying and selling securities in the U.S. and European markets.

• **Treasury**: QNB's treasury operations are primarily split into trading and sales activities. Trading activities consist of asset and liability management, foreign exchange, fixed income and derivatives trading. Sales activities are focused on corporate and retail customers, including high-net-worth individuals.

In addition to the five principal divisions mentioned above, the QNB Group also includes QNB Capital, which is an investment banking arm within the conventional banking segment of the QNB Group.

The table below shows the contribution that QNB's five principal business divisions (i.e., those discussed above along with QNB ALAHLI) made to the QNB Group as at and for the years ended 31 December 2015, 2014 and 2013. The QNB Group does not, for reporting purposes, treat Treasury as a separate reporting segment and it is reported as part of corporate banking.

	Q	atar Operation	IS				
-	Corporate Banking	Consumer Banking	Asset and Wealth Management	International Banking ⁽³⁾ (QR in the	QNB ALAHLI usands)	Unallocated and Intra- group Transactions	Total
As at and for the year ended 31 December 2015: Total Segment Revenue (Operating Income including Share of Results of Associates)	8,824,808	722,942	855,351	5.829.084		36,189	16,268,374
Segment Profit ⁽²⁾	7,301,958	93.602	517.812	3,443,441		(92,571)	11,264,242
Segment Assets	376,540,078	22,904,930	46,490,602	246,111,429	_	(153,439,899)	538,607,140
As at and for the year ended 31 December 2014: Total Segment Revenue (Operating Income including Share of Results							
of Associates)	8,564,122	693,479	829,284	5,542,056	—	158,961	15,787,902
Segment Profit ⁽²⁾	7,181,561	86,420	450,881	2,876,476	—	(140,637)	10,454,701
Segment Assets As at and for the year ended 31 December 2013: Total Segment Revenue (Operating Income including Share of Results	335,002,218	20,634,806	42,694,138	208,563,650	_	(120,538,136)	486,356,676
of Associates)	8,176,428	643,273	775,663	2,621,776	2,390,525	109,494	14,717,159
Segment Profit ⁽²⁾	6,526,747	87,298	434,515	1,778,186	841,332	(189,441)	9,478,637
Segment Assets	318,124,784	17,088,527	41,859,006	141,840,022	43,056,856	(118,483,087)	443,486,108

Notes:

(1) Treasury contributes income to Corporate Banking for financial reporting purposes.

(2) Attributable to the equity holders of QNB.

(3) With effect from 2014, International Banking includes QNB ALAHLI and other subsidiaries.

Corporate and Institutional Banking

The corporate and institutional banking division constitutes a significant part of the QNB Group's business, contributing 54.2 per cent., 54.2 per cent. and 55.6 per cent. to the QNB Group's total segment revenue (operating income including share of results of associates) for the years ended 31 December 2015, 2014 and 2013, respectively, and 38 per cent. and 53.4 per cent. for the nine-month periods ended 30 September 2016 and 2015, respectively. QNB's corporate and institutional banking division is further divided into client

relationship business units and support units (that support the operations of the client relationship business units). These client relationship business units are further divided into (i) Corporate and Government Clients and (ii) Financial Institutions and Correspondent Banking Clients. These are more fully described below:

Client Relationship Business Units: Corporate, Government, Financial Institutions and Correspondent Banking Clients

The corporate and institutional banking unit comprises the following:

- Large Corporates: This business unit provides a comprehensive suite of sophisticated banking products and services to both large local corporates and multi-national companies doing business in Qatar and globally. Its customers include large State-owned entities and quasi-Governmental entities such as QP, Ooredoo Q.S.C. ("**Ooredoo**"), Qatar Airways and Qatar Foundation. Other customers include large local business conglomerates as well as prominent multi-nationals operating in Qatar and those countries in which QNB Group either has a footprint or an interest.
- *Commercial Banking*: QNB offers a full range of depositary and credit-related banking services to medium-sized business customers in Qatar as well as across QNB's international network. The focus of the business unit is on financing the trade cycle as well as certain manufacturing activities. Industries and sectors predominantly include import and export of commodities; components, spare parts and tools; transport, vehicles and heavy equipment; "white goods", appliances and furnishings; foodstuffs, agricultural products and consumables; telecommunications equipment; foreign exchange; insurance services; brokers; and general commercial banking services.
- *SMEs*: QNB also has banking relationships with, and provides a wide range of corporate banking products and services to, its customers who are classified as SMEs and who have active operations within Qatar. These SME clients range from small and medium sized companies and family businesses to local Qatari entities who require specialist corporate banking services.
- Government and Semi-Government Sector: QNB provides services to various Governmental ministries and semi-Government agencies and is responsible for supervising the execution of orders and requests as well as advising the concerned authorities on the management and distribution of their capital and resources, as appropriate for each client.
- *Construction and Contracting Clients*: Various reputable, local and international construction and contracting clients use QNB's services for contractor finance as well as other products and services related to engineering and procurement contracts in both the public and private sectors. QNB's clients include top tier contractors operating in Qatar as well as across QNB's international network. The client base has grown recently along with the rapid expansion of the construction industry in Qatar and some other key markets in the GCC.
- *International Corporate Clients*: QNB provides the international network with support in offering a full range of banking services, including short-term and long-term banking facilities and services in meeting the needs of clients spread across QNB branches.
- *Financial Institutions and Correspondent Banking Clients*: QNB services financial institutions globally and has correspondent banking arrangements with more than 700 banks worldwide. This department is also responsible for QNB's banking relationships and financial services relationships with other banks, and is responsible for maintaining existing banking and financial services relationships and fostering new ones. In addition, this department coordinates with other internal departments, overseas branches and offices to expand QNB's market share position of direct trade and investment into Qatar.

Support Units

The various business units described above are supported by four dedicated units within QNB which employ product experts and work with the client relationship business units to deliver the appropriate product or service to the relevant client:

- *Syndication*: QNB often enters into syndications with other financial institutions on corporate loans and actively sources primary and selected secondary syndicated loan participation opportunities from financial institutions and large corporates, with a focus on taking large participations in and/or underwriting strategic transactions, or more modest transactions in non-relationship corporate syndications on a case-by-case basis.
- Structured and Project Finance: This support unit focuses on the financing of major infrastructure projects and large corporate loans, an area where QNB has become an active and important player in Qatar and the MENA region, with an historic focus on the GCC. This support unit has been involved at various levels in structured and project finance transactions covering several industry sectors, including power and water, oil and gas, petrochemicals, infrastructure and telecommunications. This unit also utilises other structured financing techniques such as project finance and asset-based finance (including aircraft and ship financing) to achieve its customers' objectives.
- *Corporate Products and Cash Management:* QNB provides products and services with the aim of enhancing corporate clients' access to, and management of, their capital. Products provided by this support unit include: (i) internet corporate banking, allowing for the management of corporate accounts over the internet; (ii) corporate credit cards; (iii) e-statement services; (iv) QNB Express, a secure cash and document collection service; (v) Swift transfer services; and (vi) an electronic cheque clearance service.
- *Trade Finance*: QNB offers tailored solutions to the trade financing requirements of the QNB Group's diverse client base. Concurrently, products are also constantly being developed to meet the needs of the changing global economy to ensure that clients have access to effective solutions which are in accordance with international standards and practices.

Retail Banking Overview

The Qatar operations of QNB's retail banking division are an important part of the QNB Group's business and contributed 3.4 per cent., 4.7 per cent., 4.4 per cent., 4.4 per cent., and 4.4 per cent. to the QNB Group's total segment revenue (operating income including share of results of associates) for the nine-month periods ended 30 September 2016 and 2015 and the years ended 31 December 2015, 2014 and 2013, respectively.

QNB Group Retail Domestic Business

QNB Retail Division operates through the largest distribution network in Qatar with 67 branches and 409 ATMs as at September 2016. It offers a wide range of personal banking solutions such as current accounts, savings and deposit products, personal lending products, mortgages, insurance, credit cards and various other payment solutions for its domestic customers.

QNB Group Retail International

In line with QNB Group's international expansion strategy, QNB Group Retail has increased its global footprint through business operations in Oman, Kuwait, Lebanon, Egypt, Tunisia, UK, France and Turkey. The process of fully integrating the international business operations and functions with those in Qatar is currently underway to achieve greater synergies within the Group Retail Division and to offer a greater choice of products and services to customers domestically and internationally. QNB Group Retail further plans to expand its business operations in several other new markets including Saudi Arabia and India, which are two of the largest and emerging markets in Asia.

QNB First Premium Banking Services

Since its launch in 2008, "QNB First" has grown to over 22,000 clients domestically and has extended its reach internationally to Lebanon, Oman, Kuwait, Tunisia, Indonesia, with the UK and France as receiving countries, with further plans for international expansion in the coming years. While QNB First enjoys the market leading position in premium banking services in Qatar, it has taken several initiatives in recent years to further strengthen its position by enhancing its unique "Global Recognition" programme, lifestyle offerings, cross-border mortgage solutions and real estate advisory services, and introducing Global Account Access across QNB's international network.

QNB First has further differentiated itself from its domestic peers with the recent introduction of the new sub-segment "QNB First Plus" which offers its most valuable customers a premium banking proposition which includes a dedicated senior relationship manager, a unique on-boarding experience, exclusive lifestyle privileges and a premium credit card.

Electronic Banking Services

QNB is at the forefront of offering innovative digital banking solutions in Qatar that offer a seamless experience to customers for performing banking transactions at their convenience. In this regard, QNB Retail has recently made several upgrades and feature enhancements to internet and mobile banking services, including the introduction of the tablet version of its mobile banking website.

In 2016, QNB Retail became the first to launch interactive teller machines ("**ITMs**") in Qatar to enable customers to perform banking transactions throughout the day through a virtual teller. In addition to offering convenience, these ITMs offer high security and privacy for the transactions performed by customers. QNB has also lead the market in introducing Iris – Eye Scan Recognition on ATMs using biometrics technology, enabling customers to securely and conveniently log in to conduct transactions without requiring an ATM card. Cheque depositing is now enabled for mobile banking platforms, allowing customers the convenient option of depositing cheques remotely.

In 2016, QNB Retail's digital banking initiatives were recognised at the Global Telecom Innovations Awards Ceremony in London for its "Mobile Money Wallet" solution, which was launched in partnership with Ooredoo.

Customer Service

Customer satisfaction and service excellence were among the top priorities for QNB Retail throughout 2016. In line with this, several initiatives have been undertaken by QNB Retail, such as the Annual Customer Satisfaction Survey, "Customer Forum" for understanding users' experiences on QNB's digital banking services, and frequent "Mystery Shopper Audits" across QNB Retail's branches, card centres and call centres. To ensure greater consistency and quality of its services to customers, QNB Retail has introduced a standard customer service protocol for its front-line staff across all service channels.

International Banking Overview

The international banking division's contribution to the QNB Group's operations was 54.5 per cent., 35.9 per cent., 35.8 per cent., 35.1 per cent. and 34.1 per cent. to the QNB Group's total segment revenue (operating income including share of results of associates) for the nine-month periods ended 30 September 2016 and 2015 and the years ended 31 December 2015, 2014 and 2013, respectively. QNB operates internationally, either directly or through its branches, representative offices, subsidiaries or associates, in more than 30 countries, including the following: Qatar, Algeria, Bahrain, China, Egypt, France, India, Jordan, Kuwait, Lebanon, Libya, Indonesia, Iran, Iraq, Mauritania, Myanmar, Oman, Palestine (West Bank), Singapore, Sudan, South Sudan, Switzerland, Syria, Tunisia, Turkey, the UAE, the United Kingdom, Vietnam and Yemen.

The QNB Group maintains and adheres to its risk management, compliance and internal controls policies and procedures in its international operations. See "*Risk Management and Compliance—Group Compliance*". In particular, the QNB Group has policies, procedures and processes designed to ensure compliance with the sanctions regulations including UN, OFAC and EU sanctions programmes which are in line with international practices and guidelines. QNB maintains electronic systems and a database to monitor various international referral lists, such as those released by OFAC, the United Nations Security Council (the "UN Security Council") and the European Union, and ensure that none of QNB's existing and new customers are included in such lists. The electronic systems and database are updated automatically on a timely basis to reflect the current referral lists. QNB's head office in Qatar also directly oversees and monitors those aspects of the operations in certain high risk countries such as Syria, Sudan and Yemen. Given the current situation on the ground in Syria and Yemen, QNB's level of activity in those markets has diminished substantially. The QNB Group has a representative office in Iran which has been dormant since 2007 and remains so at the date of this Prospectus. As at the date of this Prospectus, the QNB Group has a 49.0 per cent. stake in Bank of Commerce and Development (BCD), a Benghazi-based institution that is considered to be the leading private sector bank in the country. The QNB Group has six branches in Sudan which provide corporate banking

activities and transactional services, mainly to Qatari entities with business interests in Sudan, and has established a branch in South Sudan.

The table below sets forth a list of markets in which QNB operates as at the date of this Prospectus, along with the type of operation therein operated by the QNB Group:

Type of Interest	Territory
Branches	France, Kuwait, Mauritania, Oman, Qatar, Singapore, Sudan, South
	Sudan, the United Kingdom, Lebanon, Yemen, Kingdom of Saudi
	Arabia (under formation) and India (under formation)
Representative Offices	
	formation)
34.5% Shareholding in Housing Bank for Trade & Finance	Jordan, with operations in Algeria, Bahrain, Palestine (West Bank)
	and Syria
99.96% Shareholding in QNB Tunisia	
99.88% Shareholding in QNB Finansbank	•
50.8% Shareholding in Mansour Bank	Iraq
40.0% Shareholding in CBI	UAE
100.0% Shareholding in QNB Capital	Qatar Financial Centre
100.0% Shareholding in QNB Financial Services	Qatar
100.0% Shareholding in QIHL	Luxembourg
100.0% Shareholding in QNB India Private Ltd	India
20.0% Shareholding in Al Jazeera Finance Co	Qatar
50.8% Shareholding in QNB-Syria	Syria
100.0% Shareholding in QNB Banque Privée S.A.	Switzerland
82.59% Shareholding in QNB Indonesia	Indonesia
49.0% Shareholding in Bank of Commerce and Development	
97.12% Shareholding in QNB ALAHLI	Egypt
20.0% Shareholding in Ecobank ⁽¹⁾	Togo

Note: (1)

Taking into account the convertible preference shares held by QNB, QNB's shareholding in Ecobank is 20.0 per cent. Excluding the convertible preference shares held by QNB, QNB's shareholding in Ecobank is 18.0 per cent. On 13 October 2016, QNB excercised its option to convert its preference shares in Ecobank into ordinary shares.

QNB's international banking operations are comprised primarily of managing all of the QNB Group's international banking services, including those provided by QNB's branches overseas, representative offices, subsidiaries and associates. These services primarily comprise trade finance, corporate banking, asset and wealth management, retail and treasury. Although international expansion continues to be an integral part of QNB's growth strategy, in response to global economic realities over the past several years, QNB has adopted a cautious but opportunistic approach to its international expansion activities.

With respect to international expansion, QNB's objectives are to: (i) maximise shareholder value; (ii) create access to markets outside Qatar; (iii) diversify its sources of revenue; (iv) diversify its risk profile; and (v) generally support Qatar's economic and trade flows. In determining markets for international expansion, QNB follows the following selection criteria: (a) ability to follow QNB's existing customers; (b) ability to pursue opportunities in markets associated with high growth potential; and (c) balancing QNB's risk appetite, from both an economic and a political perspective. See "*Strategy—Geographic Expansion and Diversification*".

QNB's business model is differentiated based upon individual country strategies and comprises: (i) developing full-scale commercial banking products and services in home market target countries; (ii) focusing on public sector business with an emphasis on gathering customer deposits; (iii) focusing on transactional banking by serving as an intermediary for trade and capital flows between Qatar and countries in the MENA region and Southeast Asia; (iv) offering select retail banking products and services with a regional focus; (v) focusing on private banking services between Qatar and certain countries in the EU; and (vi) offering a wide array of investment banking services through QNB Capital.

MENA Region

QNB established its international expansion plan in 2005 and has continued its international expansion activities in the MENA region, which have, historically, focused on the GCC. QNB has increased its branch network in a number of countries in the region in an effort to enhance the ability of the QNB Group to meet increased levels of activity in these markets.

The Housing Bank for Trade & Finance (Jordan) had more than 185 branches and more than 290 ATMs in Jordan as at 30 September 2016, and offers a range of retail, investment, treasury and corporate banking services. QNB's second most significant investment in the MENA region, by value of investment, has been in the Housing Bank for Trade & Finance (Jordan), in which QNB has a 34.5 per cent. equity ownership interest as at the date of this Prospectus. The table below sets forth certain overall financial information with respect to the Housing Bank for Trade & Finance:

	As at and for the year ended 31 December 2015	As at and for the six-month period ended 30 June 2016
	(U.S.\$ in	millions)
Total Assets	11,188	10,839
Customer Deposits	8,598	8,275
Loans	4,935	5,285
Net Profit ⁽¹⁾	172	90

Notes:

(1) Attributable to Housing Bank for Trade & Finance shareholders.

Source: Housing Bank for Trade & Finance

QNB-Syria had a total of 15 branches and 17 ATMs in various locations across Syria as at 30 September 2016, providing primarily corporate banking products and services to large corporates who have a strong link with Qatari-based entities and conduct business activities within Syria. QNB-Syria also offers a retail banking service limited to high-net-worth individuals in Syria. Given the ongoing situation in Syria, new business activities have been curtailed.

In early 2011, the QNB Group opened a branch in Lebanon, which has further enhanced the presence of the QNB Group in the Arab Levant region given its existing presence in Syria, Jordan and Palestine (West Bank).

The QNB Group also has six branches in Oman, through which it provides corporate banking activities and transactional services and retail services to high-net-worth individuals. The QNB Group also has six branches in Sudan and one branch in South Sudan. In addition, in 2010, a QNB branch was established in Nouakchott, the capital of Mauritania, in line with QNB's international expansion activities, and QNB became the first bank from the MENA region to establish a presence in Mauritania. On 31 March 2013, QNB completed the acquisition of a controlling stake of 97.12 per cent. in the former NSGB (now QNB ALAHLI) for a total cost of QR8.7 billion. The results for QNB ALAHLI are fully consolidated into the QNB Group's Interim Financial Statements. QNB acquired 99.96 per cent. of Tunisia Qatari Bank (renamed QNB Tunisia in 2013); therefore the presence of the QNB Group in North Africa, through QNB's own branches, representative offices and its subsidiaries and associates, now amounts to six countries including Algeria, Egypt, Libya, Mauritania, and Sudan.

On 15 June 2016, the QNB Group completed the acquisition of 99.81 per cent. of the shares of Finansbank A.Ş. (now known as QNB Finansbank) from NBG for EUR 2.71 billion (QR11.0 billion). QNB has subsequently increased its ownership stake in QNB Finansbank from 99.81 per cent. to 99.88 per cent. by purchasing shares from minority shareholders for a total cost of QR12.3 million (U.S.\$3.4 million). QNB Finansbank, which was incorporated in 1987, is the fifth-largest privately owned universal bank by total assets, customer deposits and loans in Turkey. As of 30 September 2016, QNB Finansbank had U.S.\$32.4 billion of total assets, U.S.\$21.4 billion in net loans and U.S.\$17.0 billion in customer deposits.

Europe

In November 2009, QNB-Banque Privée S.A. was launched in Geneva. QNB-Banque Privée S.A., a whollyowned subsidiary of QNB, complements QNB's existing private banking franchise by offering private banking services in Switzerland to customers in Qatar and throughout the QNB Group's international network. QNB-Banque Privée S.A. is located in central Geneva and is managed as part of QNB's European operations.

Asia and Southeast Asia

In 2013, as part of QNB's international expansion plans, QNB established a representative office in Shanghai, China, and a non-banking financial institution in India.

In early 2011, QNB acquired a controlling stake of 69.6 per cent. in QNB Indonesia (known as QNB Kesawan until November 2014). On 2 June 2014, QNB increased its stake in QNB Indonesia to 78.59 per cent. and, on 7 November 2014, QNB further increased its stake in QNB Indonesia to 82.59 per cent.

QNB Indonesia was founded in 1913 and is headquartered in Jakarta, Indonesia. It operates a network of more than 45 branches and more than 70 ATMs, and had more than 800 employees as at 30 September 2016. Currently, QNB has worked closely with QNB Indonesia on harmonising policies and procedures, and has developed a five-year strategy to position it as one of Indonesia's leading full-service wholesale banks, with additional focus on selected retail segment customers.

On 30 March 2015, QNB commenced operations at a new representative office in Ho Chi Minh City, Vietnam. QNB Group's strategy in respect of this representative office is to promote the development of trade flows between Qatar and Vietnam and provide trade and investment intermediary services for companies in the Middle East that intend to establish their business or to invest in Vietnam. In addition, QNB will also act as a liaison with Vietnamese companies that intend to expand into the Middle East market.

In 2015, QNB Group received approvals for a banking licence in Myanmar. In this market, QNB will support the various economic development initiatives underway by initially offering its broad suite of wholesale and commercial banking products and services and leveraging its in-depth expertise in areas such as structured/project finance and transaction banking.

Africa

On 4 September 2014, QNB acquired 12.5 per cent. (taking into account the convertible preference shares acquired by QNB) of Ecobank, a leading pan-African bank. QNB later acquired an additional 11.0 per cent. on 15 September 2014, increasing the total stake held by QNB to 23.5 per cent. (taking into account the convertible preference shares acquired by QNB). Subsequently, in October 2014, Nedbank exercised its right to increase its stake in Ecobank to 20 per cent., reducing QNB's stake to 19.4 per cent. (taking into account the convertible preference shares held by QNB). In January 2015, QNB increased its stake in Ecobank in various tranches, resulting in QNB holding a stake of 20.0 per cent. in Ecobank (taking into account the convertible preference shares held by QNB). On 13 October 2016, QNB excercised its option to convert its preference shares in Ecobank into ordinary shares.

Future Expansion

QNB cautiously evaluates and considers opportunities for international expansion in emerging markets, based upon well-defined criteria, including the following: (i) whether the State and/or Qatari companies have economic and business relationships in such markets; (ii) the size of the population in such markets; (iii) legal, regulatory and compliance issues with doing business in such markets; (iv) the penetration in such markets for the types of banking products and services offered by QNB; and (v) the ability for QNB to differentiate and leverage its competitive advantage.

Following approval from the Saudi Arabian Cabinet in 2015, QNB received approval this year for a branch licence from SAMA. In these two markets, QNB will support the various economic development initiatives underway by initially offering its broad suite of wholesale and commercial banking products and services and leveraging its in-depth expertise in areas such as structured/project finance and transaction banking.

In August 2016, QNB obtained approval from the Reserve Bank of India to open a branch in India and approval from the Central Bank of Cuba to open a representative office in Cuba.

Treasury

QNB's treasury operations are primarily split into trading and sales activities. Trading activities encompass areas of asset and liability management, foreign exchange, fixed income and derivatives. The asset and liability business is divided into three distinct "desks": (i) a local currency money markets desk; (ii) a major

international currencies money markets desk; and (iii) an international treasury desk, which provides comprehensive coverage across the full offering of conventional and Islamic treasury products to the overseas QNB network. Sales activities are focused on corporate and retail customers, including high-net-worth individuals, by providing bespoke, client-driven solutions in connection with hedging and investment products across multiple asset classes.

QNB's treasury division actively manages its interest rate and foreign exchange risks using various reports and risk controls, with the QNB Group's Board of Directors setting risk limits that cover products, issuers, geographies, maturities, currency and interest rate sensitivities. Treasury Control and Market Risk provide autonomous monitoring of all transactions to ensure that they are in compliance with all of QNB's risk limits, and asset and liability reports are prepared on a daily basis by QNB's risk department for review by executive management. QNB's treasury division also monitors and reports on positions and profitability to the QNB Group Asset Liability Committee (the "**Group ALCO**") on a monthly basis.

With respect to its investment portfolio, although liquidity has remained strong, due to the 2008-2009 global financial crisis, QNB's treasury division is focused on high quality Qatari, GCC and MENA region debt, with selective investment in high quality emerging markets debt on a case-by-case basis. All investments are categorised as available for sale or held to maturity and are accounted for in accordance with International Financial Reporting Standards ("**IFRS**"). Before any investment is made, approval is sought from the QNB Group Credit Committee, assuming such investment is within pre-approved limits; any potential investment beyond these risk limits requires the approval of the QNB Group's Board of Directors. Additionally, QNB's treasury division is not seeking to diversify its portfolio into new asset classes at present while market uncertainty persists. QNB has no exposure to alternative asset classes, and has only minimal legacy investments in private equity funds with MENA region exposure.

Asset and Wealth Management

QNB's Asset and Wealth Management Division offers an extensive range of private banking products and services which are particularly suited to high-net-worth and ultra-high-net-worth individuals. QNB's Asset and Wealth Management Division operates from offices and branches located in Doha, Singapore, London, Paris and Geneva. Supported by an extensive private banking network, QNB's Asset and Wealth Management Division is able to provide its clients with 'tailored' banking, investment, concierge, international mortgage lending, and trust/fiduciary services. Further services include tax advisory and management, specialised lending for extraordinary purchases, the issuance of exclusive (by-invitation-only) credit cards and the use of safety deposit boxes. Additionally, QNB's Asset and Wealth Management Division offers a range of investment services via its Asset Management department. These services can be tailored to match an individual client's appetite for risk, and strategic investment preferences. It should be noted that they are available, variously, to all types of investors, whether they be Qatari or non-Qatari, resident or non-resident, domestic or international.

QNB's Asset and Wealth Management Division is one of the most successful Middle East regional asset managers, having received numerous awards, most notably 'Best Asset Manager in Qatar' 2012, 2013 and 'Best Regional Asset Manager' 2014 (*Global Investor* magazine). In 2015, QNB's Al Watani Fund received the 'Best Qatar Equity Fund' accolade from *MENA Fund Manager* magazine. In 2016, QNB was recognised as the "Best Investment Management Company, Qatar 2016" by *World Finance* for the third consecutive year, and "Best Private Bank for Ultra High Networth Clients in Qatar and Best Private Bank for Super Affluent Clients in Qatar" by *Euromoney*.

QNB's Asset and Wealth Management Division offers a wide range of asset classes: equities, fixed income, and alternative investments, with a focus on frontier and emerging markets. QNB's Asset and Wealth Management Division has launched many innovative products since it was established. In recent years, QNB's investment product launches have included the Cayman-regulated 'BRICQ Fund', as well as a GCC Debt fund, the central aim of which is to generate a return in excess of the prevailing domestic deposit rates. In 2014, QNB launched two investment products: QNB's 'Note 2' in February and the Commodity Fund in May. QNB Note 2 is a three-year, 100 per cent., capital-protected structured product with a basket of eight major international companies' equities as the underlying assets. The QNB Commodity Fund is a mutual fund, the primary aim of which is to generate competitive returns from selected commodities on an 'absolute return' basis. In March 2015, QNB launched a two-year, 100 per cent., capital-protected structured product known as 'QNB Note 3'. This product's investment returns are linked to gold. A number of other investment products are currently undergoing preparation for future launch. In 2016, QNB's Asset and Wealth

Management Division established an Undertakings for the Collective Investment of Transferable Securities (UCITS) fund platform to provide products that are regulatory compliant and available to a wider client base (both institutional and individuals) in Europe.

QNB's Asset and Wealth Management Division is the principal fund/portfolio manager in Qatar. Assets under management of QR12.8 billion (U.S.\$3.5 billion) were reported as at 30 September 2016.

QNB's Asset and Wealth Management Division contributed 3.9 per cent., 5.6 per cent., 5.3 per cent., 5.2 per cent. and 5.3 per cent. to the QNB Group's consolidated total segment revenue (operating income including share of results of associates) for the nine-month periods ending 30 September 2016 and 2015 and the years ended 31 December 2015, 2014 and 2013, respectively.

QNB's Asset and Wealth Management Division is regulated by the QCB.

Brokerage Services

QNB FS is the first independently regulated, licensed brokerage unit launched by a bank in Qatar. It commenced trading on the QSE in May 2011. QNB FS brokerage offers a trading platform that allows investors to trade on the QSE. In addition, the dealing desk provides access to the U.S., European and GCC markets. QNB FS's services are strengthened by its in-house research team that provides fundamental research and analysis, sector reviews and both daily technical analysis, as well as a daily commentary on QSE listed equities. In addition, QNB FS provides unparalleled corporate access to institutional investors. Its sales and trading teams are structured to service institutional investors, mutual funds, high-net-worth individuals and corporate clients locally, regionally and globally. QNB FS has become the preferred broker for foreign institutional investors, and has been recognised as the 'best broker' in Qatar by Global ISF for the last five years in a row.

Custody Services

In July 2012, QNB was licensed by the Qatar Financial Market Authority to provide custody services. In 2013, QNB implemented its new custody system which facilitates the provision of SWIFT corporate action processing, safe-keeping and settlement services. QNB's Custody department utilises a developing network of sub-custodians and the International Central Securities Depositary, thereby providing comprehensive Custody services to a diverse client base which includes ultra-high-net-worth individuals, regional custodians, financial institutions and government institutions.

Investment Banking and Advisory Services

QNB Capital, a wholly-owned subsidiary of QNB registered with the QFC, was established in 2008 in response to growing customer demand for high quality investment banking and advisory services in Qatar and the MENA region. QNB Capital is split primarily into six business divisions focusing on: (i) mergers and acquisitions; (ii) equity capital markets; (iii) debt capital markets; (iv) strategic advisory; (v) project finance and infrastructure; and (vi) asset management.

Since its inception, QNB Capital has been mandated on a number of high-profile transactions, supporting QNB's market-leading position in the area of corporate finance and advisory services in Qatar. Specifically, QNB Capital has acted as a joint lead manager on a number of local, regional and international sovereign and corporate bond and sukuk offerings totalling over U.S.\$31 billion over the last five years. In June 2016, QNB Capital acted as a joint lead manager for the State of Qatar's U.S.\$9 billion triple tranche bond issuance, the largest bond issuance in the MENA region to date. In addition, QNB Capital has acted as a joint lead manager on four other bond and sukuk transactions totalling U.S.\$2.5 billion in 2016 to date. QNB Capital has also provided financial advice in connection with the merger of a number of Qatar-based entities, including the sale of QP's Amwaj operation to Gulf International Services and on the merger between Qatar Navigation and Qatar Shipping, one of the largest public company mergers ever undertaken in Qatar. During 2015 and 2016, QNB Capital advised the QNB Group on its successful acquisition of Finansbank A.S. (now known as QNB Finansbank) in Turkey, a transaction with a value of EUR 2.71 billion (QR11.0 billion). QNB Capital continues to provide financial and strategic advisory services to a number of Qatari companies across various mandates, including companies considering an initial public offering, a cross-border acquisition in the hospitality sector, capital restructuring for a manufacturing company and advising government-related entities on utilising public-private partnership models for large scale projects based in Qatar. In addition, QNB Capital advises on and undertakes the asset management of a large real estate portfolio predominantly based in Europe that includes properties such as the Shard in London.

QNB believes that its direct involvement in many of the largest transactions involving Qatar locally and internationally provides QNB Capital with a competitive advantage in this area.

Competition

The Qatari banking sector is highly competitive, particularly with respect to retail banking activities, and currently comprises 18 banks (10 of which are Qatari domestic banks), including six conventional banks, four Islamic banks, seven local branches of foreign banks and one specialised development bank owned by the State. The table below sets forth QNB's competitors in Qatar, along with QNB's operations in Qatar:

Conventional Banks	Islamic Banks	Foreign Banks	Development Banks
Ahlibank ⁽¹⁾	Masraf Al Rayan	Arab Bank	Qatar Development Bank
Al Khaliji Commercial Bank	Barwa Bank	Bank Saderat Iran	
Commercial Bank of Qatar	Qatar International	BNP Paribas	
Doha Bank	Islamic Bank	HSBC	
International Bank of Qatar ⁽¹⁾	Qatar Islamic Bank	Mashreq Bank	
Qatar National Bank		Standard Chartered Bank	
		United Bank	

Note:

(1) Partially owned by other GCC institutions.

The focus of foreign banks in Qatar is primarily related to trade finance, foreign currency operations and government-related business, although several of these foreign banks also provide personal accounts and related services to individuals resident in Qatar. QNB's principal competitors in Qatar for non-Islamic banking services include Commercial Bank of Qatar and Doha Bank. As at 30 September 2016, QNB had a market capitalisation of QR131 billion (U.S.\$36 billion), making QNB the largest bank overall listed on the QSE.

The Qatari banking sector is highly competitive, particularly with respect to retail banking activities, given the comparative size of Qatar's economy, demography, and the number of financial institutions already established in the market. Foreign banks in Qatar compete for the same business as QNB and other domestic banks, but operate under certain restrictions imposed by the QCB. The lending limits of foreign banks are based on their local capital base; however, foreign banks have historically been permitted to obtain guarantees from their head offices when credits exceed their legal lending limits. Notably, some foreign banks in Qatar have begun increasing their "on-the-ground" presence in order to take advantage of Qatar's growing economy.

The QFC seeks to attract new banks given the low-tax environment, with a 10.0 per cent. tax on profits, 100.0 per cent. foreign ownership and profit repatriation. These new banks include investment banking firms which advise regional clients from offices in Dubai and London. The QFC is targeting global institutions relevant to the energy and other key sectors of the Qatari economy and which have expertise in banking, insurance, reinsurance, asset management, financial advisory services, and securities and derivatives dealing, as well as Islamic finance. Institutions registered with the QFC fall into two categories: (i) "regulated" activities (essentially financial services); and (ii) "non-regulated" activities (essentially activities in support of financial services). QFC-registered banks are currently subject to explicit restrictions on their local banking activities and, as a result, they cannot transact with retail customers in Qatar.

In markets outside of Qatar, QNB competes with local incumbents, regional and international banks operating in the respective markets.

Information Technology

QNB is committed to, and invests in, the latest IT available for use in the QNB Group's business. QNB became one of the first banks in the MENA region to have a global banking offering that services QNB's customers both in Qatar and overseas. QNB has implemented the latest version of the "Bank Fusion" system (Misys Equation 4.0) for its banking operations both in Qatar and overseas.

In 2013, QNB upgraded its core banking, trade finance and ATM switch systems, making it one of the few banks in the world to have the latest versions of these systems. In addition, QNB continued to roll out its updated internet banking, cash management and mobile banking solutions to all of its branches internationally. Various new features have been added to these systems such as PayPal and Western Union payments through internet banking systems, online merchant services and SWIFT payments for corporates through cash management systems. QNB recently launched the global branch automation system, streamlining the teller interface and improving customer experience. In addition QNB is working on a new mobile banking solution which it intends to launch by the end of this year.

Also in 2013, QNB implemented a number of new services which were among the first to be rolled out in the MENA region. QNB launched China Union Pay acceptance on its ATMs and point of sale card purchases, Priority Pass Services for its QNB First customers and prepaid cards. In addition, QNB has implemented a fully automated corporate credit work-flow system, which automates and streamlines the corporate credit approval process, as well as launching a new custody system to further support its custody business. In compliance with international standards, QNB has implemented anti-money laundering systems in all domestic and international branches.

QNB also upgraded its intranet portal and active directory to the latest versions available in 2013, providing new functionalities, a new bank-wide asset management system, data warehouse, virtualisation of its servers through cloud computing and upgrading of the second disaster recovery centre located in Switzerland. Special systems and software also being implemented as part of QNB's "Enterprise Risk Management System" include Moody's Risk Analyst and Moody's Risk Frontier. The implementation of these systems is made under the supervision of QNB's risk management team.

QNB has also initiated various IT security projects, including protection from distributed denial of service attacks, enterprise fraud detection and data leakage prevention solutions. QNB is also currently working on several projects to secure QNB's compliance with the latest payment card industry standards. In addition, QNB has successfully completed the surveillance audit for ISO 27001:2005 for data centre operations, and its disaster recovery site showed no non-conformities with the required standards. In addition, QNB has received ISO 27001 certification for its internet banking, cash management and mobile banking services. QNB has received the ISO 22301 for Societal Security and the British Business Continuity Management certification, BS 2599-2:2007.

The QNB Group Information Technology Committee is responsible for establishing IT standards and aligning all IT activities across the QNB Group to meet business plans and objectives. This committee also formulates and monitors implementation of the annual IT strategy across the QNB Group, including capital and operating expenditure budgets assigned to IT projects and services.

A key component of the QNB Group's international expansion strategy is to leverage its investment in IT across borders. Centralisation of data processing and operations, where appropriate, is another goal and initiative of the QNB Group. To date, with the cooperation of various regulators, the QNB Group has successfully centralised data processing functions for all its new ventures. As of the date of this Prospectus, all of QNB's customer data in Qatar and overseas is stored at a central location and replicated online to QNB's disaster recovery sites. Moreover, customer data for all critical applications is also stored in one of QNB's international branches.

Properties

QNB has interests in a number of properties, primarily in Qatar, but also outside of Qatar, including in Egypt, France, Indonesia, Iraq, Lebanon, Oman, Sudan, Switzerland, Syria, Tunisia and the United Kingdom.

Employees and Related Matters

As at 30 September 2016, the QNB Group had approximately 28,106 employees, of which 2,242 are located in Qatar. This represents an increase of approximately 46.7 per cent. in employee head count during 2016 to date.

The effective management of employees is a top priority and a key business objective for QNB. The QNB Group continues to address the challenge of sourcing, attracting and retaining talent to support continued global expansion in diverse geographic locations and cultures.

As part of the ongoing expansion plans and in order to meet internal and external growth objectives, the Board of Directors approved changes to the QNB Group's organisation structure, recognising that the structure of the organisation plays an integral role in the global expansion of the QNB Group as well as the development of its financial and banking services in Qatar and overseas. During 2012, the QNB Group's organisational structure was revised and changes were implemented in line with the QNB Group's expansion strategy.

In 2016, the QNB Group continued its programme initiatives related to its 'Global Leadership and Talent Management Programme' for its staff in Qatar and in its international locations. One of the key objectives of the talent management programme is to identify high potential employees and offer fast-track career development opportunities. As a result, more than 725 employees are now following a structured short/long-term development plan and have been recommended to participate in career development opportunities through courses, certifications, training and leadership and management development programmes. QNB continues to offer employees short- and long-term learning and development opportunities linked to specific career and succession paths. In 2016, QNB also continued the "QNB Leadership Development Programme", a specialised development programme previously introduced for senior management in Qatar, in collaboration with Franklin Covey. The programme specialises in modern leadership theories and techniques to develop the leadership skills within the framework of QNB's long-term talent management strategy.

To ensure that the QNB Group has a strong and competent leadership pipeline ready to address current and future business growth, a succession planning programme was implemented in 2013 with a quarterly review of all business units with strong emphasis on the programme in the Division KPIs. The scope of the exercise was to identify the key leadership positions for which primary and secondary successors are required and offering such identified successors career progression opportunities. A short- and long-term development plan is established for the successors to enable ongoing development to enhance and build their leadership skills.

During 2016, more than 300 employees enrolled in QNB Group's range of intensive Certified Management and Leadership Development Programmes in order to strengthen their leadership capabilities. To drive individuals' career development and enhance technical/functional competence, various key certification programmes were also conducted, such as Certified Business Operations Professional (CBOP), International Introduction to Securities & Investment (CISI), Operational Risk, Credit Risk, Project Management Professional, ACI Dealing, CIPD, Certified Internal Auditor, Chartered Financial Analyst, Lean Six Sigma (Black Belt and Green Belt) and others. During 2016, QNB has conducted a total of 43,573 man-hours of classroom training and more than 5,500 e-learning hours for staff based in Qatar and international locations. QNB has also continued the 'Ambassador Programme' since its launch in 2012, which is designed to provide Qataris in mid-management careers with opportunities to undertake work assignments in overseas locations within the QNB Group. The programme provides international learning opportunities and prepares Qataris for global leadership roles.

During 2016, QNB continued with its scholarship programme, which accommodates up to 50 sponsored participants annually. Additionally, QNB continues to support its one-month summer internship programme, offering training placements to over 138 participants representing various Qatari high schools and universities.

QNB has a fully equipped and dedicated Learning and Development centre and deploys a team of expert trainers. In addition to the internal learning resources and expertise, strategic partnerships have been established with a number of specialised external training vendors and, as a result of these partnerships, a range of externally accredited, certified programmes are available to QNB employees.

QNB has maintained its position as "Employer of Choice" in Qatar through its systematic annual review of compensation and rewards strategy. QNB participates in banking sector salary benchmarking studies to ensure competitive and market leadership position in compensation practices and benefits.

Insurance

QNB maintains insurance coverage for all of its operations in Qatar and internationally that QNB deems adequate and appropriate.

RISK MANAGEMENT AND COMPLIANCE

Overview

The QNB Group faces various financial and non-financial risks in its business and operations, including: capital, credit, liquidity, market (trading and banking book), compliance, legal and operational risks. In order to manage these risks, QNB has developed procedures (the "**Risk Policies and Procedures**") designed to ensure appropriate risk governance is exercised at several levels of the QNB Group, including the Board of Directors, the Group Executive Committees, the Senior Management team and through various management committees.

The QNB Group's Risk Policies and Procedures are designed to document the framework for the identification and measurement of a much wider array of risk types as set out above, prescribe appropriate risk limitations, monitor and record the incidence of such risks on an ongoing basis and to prescribe appropriate remedial action. The QNB Group has established a risk management framework for the QNB Group, which is reviewed on an annual basis. At the same time, the QNB Group maintains its compliance with Basel II and other regulatory guidelines within its risk management framework. In relation to the requirements of QCB Basel III requirements, the QNB Group has put in place a revised liquidity policy and has acquired a Group-wide portfolio risk management software system to assist the QNB Group to prepare for the implementation of the necessary changes arising from various regulatory reform initiatives. See "*Capital Management*". A comprehensive, centralised and proactive risk management approach is exercised at all levels of the QNB Group.

The risk management framework and procedures implemented by the QNB Group have allowed it to maintain a low non-performing loan ratio (the ratio of non-performing loans to total loans) of 1.8 per cent. as at 30 September 2016 and 1.4 per cent. as at 31 December 2015. The QNB Group also maintained its loan loss coverage ratio (the ratio of allowance for impairment of loans to non-performing loans) of 130 per cent. as at 30 September 2016 and 127.3 per cent. as at 31 December 2015. The QNB Group has also improved its overall liquidity ratios by diversifying its liquidity sources through its international expansion plans. As at 30 September 2016 and 31 December 2015, the QNB Group's international operations (including QNB ALAHLI and other subsidiaries) contributed 50.5 per cent. and 38.1 per cent. of total deposits of the QNB Group, respectively. The QNB Group also aims to continuously enhance its cross-border risk monitoring by fully utilising its regional and international resources for reports of early signs of weakness from any correspondent bank.

Risk Management Framework

Risk is inherent in the QNB Group's activities, but it is managed through a process of established mechanisms that identify, assess, monitor and control those risks. The success of the QNB Group's risk management framework is focused largely on encouraging pre-determined roles and responsibilities from the Board of Directors and Group Board Risk Committee level, down to the various executive managers, senior managers and individual employees. This process of risk management is critical to the QNB Group's continuing profitability, and each individual within the QNB Group is accountable for the risk exposures relating to his or her responsibilities.

The Bank uses a risk adjusted return on capital ("**RAROC**") methodology (based on the Basel foundation's internal rating based approach) alongside Moody's Risk rating and portfolio management systems to provide an improved ability to assess corporate credits. These tools and techniques are evolving into sophisticated risk budgeting processes providing the Risk Committee and the Board of Directors with greater ability to control risk appetite, capital allocations and active monitoring of strategic targets.

In addition, delegation authorities and other parts of the credit and risk policies were upgraded, and the regulatory risk management approach was reviewed, particularly in the context of Basel III "Liquidity Risk Ratios". The Bank has also implemented a leading asset-liability management ("ALM") and liquidity management solution to help optimise the management of the balance sheet and ensure risk monitoring and controls are of the highest standards.

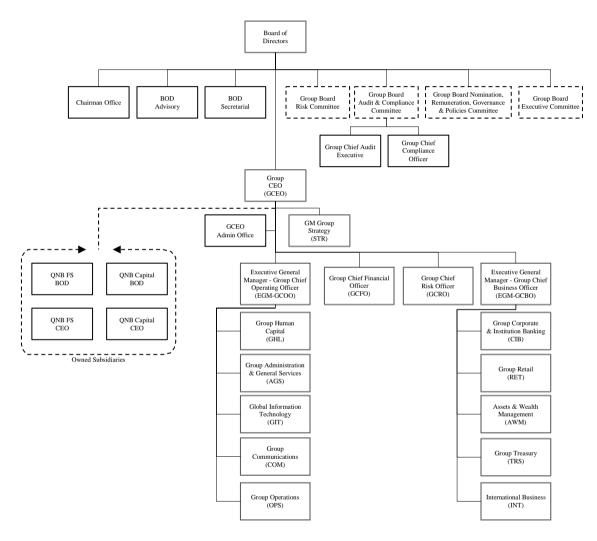
Operational risk has been enhanced with further implementation of data security systems, improved business continuity infrastructure and disaster recovery sites. The same risk governance impetus is scheduled to continue in line with the continued implementation of the QNB Group's business strategy until 2017.

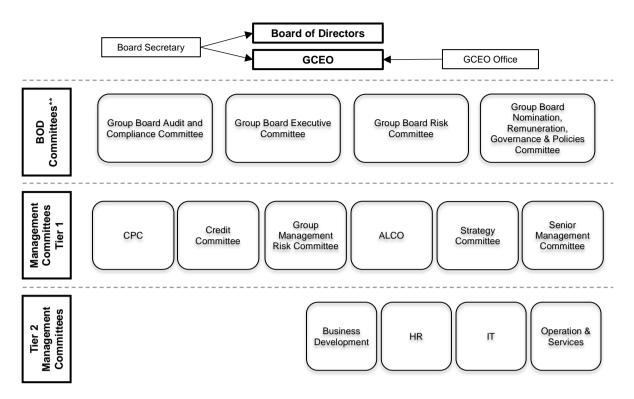
The QNB Group strategic risk management function has group-wide responsibility for portfolio management, group risk policy development and governance, asset/liability risk management, liquidity and market risk management, risk systems, projects, Basel III implementations, international capital adequacy assessment process ("ICAAP") and regulatory relationships.

Board and Management Committees for Risk Management

An overview of the QNB Group's risk management committee structure is set out below showing that the QNB Group has specially formed committees focusing on managing the day-to-day risks associated with the business of the QNB Group together with specific risks associated with certain areas of the QNB Group's business.

The committees are further organised into committees at the Board of Directors level and at the management level.





Risk Measurement and Reporting Systems

The QNB Group monitors and controls the risks inherent in its businesses primarily by performing certain tests and controls based on risk-sensitive thresholds and limits. Such thresholds and limits are established in line with the QNB Group's business strategy, the market environments in which it operates and the level of risk acceptable and capital available, with additional focus on certain selected industries with recognised risks. Group Risk compiles and examines the information gathered from such tests and controls in order to analyse and identify risks at an early stage. This information is presented and explained to the Board of Directors, the Group Board Risk Committee, and the head of each business division.

Board of Directors

The Board of Directors of QNB heads the QNB Group's governance structure. The Group Board Risk Committee evaluates and oversees the QNB Group's risk profile in coordination with the Group Chief Executive Officer, the Risk Committee and the Credit Committee. See "*Management*". The Board of Directors, in its entirety, takes responsibility for all aspects of the QNB Group's risk management, including the management of credit, market and operational risks.

The Board of Directors has set forth the policy objectives and framework for the QNB Group on all riskrelated issues and maintains the day-to-day oversight of all risks through various committees. These committees are responsible for formulating the QNB Group's risk management policies, in line with the overall guideline and objectives set by the Board of Directors. The Group Risk Division, headed by the GM-Chief Risk Officer, carries out the implementation of such policies.

Board Committees

Group Board Audit and Compliance Committee

The Group Board Audit and Compliance Committee (the "GBACC") sets the QNB Group's policy on all audit and compliance issues and maintains an oversight of both external and internal audit processes. The committee consists of three elected board members. The Group Chief Audit Executive ("GCAE") and Group Chief Compliance Officer report to the GBACC and are therefore required to be present at the GBACC meetings. In addition to these members, certain other members of the executive management may also participate in committee meetings when required, including the Group Chief Executive Officer, Group Chief Financial Officer, Group Chief Risk Officer and External Auditors of QNB.

The GBACC carries out responsibilities relating to financial statements, internal controls, internal and external audits and compliance matters. These responsibilities include reviewing significant accounting and reporting issues (including complex or unusual transactions) in light of regulatory directives and professional pronouncements and conducting an analysis of the impact on the QNB Group's financials. The committee also directly oversees audit compliance of the QNB Group. See "*Risk Management Programmes—Group Audit*" and "*Group Compliance*". The committee reviews the QNB Group's annual report, notes thereto, related regulatory filings, and considers the accuracy and completeness of the information prior to release. See "*Management—Corporate Governance—Group Board Audit and Compliance Committee*".

The QNB Group's risk management processes are audited by the internal audit function which examines the adequacy of, and the QNB Group's compliance with, the procedures. The internal audit team discusses the results of all assessments with management and reports its findings and recommendations to the GBACC.

Group Board Risk Committee

The Group Board Risk Committee is the highest management authority in the QNB Group for various risk related issues. The Group Board Risk Committee, among other matters:

- reviews and endorses for Board approval the risk management strategy of the QNB Group as well as risk appetite and portfolio strategies recommended by the Group Management Risk Committee (the "GMRC"), and reviews any changes that arise in the QNB Group's risk strategy and/or risk appetite;
- reviews and compares the QNB Group's portfolio risk profile with the approved risk appetite and endorses GMRC recommended portfolio strategies for approval by the Board of Directors;
- approves risk frameworks and QNB Group's risk policies and control structures in accordance with the approved strategy by the Board of Directors and oversees implementation of policies pertaining to QNB's internal control system;
- ensures the effectiveness of the risk control framework and oversees the GMRC's evaluation outcomes;
- approves and oversees stress testing scenarios and results, as well as management action plans;
- approves the QNB Group's capital management framework and any further enhancement proposed by the GMRC;
- oversees the monitoring process performed by the GMRC and controls the risk management framework and the defined related roles and responsibilities across the QNB Group;
- evaluates the monitoring process carried out by the GMRC in respect of QNB Group entities in the identification of operational, credit, market, strategic, legal and reputational risks, and the action plans implemented to monitor and manage these risks;
- evaluates and approves the Contingency Funding Planning ("**CFP**") document and checks if any material conditions have arisen that will invoke the CFP;
- ensures that no material impact and/or risk identified by GMRC relates to anti-money laundering and/or terrorist financing and ensures the satisfaction of 'know your customer' requirements; and
- reviews any breaches of risk limits or internal control failures (if any) and reviews investigation results performed by the GMRC.

Management Committees

Group Asset and Liability Committee

The Group ALCO is the decision-making body in the QNB Group for developing policies related to all asset and liability management matters, including balance sheet structure, funding, pricing, hedging and investment limits. Under the overall risk management framework, the Group ALCO is a key component of risk management within the QNB Group. The Group ALCO, among other matters: (i) reviews and recommends strategy, policies and procedures relating to asset and liability management across the QNB Group to the Executive Committee and the Board of Directors; (ii) monitors and reviews the performance of all treasury activities across the QNB Group including the grouping and trading book portfolios in terms of profitability, credit performance, other risks, volatility and volumes; (iii) monitors and reviews the management of interest rate risk across the QNB Group, particularly the interest rate gap reports, projected net interest income reports and current hedging strategy; (iv) monitors and reviews the management of liquidity and foreign exchange risks across the QNB Group; (v) oversees the inter-group transfer pricing policy for cost of funds allocation within the management information system; (vi) establishes and amends the base rates applicable to each entity in the QNB Group and related changes in deposits and risk asset interest rate structures; and (vii) monitors monthly financial performance and budget targets.

The Group Chief Executive Officer serves as the Chairman of the Group ALCO and the Group Chief Financial Officer serves as the Vice-Chairman. See "Management—Corporate Governance".

Risk Appetite

Risk appetite is the aggregate amount of risk that the QNB Group is willing to accept in pursuit of its mission, vision, business objectives and strategic goals, that is commensurate with its risk capacity as well as its culture, desired level of risk, risk management capability and business strategy. The QNB Group's risk appetite statement serves to articulate the risk culture, boundaries and governance of the QNB Group and provides a framework for the QNB Group's attitudes towards risk-taking. QNB's risk appetite is reviewed, reassessed and agreed alongside QNB's strategy, business and financial planning and budgeting processes.

The Board of Directors also expresses its preferred risk appetite through a set of metrics, key among them being RAROC. Apart from its use for competitive and risk-based pricing, RAROC is used for communicating and cascading risk appetite as a performance metric throughout QNB.

Credit Risk

The QNB Group manages its credit risk exposure through diversification of its lending and financing, investments and capital markets activities to avoid undue concentrations of risk with individuals or groups of customers in specific locations or businesses. It also obtains adequate collateral wherever possible, including cash, treasury bills, guarantees, bonds, mortgages over real estate properties and pledges over shares. The QNB Group uses the same credit risk procedures when entering into derivative transactions as it does for traditional lending products.

The QNB Group, acting through the Group Credit Committee, has implemented corporate credit approval processes governing all lending by the QNB Group. Management believes that the QNB Group's success in achieving low levels of non-performing loans has been due to the QNB Group's strict adherence to this approval process. Before any credit exposure can be incurred by the QNB Group, the relationship manager for the respective customer must provide a credit application, in a pre-prescribed format, to the Group Credit Credit Risk Department, which will review, analyse and prepare an independent credit assessment and a recommendation for consideration by the Group Credit Committee. The credit presentation must include a detailed background on the borrower, including its intermediate and ultimate owners, sector, business operations, non-financial risks, historic financial statements, forward-looking financial information, the facility structure, relevant documentation and available collateral. Each such credit application also includes a calculation of the RAROC at both facility and customer level and an obligor risk rating and facility risk rating in accordance with QNB Group's group-wide corporate risk rating policy.

QNB operates a highly centralised credit approval process with limited delegated authorities. Any credit approval for an amount over U.S.\$15 million equivalent must be submitted to and approved by the Group Credit Committee. If the credit application is within the Group Credit Committee limits, being less than 5.5

per cent. of the QNB Group's eligible capital, the committee may approve the loan without further reference. Otherwise, the credit application is further submitted to the Group Board Executive Committee, with the Group Credit Committee's recommendation. The Group Board Executive Committee comprises five members of the Board of Directors and is chaired by the Vice-Chairman of QNB Group. Any approval by the Group Board Executive Committee is then reported to the Board of Directors for their information.

QNB is active in the credit approval process of its subsidiaries, either through requiring submission of credit applications (after the initial approval by the subsidiary credit committee) to QNB Group's Credit Department for a final decision or through QNB senior management representation on the subsidiary credit committee or supervisory board (through consultation). Credit Authorities delegated to subsidiary credit committees are set at levels determined by the obligor risk rating and tenor, with exclusions for certain sectors deemed high risk from time to time.

Any credit approval request recommended by a division for an amount below U.S.\$15 million equivalent may be approved by "Group Credit", which has been delegated approval authority by the Group Credit Committee. Group Credit also has the authority to approve renewal of previously approved credit facilities with a credit rating of 6- or better (see "*—Internal Risk Ratings and Related Credit Exposure*" below), provided there has been no adverse change in the business and/or financial condition of the borrower, nor deterioration of the terms and conditions of the credit facility, including security and collateral and where there has been no more than a one-level adverse change in the credit rating.

In addition to the credit approval threshold levels described above, the QNB Group has established four elements of "approval philosophy" to govern the entire credit approval process. In order for each credit to be approved:

- the borrower must have a clear repayment plan with two sources of repayment identified at the time of lending;
- the borrower's primary source of repayment must be from business cash flows and not from proceeds of the sale of any collateral or insurance policy (which are considered secondary sources of repayment);
- the borrower must provide complete, accurate and current financial information and, where appropriate, satisfactory collateral or security; and
- the transaction must not fall within the scope of activities that are against the QNB Group's policies.

The table below shows the QNB Group's maximum exposure to credit risk for on-balance sheet and certain off-balance sheet items as at 31 December 2015, 2014 and 2013. The maximum exposure set forth below is the gross amount, before taking into account the effect of mitigation through the use of master netting and collateral agreements.

	Gross Maximum Exposure As at 31 December			
-	2015	2014	2013	
-		(QR in thousands)		
Cash and Balances with Central Banks (Excluding Cash on				
Hand)	26,417,352	25,792,397	19,628,794	
Due from Banks	17,100,764	29,955,019	13,602,258	
Loans and Advances to Customers	388,292,129	338,129,995	310,712,046	
Investment Securities	78,799,227	65,920,817	76,726,819	
Other Assets	4,488,214	3,783,339	3,834,003	
-	515,097,686	463,581,567	424,503,920	
Contingent Liabilities	109,676,423	91,236,711	72,156,724	
Total	624,774,109	554,818,278	496,660,644	

Internal Risk Ratings and Related Credit Exposure

It is the QNB Group's policy to maintain accurate and consistent risk ratings across its credit portfolio. This facilitates focused management of the applicable risks and the comparison of credit exposures across all lines

of business, geographic regions and products. The rating system is supported by a variety of financial analytics, combined with processed market information to provide the main inputs for the measurement of counterparty risk. All internal risk ratings are tailored to the various categories and are derived in accordance with the QNB Group's rating policy. The attributable risk ratings are assessed and updated regularly, and the system consists of a ten-scale credit rating system (compared to QCB's five-scale credit rating system), of which seven (with positive and negative modifiers) relate to "performing", and three to "non-performing", as follows:

ORR	QCB Rating	Equivalent Moody's Rating	Equivalent S&P Rating	Grades
1	0	Aaa	AAA	
2+		Aa1	AA+	
2		Aa2	AA	
2-	А	Aa3	AA-	
3+		A1	A+	Investment Grade
3		A2	А	Investment Grade
3-		A3	A-	
4+		Baa1	BBB+	
4		Baa2	BBB	
4-		Baa3	BBB-	
5+		Ba1	BB+	
5		Ba2	BB	
5-	В	Ba3	BB-	
6+	Б	B1	B+	Sub-Investment Grade
6		B2	В	
6-		B3	В-	
7+		Caal	CCC+	
7		Caa2	CCC+	Watch List
7-		Caa3 to C	CCC- to C	watch List
8	С	25 per cent.	Specific Provision	
9	D	50 per cent.	Specific Provision	Default Grade
10	E	100 per cent.	Specific Provision	

QNB classifies problem loans as "Substandard" (8), "Doubtful" (9) and "Bad Debt" (10). The overall management of problem loans is the responsibility of the Remedial Department, which reports to the Group Chief Credit Officer. Interest payments in respect of problem loans are suspended automatically when the underlying loans have not been serviced for 90 days and, consequently, such loans are downgraded. If a borrower has more than one credit facility with the QNB Group, a downgrade of any single facility will lead to a full assessment of all outstanding credit with that borrower and will require the Remedial Department to recommend a plan of recovery.

Credit Risk Mitigation

The credit risk exposure in respect of a debtor, counterparty or other obligor is mitigated or reduced by taking various types of collateral. Every effort is made to ensure that any collateral provided by a potential client is perfected in accordance with local legal requirements before credit is provided against that collateral. Such collateral is also maintained in a secure format, and valuations are undertaken as required during the lifetime of the credit exposure.

The QNB Group has historically implemented a conservative credit policy. The QNB Group believes that its conservative approach to lending ensures that there is an adequate spread of the risk through a diverse product range and customer base (by geography, industry and obligor type). The QNB Group also believes that its conservative credit policy promotes the application of effective credit risk limits in its business, while providing adequate returns on the risk that is on par with the management's expectations. The QNB Group's effective monitoring of its risk, together with a conservative internal risk rating system and a timely recovery strategy, further strengthens QNB Group's belief that it adequately meets and exceeds all regulatory limits and guidelines to which its business is subject.

Risk Concentration for Maximum Exposure to Credit Risk by Industry Sector

The table below shows the QNB Group's financial assets and contingent liabilities in terms of industry sector for each of the years 2015, 2014 and 2013. The gross maximum exposure amounts and net maximum

exposure amounts show such figures before and after, respectively, taking into account collateral held or other credit enhancements.

	Gross Maximum Exposure	Net Maximum Exposure	Gross Maximum Exposure	Net Maximum Exposure	Gross Maximum Exposure	Net Maximum Exposure
	20	15	20	14	20	13
			(QR in th	(QR in thousands)		_
Government	122,640,902		97,556,831		109,557,873	
Government Agencies	153,502,145	41,982,778	156,970,794	38,013,192	162,665,091	24,192,410
Industry	24,096,227	21,064,373	21,772,178	16,556,983	17,525,455	15,582,352
Commercial	22,053,942	1,727,857	18,498,002	8,833,307	8,002,510	6,015,585
Services	94,712,640	59,397,471	76,353,787	30,826,938	59,043,170	27,430,872
Contracting	9,323,308	4,534,765	6,026,303	2,573,353	3,626,766	2,033,728
Real Estate	42,821,970	4,745,336	38,795,465	10,874,115	32,969,890	6,390,124
Personal	38,339,766	13,058,491	30,879,063	23,332,682	26,112,059	10,297,513
Others	7,606,786	6,910,514	16,729,144	14,397,919	5,001,106	4,872,357
Contingent Liabilities	109,676,423	109,676,423	91,236,711	91,236,711	72,156,724	72,156,724
Total	624,774,109	263,098,008	554,818,278	236,645,200	496,660,644	168,971,665

Credit Risk Reporting

The QNB Group has monitoring procedures put in place for all of its loans. These procedures include an annual (or more frequently on adverse developments) credit review by the Credit Department and monthly credit portfolio reporting. Any required change to a credit rating is performed immediately as deemed necessary. As part of the monitoring process, a reporting system is also in place that includes monthly Management Information Service ("**MIS**") reports sent to the responsible heads of business sections along with monthly reporting to senior management at the QNB Group and periodic reporting to the QCB.

International branch portfolios and QNB subsidiary portfolios are closely monitored at a monthly meeting of QNB Senior Risk staff (including the QNB Chief Risk Officer), at which concentrations, rating migration, NPLs, restructurings and watch list trends are reviewed and action and/or direction is given as appropriate. Risk Dashboards are maintained for each branch/entity.

Loss provisions are made by the QNB Group, following an automatic suspension of interest after nonservicing of the debt after a period of 90 days to reflect the potential loss from the borrowing relationship as follows: for credit rated '8' a provision of 20.0 per cent. loss is applied; for credit rated '9' a provision of 50.0 per cent. loss is applied; and for credit rated '10' a provision of 100.0 per cent. loss is applied.

The table below shows the value of the credit portfolio held by the QNB Group in terms of various credit rating ranges for each of the years 2015, 2014 and 2013.

	Year ended 31 December			
—	2015 2014		2013	
—		(QR in thousands)		
Equivalent Grades				
AAA to AA	154,746,273	131,084,048	117,434,294	
A+ to A	229,824,136	190,661,715	177,015,269	
BBB+ to BBB	3,603,693	3,206,388	900,761	
BB+ to B- and below	62,467,088	59,507,149	34,902,846	
Unrated ⁽¹⁾	174,132,919	170,358,978	166,407,474	
Total	624,774,109	554,818,278	496,660,644	

Note:

(1) Unrated exposures represent credit facilities granted to those corporations and individuals without external credit ratings.

The ratings used by the QNB Group are in line with the ratings and definitions published by international rating agencies. The above exposures include loans and advances which are neither past due nor impaired amounting to QR387.7 billion (U.S.\$106.5 billion) for 2015, QR337.9 billion (U.S.\$92.8 billion) for 2014 and QR310.7 billion (U.S.\$85.4 billion) for 2013.

The table below shows the amount of loans and advances that were past due, but not impaired, in terms of the type of loans and advances made and the length of the delinquency as at 31 December 2015, 2014 and 2013.

	Less than 30	31-60	61-90 D	
	Days	Days	Days	Total
		(QR in the		
As at 31 December 2015				
Corporate Lending		681,300	51,610	1,304,691
Small Business Lending		4,940	11,895	26,449
Consumer Lending	442,912	87,050	49,971	579,933
Residential Mortgages	108,660	36,305	33,494	178,459
Total	1,132,967	809,595	146,970	2,089,532
As at 31 December 2014				
Corporate Lending		128,645	117,042	901,573
Small Business Lending		7,345	3,359	58,375
Consumer Lending	360,259	169,750	22,098	552,107
Residential Mortgages	17,158	41,730	53	58,941
Total	1,080,974	347,470	142,552	1,570,996
A				
As at 31 December 2013	242.965	222 241	129 102	705 200
Corporate Lending		323,341	138,193	705,399
Small Business Lending		82,001	4,533	102,352
Consumer Lending		131,370	25,798	337,149
Residential Mortgages		34,696	1,800	56,135
Total	459,303	571,408	170,324	1,201,035

The table below shows the amount of loans and advances that have been renegotiated in terms of the type of loans and advances made for each of the years ended 2015, 2014 and 2013.

	Year ended 31 December			
	2015	2014	2013	
-		(QR in thousands)	
Corporate Lending	1,701,323	1,768,352	1,255,897	
Small Business Lending	17,606	55,313	151,972	
Consumer Lending	225,207	70,717	172,326	
Residential Mortgages	21,039	_	15,927	
Total	1,965,175	1,894,382	1,596,122	

The table below sets forth certain information in respect of loans and related information as at 30 September 2016 and 2015.

	As at 30 Se	ptember
	2016	2015
	(U.S.\$ in millio	ns, except for
	percenta	nges)
	(unaudited)	
Non-performing Loans (NPL)	2,555.5	1,500.8
NPL Ratio ⁽¹⁾ (%)	1.8%	1.5%
Allowance for Impairment of Loans and Advances	3,319.3	1,909.3
Coverage Ratio ⁽²⁾ (%)	130.0%	127.2%
Net Loans and Advances	139,322.7	100,705.0

Notes:

(2) Coverage Ratio means allowance for impairment of loans and advances divided by non-performing loans.

QNB, in accordance with its plans to implement an internal ratings-based ("**IRB**") approach, has implemented a ratings system to enhance the accuracy in both obligor and facility ratings, in line with Basel recommendations. With this ratings system and the portfolio management system under implementation, QNB believes that it will be able to accurately calculate the Probabilities of Default ("**PD**") and Loss Given Default ("**LGD**"), which would enable better calculations of the adequate reserve provisions as well as the RAROC calculations on obligor and portfolio levels.

⁽¹⁾ NPL Ratio means non-performing loans divided by total loans and advances.

Market Risk

Market risk is the risk to the QNB Group's earnings or capital due to changes in interest rates, foreign exchange rates, equity and bond security prices. The QNB Group's exposure to market risk arises due to positions held in both trading and banking books. All trading book transactions are hedged to within tightly defined limits or part of a 'back-to-back' transaction package, reflecting QNB's risk averse approach to trading risk.

The QNB Group applies standard and internal methodologies to quantify the trading market risk of positions held and the maximum losses expected, based upon a number of assumptions for various changes in market conditions. The QNB Group has defined limits on the value of risk that may be accepted (including the basis point value of interest rate positions, the currency open positions, value at risk and daily and monthly stop loss limits). The limits are monitored on a daily basis. Regular stress testing results and scenario analysis and periodic reports are provided to the Board of Directors, Group ALCO and Risk Committees on a regular basis to manage the risk.

Market risk to the QNB Group is managed through a conservative set of policies covering both trading and banking book risks.

Interest Rate Risk

Interest rate risk reflects the risk of a change in interest rates which might affect future earnings or the fair value of financial instruments. The QNB Group's exposure to trading interest rate risk is minimal. The QNB Group's exposure to interest rate risk is managed by the QNB Group using, where appropriate, various offbalance sheet instruments, primarily interest rate swaps. Maturities of assets and liabilities have been determined on the basis of contractual pricing. The following table summarises the repricing profile of the QNB Group's assets, liabilities and off-balance sheet exposures:

	Within 3 Months	3-12 Months	1-5 Years	More than 5 years	Non- interest sensitive	Total	Effective Interest Rate
			(QR in th	ousands)			
At 31 December 2015:							
Cash and Balances with							
Central Banks	4,685,411	_	_	_	26,880,360	31,565,771	
Due from Banks	15,895,096	648,306	_	_	557,362	17,100,764	1.64%
Loans and Advances	192,473,246	57,969,518	125,687,043	11,918,300	244,022	388,292,129	4.45%
Investments	11,608,068	18,259,328	39,552,073	9,379,758	10,308,569	89,107,796	6.12%
Other Assets	—	—	—	—	12,540,680	12,540,680	
Total Assets	224,661,821	76,877,152	165,239,116	21,298,058	50,530,993	538,607,140	
Due to Banks	28,687,926	6,891,377	49,613	-	652,682	36,281,598	1.63%
Customer Deposits	232,595,364	105,422,913	11,993,901	92,848	45,085,276	395,190,302	1.64%
Debt Securities	2,730,376	—	13,612,044	—	—	16,342,420	
Other Borrowings		800,038	260,965	—	—	15,120,489	
Other Liabilities	—	—	—	—	13,616,933	13,616,933	
Total Equity	—	—		_	62,055,398	62,055,398	
Total Liabilities							
and Equity		113,114,328	25,916,523	92,848	121,410,289	538,607,140	
Balance Sheet Items		(36,237,176)	139,322,593	21,205,210	(70,879,296)		
Off-Balance Sheet Items	21,488,080	10,093,332	(18,522,663)	(13,058,749)	_	—	
Interest Rate							
Sensitivity Gap	(31,923,251)	(26,143,844)	120,799,930	8,146,461	(70,879,296)		
Cumulative Interest Rate	(21.022.251)						
Sensitivity Gap	(31,923,251)	(58,067,095)	62,732,835	70,879,296			
At 31 December 2014:							
Cash and Balances with							
Central Banks	7,937,137	—		—	22,817,031	30,754,168	
Due from Banks	23,616,924	3,379,693	1,820,250	—	1,138,152	29,955,019	0.76%
Loans and Advances	160,578,639	53,823,668	120,230,592	2,492,801	1,004,295	338,129,995	4.48%
Investments	9,585,599	9,982,750	37,580,191	8,772,277	9,738,533	75,659,350	6.14%
Other Assets					11,858,144	11,858,144	
Total Assets	201,718,299	67,186,111	159,631,033	11,265,078	46,556,155	486,356,676	
Due to Banks	14,165,440	7,468,372	29,030		450,863	22,113,705	1.78%
Customer Deposits	185,429,675	121,850,775	7,480,046	78,592	45,498,891	360,337,979	1.65%
Debt Securities		5,451,308	9,978,921	3,618,756	_	21,779,361	
Other Borrowings	11,327,535	235,634	958,605	2,599	_	12,524,373	

	Within 3 Months	3-12 Months	1-5 Years	More than 5 years	Non- interest sensitive	Total	Effective Interest Rate
	5 Months	Months	(QR in th		schsitive	1000	Rate
Other Liabilities	_			iousaiius)	11,639,332	11,639,332	
Total Equity					57,961,926	57,961,926	
Total Liabilities					07,901,920	01,701,720	
and Equity	213,653,026	135,006,089	18,446,602	3,699,947	115,551,012	486,356,676	
Balance Sheet Items		(67,819,978)	141,184,431	7,565,131	(68,994,857)	_	
Off-Balance Sheet Items	25,656,149	6,633,300	(21,500,706)	(10,788,743)	· _	_	
Interest Rate							
Sensitivity Gap	13,721,422	(61,186,678)	119,683,725	(3,223,612)	(68,994,857)		
Cumulative Interest Rate		(47.465.256)	53 319 4 (0	(0.004.055			
Sensitivity Gap	13,721,422	(47,405,250)	72,218,469	68,994,857			
44 21 D							
At 31 December 2013: Cash and Balances with							
Cash and Balances with Central Banks	4,784,482				18,124,971	22,909,453	
Due from Banks	4,784,482	2,809,537	1,839,555		1,301,879	13,602,258	1.41%
Loans and Advances	122,422,538	33,680,434	125,200,370	27,644,447	1,764,257	310,712,046	4.47%
Investments		17,327,319	16,626,662	13,674,811	7,415,824	84,142,643	6.03%
Other Assets					12,119,708	12,119,708	
Total Assets	1 (2 0 0 (22)	53,817,290	143,666,587	41,319,258	40,726,639	443,486,108	
Due to Banks	8.625.297	2,456,836			485,910	11.568.043	1.31%
Customer Deposits	233,649,179	56.375.797	7,756,512	80,204	37,677,479	335,539,171	1.54%
Debt Securities	2,730,376			3,614,715		21,754,224	110 170
Other Borrowings	10,940,686	406,924	1,054,333	6,211		12,408,154	
Other Liabilities	_	_	_	_	8,489,232	8,489,232	
Total Equity	—	—			53,727,284	53,727,284	
Total Liabilities							
and Equity	255,945,538	59,239,557	24,219,978	3,701,130	100,379,905	443,486,108	
Balance Sheet Items	(91,989,204)	(5,422,267)	119,446,609	37,618,128	(59,653,266)	_	
Off-Balance Sheet Items	13,123,800	15,986,132	(18,086,142)	(11,023,790)			
Interest Rate		10 5/2 0/5	101 0/0 //=	AK 504 220			
Sensitivity Gap	(78,865,404)	10,563,865	101,360,467	26,594,338	(59,653,266)		
Cumulative Interest Rate	(78,865,404)	(68.301.539)	33.058.928	59,653,266	_		
Sensitivity Gap	(70,003,404)	(00,001,007)	55,050,720	57,035,200			

Liquidity Risk

Liquidity risk is the risk that an institution is unable to meet its planned and unplanned funding obligations, leading to an inability to support normal business activity or to incur unacceptable costs. QNB considers the prudent management of liquidity essential to ensuring a sustainable and profitable business and retaining the confidence of the financial markets. Liquidity risk can materialise as a result of firm-specific, industry-wide and market-wide liquidity events which may lead to cash outflows and may disrupt the availability of existing sources of funding.

To mitigate liquidity risk, the QNB Group maintains a portfolio of liquid assets and readily marketable securities and considers itself to be well-placed in terms of available liquidity, compliance, internal stress tests and regulatory standards (including Basel III) and day-to-day management of liquidity requirements and respective controls.

The QNB Group also maintains a Contingency Funding Plan that details the measurement and definition of internal and external liquidity stress as well as a plan of action in emergency and stress situations.

As part of the liquidity risk framework, the QNB Group has diversified its funding sources across markets, products and counterparties and ensures sufficient stable sources of funding on the balance sheet. In addition, careful consideration is given to maintain liabilities of appropriate tenor relative to QNB's asset base.

The table below summarises the maturity profile of the QNB Group's assets and liabilities. The contractual maturities of assets and liabilities have been determined on the basis of the remaining period at the balance sheet date to the contractual maturity date and do not take account of the effective maturities as indicated by the QNB Group's deposit retention history. Management monitors the maturity profile to ensure that adequate liquidity is maintained.

	Within 1 Month	1-3 Months	3-12 Months	1-5 Years	More than 5 Years	Total
-			(QR in the	usands)		
At 31 December 2015:						
Cash and Balances with						
Central Banks	15.340.996	_	_	_	16,224,775	31,565,771
Due from Bank	9,971,956	765,971	4,179,106	1,940,367	243,364	17,100,764
Loans and Advances	25,653,933	25,783,012	56,219,259	211,534,781	69,101,144	388,292,129
Investment Securities	6,481,768	5,189,374	18,353,435	39,612,721	19,470,498	89,107,796
Other Assets	2,789,199	158,509	2,373,866	1,590,702	5,628,404	12,540,680
Total Assets	60,237,852	31,896,866	81,125,666	254,678,571	110,668,185	538,607,140
Due to Banks	23,926,089	6,058,066	4,707,225	1,590,218		36,281,598
Customer Deposits	219,759,456	58,153,381	99,018,404	18,166,213	92,848	395,190,302
Debt Securities	· · · · —	· · · —	2,730,376	13,612,044	· —	16,342,420
Other Borrowings	107,811	618,046	2,716,192	11,678,440		15,120,489
Other Liabilities and Equity	5,761,778	6,347,469	1,354,211	150,353	62,058,520	75,672,331
Total Liabilities						
and Equity	249,555,134	71,176,962	110,526,408	45,197,268	62,151,368	538,607,140
Difference	(189,317,282)	(39,280,096)	(29,400,742)	209,481,303	48,516,817	_
44 21 D						
At 31 December 2014: Cash and Balances with						
Central Banks	18,676,251				12,077,917	30,754,168
Due from Bank	23,664,981	1,090,095	3,379,693	1,820,250	12,077,917	29,955,019
Loans and Advances	30,175,578	13,896,278	53,131,831	1,820,230	44,887,119	338,129,995
Investment Securities	3,554,068	5,834,065	10,050,658	37,712,386	18,508,173	75,659,350
Other Assets	4,484,307	62,037	97,807	1,624,307	5,589,686	11,858,144
-	80,555,185	20,882,475	66,659,989	237,196,132	81,062,895	486,356,676
Total Assets	11,497,968	3,118,335	7,468,372	29,030	01,002,070	22,113,705
Customer Deposits	184,382,417	48.085.418	120.392.190	7.467.325	10.629	360.337.979
Debt Securities	104,302,417	40,000,410	5,451,308	12,709,296	3,618,757	21,779,361
Other Borrowings	1,963,792	672,778	7,506,435	2,378,769	2,599	12,524,373
Other Liabilities and Equity	2,156,959	7,578,139	1,417,584	223,305	58,225,271	69,601,258
Total Liabilities	_,,	.,				.,,,
and Equity	200,001,136	59,454,670	142,235,889	22,807,725	61,857,256	486,356,676
Difference	(119,445,951)	(38,572,195)	(75,575,900)	214,388,407	19,205,639	
At 31 December 2013:						
Cash and Balances with						
Central Banks	8,815,538	1 005 105		1 020 555	14,093,915	22,909,453
Due from Bank	7,728,031	1,225,135	2,809,537	1,839,555		13,602,258
Loans and Advances	19,042,734	7,218,700	33,449,880	172,000,360	79,000,372	310,712,046
Investments	24,086,418 4,775,406	6,365,598 221,797	17,363,724 13,961	16,812,084 2,054,874	19,514,819 5,053,670	84,142,643 12,119,708
Other Assets	64,448,127	15,031,230	53,637,102	192,706,873	117,662,776	443,486,108
Total Assets	, ,	, ,	, ,	192,700,873	117,002,770	, ,
Due to Banks	9,054,421	56,786	2,456,836	0.216.042	100.270	11,568,043
Customer Deposits	205,758,678	68,671,962	51,692,118	9,316,043	100,370	335,539,171
Debt Securities	E2 720	17 466	1 615 222	18,139,509	3,614,715	21,754,224
Other Borrowings	53,739	17,466	1,615,222	10,715,516	6,211 53 724 802	12,408,154
Other Liabilities and Equity	3,164,986	3,689,174	496,310	1,131,153	53,734,893	62,216,516
Total Liabilities and Equity	218,031,824	72,435,388	56,260,486	39,302,221	57,456,189	443,486,108
Difference	(153,583,697)	(57,404,158)	(2,623,384)	153,404,652	60,206,587	, ,
2	(100,000,0077)	(27,104,100)	(=,0=0,00+)	100,104,004	00,200,007	

The table below summarises the maturity profile of the QNB Group's financial liabilities based on contractual undiscounted repayment obligations. Repayments which are subject to notice are treated as if notice were to be given immediately. However, the QNB Group expects that customers will not request repayment before the contractual repayment date.

The QNB Group maintains a portfolio of highly marketable and diverse assets that can be easily liquidated in the event of an unforeseen interruption to cash flow. The QNB Group maintains statutory reserves with the QCB and other Central Banks. Liquidity is assessed and managed using a variety of stressed scenarios applicable to the QNB Group.

The Bank has implemented a leading ALM and liquidity management solution to help optimise the management of the balance sheet, forecast key ratios over various timescales and ensure best practice is adhered to in monitoring limits and controls.

	Within 1 Month	1-3 Months	3-12 Months	1-5 Years	More than 5 Years	Total
-			(QR in the			
At 31 December 2015:						
Due to Banks	23,956,928	6,151,375	4,893,843	1,963,460		36,965,606
Derivative Financial Instruments						, ,
- Contractual Amounts Payable						
 Forward Contracts Contractual Amounts 	8,903,707	16,477,270	14,074,312	—	—	39,455,289
Receivable – Forward Contracts	(9,362,906)	(16,176,400)	(13,973,879)	_		(39,513,185)
Payable/(Receivable) – Others	30,896	34,696	231,556	235,892	37,103	570,143
Customer Deposits	220,332,347	59,874,547	102,475,712	18,166,213	93,098	400,941,917
Debt Securities	18,593	27,203	2,952,554	14,365,713		17,364,063
Other Borrowings	107,928	623,088	2,722,795	11,682,820		15,136,631
Total Liabilities	243,987,493	67,011,779	113,376,893	46,414,098	130,201	470,920,464
	<u> </u>	, ,	, ,			, ,
At 31 December 2014: Due to Banks	11,515,023	3,132,212	7,568,075	29,547		22,244,857
Derivative Financial Instruments	11,515,025	3,132,212	7,508,075	29,547		22,244,037
— Contractual Amounts Payable						
– Forward Contracts	13,155,337	13,642,393	3,849,135	73,702		30,720,567
— Contractual Amounts	10,100,007	10,012,090	0,010,100	10,102		20,720,207
Receivable - Forward Contracts	(13,206,542)	(13,763,634)	(3,772,086)	(73,710)		(30,815,972)
Payable/(Receivable) - Others	90,743	131,679	138,518	236,109	40,478	637,527
Customer Deposits	184,852,405	48,247,137	121,431,395	8,323,435	15,929	362,870,301
Debt Securities	18,383	49,008	5,801,539	13,846,741	3,661,250	23,376,921
Other Borrowings	1,964,471	693,148	7,559,540	2,394,064	2,599	12,613,822
Total Liabilities	198,389,820	52,131,943	142,576,116	24,829,888	3,720,256	421,648,023
At 31 December 2013:	0.050.050	54054	0 4 6 4 600			11 500 025
Due to Banks	9,059,250	56,876	2,464,699	—	—	11,580,825
Derivative Financial Instruments						
 — Contractual Amounts Payable – Forward Contracts 	6,538,222	1,831,287	6,005,394	37,835		14,412,738
- Contractual Amounts	0,338,222	1,031,207	0,005,594	57,855		14,412,736
Receivable – Forward Contracts	(6,544,967)	(1,866,454)	(6,041,215)	(37,835)	_	(14,490,471)
— Contractual Amounts	(0,5++,707)	(1,000,454)	(0,041,213)	(37,033)		(14,490,471)
Payable/(Receivable) – Others	19,481	32,085	110,542	(35,540)	(310,371)	(183,803)
Customer Deposits	205,962,556	68,980,986	52,157,347	9,651,421	111,210	336,863,520
Debt Securities	18,400	49,008	295,654	19,866,780	3,772,758	24,002,600
Other Borrowings	54,832	28,903	1,703,345	10,818,066	6,584	12,611,730
Total Liabilities	215,107,774	69,112,691	56,695,766	40,300,727	3,580,181	384,797,139

The table below shows a breakdown of QNB's deposits by sector as at 30 September 2016:

Source of Funding	Percentage of total deposits
	(unaudited)
Corporate Clients	56.7%
Individuals	21.7%
Government Agencies	18.7%
Government	2.9%

The table below summarises the contractual expiry dates by maturity of contingent liabilities:

		Contingent Liabilities						
	On Demand	1-3 months	3-12 months	1-5 years	More than 5 years	Total		
			(QR in th	ousands)				
As at 31 December 2015	33,252,004	29,104,103	49,511,585	12,278,901	12,617,635	136,764,228		
As at 31 December 2014	20,755,525	26,216,525	46,872,268	9,894,743	10,619,450	114,358,511		
As at 31 December 2013	10,148,509	18,481,973	36,280,292	9,988,371	8,773,803	83,672,948		

Foreign Exchange Risk

The QNB Group takes on exposure to fluctuations in prevailing foreign currency exchange rates on its financial position. The QNB Group has a set of limits on the level of currency exposure, which are monitored daily. The QNB Group has the following significant net exposures denominated in foreign currencies:

-	QR	U.S.\$	 (QR in th	Pounds Sterling ousands)	Other Currencies	Total
				,		
At 31 December 2015:						
Assets	250,227,539	134,731,302	29,091,545	29,294,975	95,261,779	538,607,140
Liabilities and Equity	180,536,357	217,675,112	29,509,381	29,302,230	81,584,060	538,607,140
Net Balance	(0) (0) 100		(11=000	(= • = =)		
Sheet Position	69,691,182	(82,943,810)	(417,836)	(7,255)	13,677,719	
At 31 December 2014: Assets Liabilities and Equity	257,177,347 194,429,861	112,251,897 182,908,675	19,191,223 19,950,187	18,311,376 18,225,124	79,424,833 70,842,829	486,356,676 486,356,676
Net Balance Sheet Position	62,747,486	(70,656,778)	(758,964)	86,252	8,582,004	
At 31 December 2013:						
Assets	266,810,508	88,866,935	20,019,148	9,513,215	58,276,302	443,486,108
Liabilities and Equity	178,314,754	190,956,798	20,784,642	9,638,513	43,791,401	443,486,108
Net Balance Sheet Position	88,495,754	(102,089,863)	(765,494)	(125,298)	14,484,901	

Currency Risk—Effect of Change in Fair Value of Currency

The table below indicates the effect of a reasonably likely movement of the currency rate against the Qatari Riyal on the income statement, with all other variables held constant:

	Change in Currency	Effect on Income Statement As at 31 December			
	Rate % 2015 2014		2013		
		((QR in thousands)	
Currency					
U.S.\$	+2	(1,658,876)	(1,413,136)	(2,041,797)	
Euro	+3	(12,535)	(22,769)	(22,965)	
Pounds Sterling	+2	(145)	1,725	(2,506)	
Other Currencies	+3	410,332	257,460	434,547	
U.S.\$	-2	1,658,876	1,413,136	2,041,797	
Euro	-3	12,535	22,769	22,965	
Pounds Sterling	-2	145	(1,725)	2,506	
Other Currencies	-3	(410,332)	(257,460)	(434,547)	

Equity Price Risk

Equity price risk is the risk that the fair values of equities decrease as a result of changes in the levels of equity indices and the value of individual stocks. The effect on equity due to a reasonably possible change in equity indices, with all other variables held constant, is as follows:

	Change in Equity Price	Effect on Other Comprehensi ve Income 2015	Change in Equity Price	Effect on Other Comprehensi ve Income 2014	Change in Equity Price	Effect on Other Comprehensi ve Income 2013
		(QR) (in		(QR) (in		(QR) (in
Market Indices	(%)	thousands)	(%)	thousands)	(%)	thousands)
Qatar Stock Exchange	±10	143,083	±10	75,242	±10	76,621

Risk Mitigation

As part of its management of market risk, the QNB Group uses derivatives and other instruments to manage exposures resulting from changes in interest rates, foreign currencies, equity risks and exposures arising from forecast transactions.

The table below shows the positive and negative fair values of derivative financial instruments, together with the notional amounts analysed by the term to maturity as at 31 December 2015, 2014 and 2013. The notional amounts, which provide an indication of the volumes of the transactions outstanding as at the year-end, do not necessarily reflect the amounts of future cash flows involved. These notional amounts, therefore, are neither indicative of the QNB Group's exposure to credit risk, which is generally limited to the positive fair value of the derivatives, or market risk.

				Notional/Expected amount by term to maturity			
	Positive	Negative	Notional	Within 3	3-12		More than
	Fair Value	Fair Value	Amount	Months	Months	1-5 Years	5 Years
			(0	QR in thousands)		
As at 31 December 2015:							
Derivatives Held for							
Trading:							
Forward Foreign Exchange							
Contracts	72,107	58,572	39,513,185	25,539,306	13,973,879		—
Caps and Floors	18,803	18,803	634,992	—		634,992	
Interest Rate Swaps	27,321	—	14,290,767	—	553,818	3,426,180	10,310,769
Derivatives Held as Cash							
Flow Hedges:	100 505			100 155		10 500 650	10.050 540
Interest Rate Swaps	102,795	599,330	36,545,129	400,455	4,563,262	18,522,663	13,058,749
Derivatives Held as Fair							
Value Hedges:							
Interest Rate Swaps		32	14,375	14,375			
Total	221,100	676,737	90,998,448	25,954,136	19,090,959	22,583,835	23,369,518
As at 31 December 2014:							
Derivatives Held for							
Trading:							
Forward Foreign Exchange	82,393	84,780	30,815,972	26,970,176	2 772 086	73,710	
Contracts	,	· · ·	· · ·	· · ·	3,772,086	,	_
Caps and Floors	27,357 13,229	27,357 114	1,939,262 6,727,696	884,751	346,711 609,360	707,800 2,387,259	2 721 077
Interest Rate Swaps Derivatives Held as Cash	15,229	114	0,727,090	_	009,500	2,387,239	3,731,077
Flow Hedges:	168,967	648,173	41 200 857	4,857,881	4 167 070	21 496 162	10,788,743
Interest Rate Swaps Derivatives Held as Fair	108,907	048,175	41,299,857	4,037,001	4,167,070	21,486,163	10,788,745
Value Hedges:	2.100	1 614	190 245	15 450	150 250	14 542	
Interest Rate Swaps	,	1,614	180,345	15,452	150,350	14,543	
Total	294,046	762,038	80,963,132	32,728,260	9,045,577	24,669,475	14,519,820

As at 31 December 2013:

				Notional/Expected amount by term to maturity			naturity
	Positive Fair Value	Negative Fair Value	Notional Amount	Within 3 Months	3-12 Months	1-5 Years	More than 5 Years
			(Q	R in thousands)			
Derivatives Held for Trading: Forward Foreign Exchange							
Contracts	149,264	140,483	14,490,471	8,411,421	6,041,215	37,835	_
Caps and Floors	30,159	30,159	2,400,676			2,400,676	
Interest Rate Swaps	16,763	1,573	7,654,962		453,640	2,737,274	4,464,048
Derivatives Held as Cash Flow Hedges:							
Interest Rate Swaps	571,759	104,392	31,663,378	_	2,736,836	17,902,752	11,023,790
Derivatives Held as Fair Value Hedges:							
Interest Rate Swaps	5,226	4,468	216,251	11,814	21,047	183,390	—
Total	773,171	281,075	56,425,738	8,423,235	9,252,738	23,261,927	15,487,838

Capital Management

The QNB Group maintains an actively managed capital base to cover risks inherent in the business. QNB has recently introduced risk infrastructure that allows the allocation of regulatory as well as economic capital for credit and investment decisions. The adequacy of the QNB Group's capital is monitored using, among other measures, the rules and ratios established by the Basel Committee on Banking Supervision and adopted by the QCB in supervising the QNB Group.

The primary objectives of the QNB Group's capital management are to ensure that the QNB Group complies with externally imposed capital requirements and that the QNB Group maintains strong credit ratings and healthy capital ratios in order to support its business and to maximise shareholders' value.

With the additional risk management systems being implemented as described above, QNB believes it will be able to make better calculations of various factors (including economic capital, obligor and investment or business unit) relating to its transactions, which, in turn, will enhance QNB's capital planning and management.

The table below shows the capital adequacy of the QNB Group by tiers and for each of the years 2015, 2014 and 2013 as per QCB Basel II requirements:

	As at 31 December			
	2015	2014	2013	
—		(QR in thousands)		
Common Equity Tier 1 Capital (CET1)	51,847,463	43,911,402		
Tier 1 Capital ⁽¹⁾	57,145	63,239	35,769,467	
Tier 2 Capital ⁽²⁾	34,852	41,634		
Total Eligible Capital	51,939,460	44,016,275	35,769,467	
Risk-Weighted Assets	318,371,905	272,491,947	228,869,675	
CET1 ratio	16.3%	16.1%	_	
Tier 1 Capital ratio	—	—	15.6%	
Total Capital ratio	16.3%	16.2%	15.6%	

Notes:

(1) Tier 1 capital includes issued capital, statutory reserve, other reserves and retained earnings including current year profit and excluding proposed dividend.

(2) Tier 2 capital includes risk reserve (up to 2.5 per cent. of risk-weighted assets) and 45.0 per cent. of the fair value reserve and currency translation adjustment if the balance is positive and 100.0 per cent. if negative.

The table below shows the QNB Group's capital adequacy ratio for the last four financial quarters.

	As at 30 September 2016	As at 30 June 2016	As at 31 March 2016	As at 31 December 2015
Total Eligible Capital (U.S.\$ in millions) ⁽¹⁾	16,280	16,708	14,099	14,269
Total Risk-Weighted Assets (U.S.\$ in millions) ⁽²⁾	114,026	117,780	88,984	87,465

	As at	As at	As at	As at
	30 September	30 June	31 March	31 December
	2016	2016	2016	2015
Capital Adequacy Ratio(%) ⁽³⁾	14.3%	14.2%	15.8%	16.3%

Notes:

The required capital adequacy ratio (i.e., minimum threshold including capital conservation buffer) is 12.5 per cent. under QCB Basel III requirements and 10.5 per cent. under Basel Committee on Banking Supervision Basel III requirements. QNB exceeds both thresholds with a capital adequacy ratio of 14.3 per cent. as at 30 September 2016.

QNB has already implemented internal procedures to comply with the QCB Basel III requirements. QNB's current capital adequacy ratios are above the minimum requirements outlined under the QCB Basel III requirements. The table below highlights QNB's current capital adequacy ratio against the requirements as set out by QCB:

	QNB Ratios	QQ	CB Basel III Rec	uired Ratios ⁽¹⁾⁽²	2)(3)
	30 September 2016	2016 ⁽⁴⁾	2017	2018	2019
			(per cent.)		
CET1 Capital/					
Risk-Weighted Assets	11.8	9.1	9.8	10.4	11.0
Tier 1 Capital/					
Risk-Weighted Assets	14.3	11.1	11.8	12.4	13.0
Total Capital/					
Risk-Weighted Assets	14.3	14.1	14.8	15.4	16.0
Leverage Ratio (Tier 1					
Capital/Exposure Measure)	7.6	3.0	3.0	3.0	3.0

Notes:

(1) Minimum thresholds implemented by the QCB, including a "capital conservation buffer" of 2.5 per cent. (to be met by CET1 capital).

(2) Under the QCB Basel III requirements, the QCB has the discretion to implement an additional "countercyclical buffer" during periods of excessive credit growth that would increase capital adequacy ratio requirements by up to 2.5 per cent.

(3) The Total Capital / Risk-Weighted Assets ratio is inclusive of the ICAAP capital charge of 1 per cent., which constitutes the minimum buffer and becomes effective from December 2016. This minimum charge calibration is subject to periodic review by the QCB, and the QCB may, upon its discretion, impose a revised minimum ICAAP charge.

The table below shows cash and other balances of the QNB Group held by the QCB and the central banks of certain other countries.

	As at 31 December			
-	2015	2014	2013	
-		(QR in thousands)		
Cash	5,148,419	4,961,771	3,280,659	
Cash Reserve with QCB	12,253,084	12,077,917	10,769,139	
Other Balances with QCB	288,743	2,721,736	140,004	
Balances with other Central Banks	13,875,525	10,992,744	8,719,651	
Total	31,565,771	30,754,168	22,909,453	

The QNB Group's cash reserve held with the QCB is a mandatory reserve and cannot be used to fund the QNB Group's day-to-day operations.

⁽¹⁾ Total Eligible Capital means Tier 1 capital (composed of Common Equity Tier 1 ("CET1") and Additional Tier 1 ("AT1")) and Tier 2 capital after required adjustments (as per QCB Basel III requirements). As per QCB Basel III requirements, Tier 1 capital (CET1 and AT1) includes eligible Tier 1 instruments, retained earnings, disclosed reserves and eligible portion of non-controlling interests. Tier 2 capital includes eligible Tier 2 instruments, amounts allocated towards allowances for loan loss and eligible portion of non-controlling interests.

⁽²⁾ Total Risk-Weighted Assets means total on and off-balance sheet items being multiplied by the associated risk factors relating to credit risk and amounts allocated for market risk and operational risk.

⁽³⁾ Capital Adequacy Ratio means total eligible capital divided by total risk-weighted assets.

⁽⁴⁾ QNB, having been identified as a DSIB by the QCB, is subject to an additional "DSIB buffer" of 2 per cent. (to be met by CET1 capital). The DSIB buffer will be phased in from 2016 to 2019 at 0.5 per cent. per year. The QCB may, at its discretion, increase this DSIB buffer to up to 3.5 per cent.

The table below shows the amounts due to the QNB Group from other banks and financial institutions.

	As at 31 December			
-	2015 2014 2013			
—		(QR in thousands)		
Current Accounts	989,708	2,291,073	1,315,408	
Placements	13,187,021	25,599,952	11,238,063	
Loans	2,924,035	2,063,994	1,048,787	
 Total	17,100,764	29,955,019	13,602,258	

Operational Risk

Operational risk is the risk of direct or indirect loss due to an event or action causing failure of technology, process, infrastructure, personnel and other risks having an operational risk impact. The QNB Group seeks to minimise actual or potential losses from operational risk failure through implementing a framework of policies and procedures to identify, assess, control, manage and report those risks. Controls include, but are not limited to, segregation of duties, system controls, authorisation and reconciliation procedures, staff education and assessment processes.

From an operational perspective, the QNB Group continues to fulfil, on an ongoing basis, its commitments in relation to the first pillar of Basel II and, as part of the compliance requirements under the second pillar, it has put in place an ICAAP.

In 2011, QNB became the first bank in Qatar to receive the 'ISO 27001:2005' standard relating to documenting information security management systems. On 7 July 2011, QNB obtained a certification, BS 25999-2:2007, from the British Standards Institute (or BSI Group) relating to business continuity management, which covers retail, corporate, investment, treasury, and wealth management divisions. QNB retains both certifications and successfully upgraded from BS25999 to ISO22301 for business continuity management in August 2012.

Other Risks

Other risks to which the QNB Group is exposed are regulatory risk, legal risk and reputational risk. Regulatory risk is controlled through a framework of compliance policies and procedures. With recent developments in the context of Basel III, the QNB Group has been proactive in participating in workshops held by QCB and other financial organisations such as the Institute of International Finance ("**IIF**"). The QNB Group is also becoming more active in developing and strengthening its relationships with all host regulators where the QNB Group operates, especially the FCA, the Central Bank of Oman and the Singapore Monetary Authority. Legal risk is managed through the effective use of internal and external legal advisers. Reputational risk is controlled through the regular examination of issues that are considered to have reputational repercussions for the QNB Group, with guidelines and policies being issued as appropriate. The QNB Group also has a detailed crisis management plan to handle emergency situations that relate to reputational risk.

Risk of Managing Customer Investments

The QNB Group provides custody and corporate administration to third-parties in relation to mutual funds marketed or managed by the QNB Group. These services give rise to legal and operational risk. Such risks are mitigated through detailed daily procedures and the monitoring and controlling of activities by line and department management to assure compliance with the established policies and procedures.

Risk Management Programmes

Group Risk Division

QNB has established the Group Risk Division ("**GRD**") to monitor and report on the QNB Group's risk management. GRD advises the Board of Directors (through the Group Board Risk Committee and the Group Chief Executive Officer) of the major risks which QNB faces and other related issues at least on a quarterly basis. GRD discusses with the Board of Directors certain regular topics, including those items that the Risk Committee rates as most critical, and a list of all risk or loss events (if any). In addition, GRD provides the

Board of Directors with updates regarding key credit risk indicators, business continuity challenges, intellectual property security issues, capital adequacy and legal cases raised by QNB. GRD reports directly to the Group Chief Executive Officer.

Group Internal Audit Division

QNB's Group Internal Audit Division ("GIAD") reports to the GBACC. GIAD is headed by the GCAE and it comprises Domestic Audit, International Audit and IT Audit and Follow-Up teams as described below.

The Domestic Audit Department covers Head Office operations and all areas of QNB's business in Qatar. It is staffed with members specialised in the relevant areas of the business, such as Retail, Corporate Banking and Credit, Treasury, Investments and Financial Control, Risk Management, Funds Management and Custody. All centralised services located in Qatar supporting the QNB Group's business across all jurisdictions are also audited as part of the domestic audit activity by functional specialists in the respective areas. Wholly-owned subsidiaries of the QNB Group, such as QNB Capital and QNB FS, are also covered by the Domestic Audit Department.

The International Audit Department covers overseas branches, representative offices, subsidiaries and associates of the QNB Group in jurisdictions outside Qatar in conformity with management agreements, if any. GIAD performs oversight of the subsidiaries, particularly overseas subsidiaries, in conformity with corporate governance and applicable regulatory requirements.

The IT Audit and Follow-Up Department covers the IT infrastructure of the Group and manages the Audit Follow UP function of the Division.

GIAD's audit implementation is in conformity with regulatory requirements in all operational jurisdictions and professional standards and guidelines issued by the relevant professional bodies such as the IIA-USA, IIA-UK & Ireland and ISACA-USA. In conformity with governance standards, a formal Internal Audit Charter, Terms of Reference of the GBACC and related formal Policy and Procedures are in place.

As required by the Internal Audit Charter, GIAD also participates in major projects in QNB supporting technology, systems development and implementation, thus providing added value to the QNB Group.

GIAD continuously monitors the changes in the control infrastructure resulting from the organic and acquisitive growth of the QNB Group. For example, for every new acquisition the QNB Group's GCAE conducts a visit to brief local management and staff on GIAD, audit approach and the control expectations of the QNB Group. These visits also enable GIAD to perform a preliminary review of the controls and processes in the new business, examine and evaluate corporate governance compliance and review the main regulatory requirements.

In the reports issued covering each Audit, GIAD classifies each issue as either a high, medium or low risk priority in order to facilitate prioritisation of appropriate action by management. Action plans with target dates for implementation of the recommendation by management are also included in the report. Implementation of action plans and closure of issues is monitored by GIAD regularly, and periodically an update is provided to the Group Board Risk Committee on the status of implementation. This follow-up process also covers issues raised by the regulators and external auditors from the perspective of resolution of issues and underlying risks. GIAD also holds bi-annual meetings with the Group Chief Executive Officer and executive management to discuss the status of implementation of audit recommendations across the QNB Group.

Group Compliance Division

QNB's Group compliance team supports and provides advice on the QNB Group's governance structure and reports directly to the GBACC. One of the goals of Group Compliance is to ensure that all aspects of QNB's domestic and international operations are fully compliant with the applicable local and international jurisdictional statutory requirements and standards. These statutory requirements include the Organisation for Economic Cooperation and Development's ("OECD") corporate governance principles, the Basel Committee's compliance requirements and Financial Action Task Force ("FATF") recommendations on Anti-Money Laundering and Counter-Terrorism Financing ("AML/CTF"). In line with the expansion of

QNB's international operations, QNB has continued to introduce new approaches and policies to better monitor and assess compliance.

Corporate Governance

The QNB Group considers that good corporate governance is a key factor in enhancing the image of the QNB Group, both locally and internationally, through a commitment to corporate culture that motivates directors, managers and employees to maximise operational efficiency and comply with principles of conduct, to ensure returns on investment and long-term productivity growth.

To ensure the proper application of the principles of good corporate governance, as stipulated in the guidelines issued by QCB and the Corporate Governance Code issued by the QFMA, the Board of Directors has approved the application of a comprehensive set of corporate governance policies and procedures within the QNB Group. Such governance policies and procedures also comply with all necessary legal and regulatory requirements and reflect the QNB Group's commitment to adhere to international standards developed by the OECD, recommendations of the Basel Commission, the International Network for Corporate Governance, and other international institutions.

Anti-Money Laundering

The Group Compliance Division is responsible for overseeing the countering of money laundering and terrorist financing risks in the QNB Group. The Group Chief Compliance Officer directly reports to the Board Audit and Compliance Committee for anti-money laundering ("AML") and counter-terrorism financing ("CTF") matters.

QNB's compliance division continuously evaluates the QNB Group's processes, operations and structures, and assesses environments in which it operates to improve controls and monitor compliance risks, in line with QCB directives and FATF recommendations.

On an annual basis, an annual AML/CTF Report is submitted to the Board by Group Compliance for appropriate review and consideration. The Report assesses the adequacy and effectiveness of QNB Group's policies, procedures, systems and controls in preventing money laundering and terrorist financing. Such policies, procedures, systems and controls are intended to prevent AML/CTF activities in line with the risk based approach concept. This approach helps facilitiate appropriate transaction oversight in accordance with the designated risk category.

AML/CTF activities are also subject to regular reviews and quality assurance assessment by the external auditors and the Group Internal Audit Division, together with other independent firms from time to time.

Monitoring compliance with respect to QNB's overseas operations

The Group compliance team provides support with respect to QNB's overseas operations by identifying the key regulatory requirements of the jurisdictions within which it operates and developing relationships with the relevant regulators. In addition, QNB has sought to establish an effective reporting structure which clearly defines the roles and responsibilities of each of its overseas operations with regard to compliance matters. The Group compliance team is providing quarterly compliance reporting, studies and analyses that categorise risk levels for a wide range of banking sector components in respect of the countries in which the QNB Group is operating.

Transparency

The QNB Group is committed to implementing high transparency and accountability standards through diligent monitoring of compliance-related issues and maintenance of an effective whistle-blowing and reporting policy.

Stress Testing

Following the principles set out in the Basel II Accord by the Basel Committee on Banking Supervision, QNB has in place an advanced framework for stress testing, which is wholly integrated with QNB's decision-making process based on the Basel II principles. The key components of the QNB stress testing framework

emphasise the use of stress testing and integration within QNB's risk governance, the methodologies being applied at each level of testing, the scenarios being used at each level of testing and stress testing of specific risks and products of QNB.

QNB's stress tests take into account a range of scenarios across QNB's business and its written policies and procedures for the stress tests are sufficiently granular for the purposes of Basel II. The stress testing framework at QNB covers all of the risks under Pillars I and II of Basel II, with special emphasis on risk materiality. Reverse stress testing is already being utilised within QNB to identify and to update QNB's risk profile and risk strategy. On a monthly basis, the mitigation framework is reviewed by the risk team and considered for further improvement. The Bank has also developed a recovery plan in line with industry best practice and regulatory requirements.

The table below shows the results of the QNB Group's stress tests as at 31 December 2015, 2014 and 2013 in relation to foreign exchange and equities:

	Results of the QNB Stress Tests As at 31 December		
	2015	2014	2013
	(QR in million	ns, except for per	centages)
Foreign Exchange (without U.S.\$):			
5% change in price	(663)	(395)	(0.15)
10% change in price	(1,325)	(791)	(0.31)
15% change in price	(1,988)	(1,186)	(0.46)
20% change in price	(2,651)	(1,582)	(0.62)
Foreign Exchange (including U.S.\$):			
5% change in price	(3,485)	(3,137)	(5,110)
10% change in price	(6,969)	(6,275)	(10,220)
15% change in price	(10,454)	(9,412)	(15,330)
20% change in price	(13,938)	(12,549)	(20,440)
Equities:			
5% price decline	(19.8)	(15.8)	(13.5)
10% price decline	(39.5)	(31.7)	(27)
15% price decline	(59.3)	(47.5)	(41)
20% price decline	(79.1)	(63.4)	(52)

The table below shows the results of the QNB Group's stress tests as at 31 December 2014, 2013 and 2012 in relation to interest rate stress testing:

	Ε	arnings/Market Value at Ris	sk		
		As at 31 December			
	2015	2014	2013		
	(QR in millions, except for percentages)				
Earnings at Risk for					
$100 \text{ bp}^{(1)}$	371 (2.9% of NII)	126 (1.0% of NII)	739 (7.7% of NII)		
Market Value of Equity at Risk for 100 bp ⁽¹⁾ NP ⁽²⁾	2,376 (3.83% of Equity)	2,000 (3.49% of Equity)	3,142 (5.85% of Equity)		
Market Value of Equity at Risk for 100 $bp^{(1)}P^{(3)}$	3,276 (5.28% of Equity)	2,903 (5.07% of Equity)	4,490 (8.36% of Equity)		
Market Value of Equity at Risk for 200 bp ⁽¹⁾ P ⁽³⁾	6,553 (10.56% of Equity)	5,806 (10.14% of Equity)	8,981 (16.72% of Equity)		

Notes:

(1) Basis point value.

(2) Non-parallel shift of the yield curve.

(3) Parallel shift of the yield curve.

Related Party Transactions

QNB adheres to, and is fully compliant with, strict guidelines set by the QCB with respect to related party transactions. Under the QCB guidelines, any loan or advance made by QNB to a member of the Board of

Directors (or to certain related persons/entities, his direct family members and any organisation where he is a partner or is able to exert management control or has given a guarantee ("**Connected Persons**")) must not exceed 7.0 per cent. of QNB's capital and reserves. The aggregate total for loans and advances made to the Board of Directors as a whole and their Connected Persons must not exceed 35.0 per cent. of QNB's capital and reserves. When dealing with related parties. Collateral is always required for any loan or advance to a related party and, moreover, the borrowing member of the Board of Directors cannot be part of any decision process as to whether or not to extend credit. QNB strictly prohibits any preferential treatment to members of the Board of Directors or their Connected Persons.

QNB's level of dealings with related parties is significantly lower than QCB's required thresholds. The table below shows QNB's aggregate related party dealings as at and for the years ended 31 December 2015, 2014 and 2013 quantified:

	2015	2014	2013
		(QR in thousands)	
Statement of Financial Position Items:			
Loans and Advances	1,797,141	1,659,244	1,122,243
Deposits	535,298	397,318	1,279,106
Contingent Liabilities and Other Commitments ⁽¹⁾	41,209	53,729	608,267
Income Statement Items:			
Interest and Commission Income	49,287	42,746	98,457
Interest and Commission Expense	4,545	4,711	21,928

Note:

(1) The Group has transactions in the ordinary course of business with directors, officers of the QNB Group and entities over which they have significant influence and control. The key management personnel are those persons having authority and responsibility in making financial and operating decisions.

MANAGEMENT

QNB's principal decision-making forum is the Board of Directors, which has overall responsibility for the management and strategy of QNB and is accountable for creating and delivering sustainable shareholder value through its guidance of QNB's business. It has unrestricted management powers, except to the extent provided by law, the Articles of Association or a resolution of the shareholders in General Assembly. The Board of Directors has delegated responsibility for the day-to-day management of QNB to the Group Chief Executive Officer and the Executive Management Team. QNB is committed to implementing high standards of corporate governance in order to enhance transparency and public confidence. In this regard, QNB has a number of Board and Management Committees to oversee this function.

Board of Directors

The Board of Directors is responsible for the overall strategic direction, supervision and control of QNB through the review and approval of major strategic initiatives, policies and objectives. The Board of Directors sets the standard for a sound corporate governance framework for the entire QNB Group. The Board of Directors has delegated responsibility for overall executive management to QNB's experienced Executive Management team under the leadership of the Group Chief Executive Officer.

The Board of Directors reviews and approves all of QNB's credit and investment policies through agreedupon limits and risk parameters. The Board of Directors meets regularly, at least six times a year, and reviews and approves QNB's annual budget, business plans and all capital expenditure. It is also the Board's responsibility to ensure the implementation of a framework of control covering Internal Audit, Compliance, Risk Management (credit risk, liquidity risk, market risk and operational risk) and Financial Control. See *"Risk Management and Compliance"*.

Assisting the Board of Directors in carrying out its duties and responsibilities are four sub-committees that report directly to it. These are the Group Board Executive Committee, the Group Board Risk Committee, the GBACC and the Group Board Nomination, Remuneration, Governance and Policies Committee.

As set out in the Articles of Association, the Board of Directors has 10 members. The composition of QNB's Board of Directors reflects the ownership structure of QNB, with five members of the Board of Directors, including the Chairman, being representatives of the QIA, with the remaining five members from the private sector being elected by shareholders at the General Assembly meeting. Members of the Board of Directors are appointed or elected for a period of three years. The majority of the Directors are required to attend for there to be a quorate Board of Directors meeting. A Director may appoint another Director to represent and vote for him in his absence. Decisions of the Board of Directors are made by majority votes of those present (in person or by proxy) at the meeting. In the event of a split decision, the Chairman holds the casting vote.

Members of the Board of Directors (with the exception of those appointed by the QIA) are required to own at least 40,000 shares, which are used as a collateral guarantee against the relevant Board of Directors' members' liability to QNB, the other shareholders, debtors and third-parties.

General Assembly

The General Assembly represents all of the shareholders of QNB and all of its meetings are to be held in Doha, Qatar. Every shareholder has the right to attend the General Assembly, either in person or by way of proxy, and has a number of votes equivalent to the number of shares held. The Board of Directors is required to be represented in the General Assembly by not less than the quorum required for meetings of the Board of Directors, which must include the Chairman or the Vice-Chairman.

An Ordinary General Assembly must be convened at least once a year, within the first four months following the end of QNB's financial year. The Board of Directors can call a meeting of the General Assembly or one can be called at the request of the auditor of QNB or the request of a number of shareholders representing not less than 10.0 per cent. of the share capital of QNB. A meeting of the Ordinary General Assembly is not valid unless it is attended by a number of shareholders representing at least 50.0 per cent. of QNB's share capital. If a quorum is not achieved, another meeting may be called and is valid, irrespective of the number of attendees. Resolutions of the Ordinary General Assembly are passed by majority of votes cast.

An Extraordinary General Assembly may be called by the Board of Directors or by a written request addressed to the Board of Directors from a number of shareholders holding not less than 25.0 per cent. of QNB's share capital. A meeting of the Extraordinary General Assembly is not valid unless it is attended by a number of shareholders representing at least 75.0 per cent. of QNB's share capital. If a quorum is not achieved, another meeting may be called and is valid if shareholders representing at least 50.0 per cent. of QNB's share capital attend. If a quorum is not secured at this second meeting, a third meeting may be called, which will be valid regardless of the number of attendees. Resolutions of the Extraordinary General Assembly are passed by a two-thirds majority of the shares represented at the meeting.

Members of the Board of Directors

As at the date of this Prospectus, the Board of Directors comprises the 10 members listed below:

Name	Position(s)	Date of Appointment ⁽¹⁾
H.E. Ali Shareef Al-Emadi	Chairman	2013
H.E. Sheikh Abdallah Bin Mohammed Bin Saud Al-Thani	Vice-Chairman	2015
H.E. Sheikh Hamad Bin Jaber Bin Jassim Al-Thani	Member	2004
H.E. Sheikh Abdulrahman Bin Saud Bin F J Al-Thani	Member	2016
Mr. Ali Hussain Ali Al-Sada	Member	1998
Mr. Bader Abdullah Darwish Fakhroo	Member	2001
Mr. Fahad Mohammed Fahad Buzwair ⁽²⁾	Member	2001
Mr. Mansoor Ebrahim Al-Mahmoud ⁽²⁾	Member	2004
Mr. Ahmad Yousuf H A Kamal	Member	2016
Mr. Fahd Ali Fahad Al-Hajri ⁽²⁾	Member	2016

Notes:

The business address of each of the directors is P.O. Box 1000, Doha, State of Qatar.

There are no potential conflicts of interest between the private interests or other duties of the Directors of QNB listed above and their duties to QNB, the Issuer or the Guarantor. However, the QNB Group does enter into transactions in the ordinary course of business with certain Directors. In the previous five years, no member of the Board of Directors of QNB has been convicted of any fraudulent offence, served as a director, partner, founder or senior manager of any organisation at the time of any bankruptcy, receivership, any official public incrimination or sanctions by statutory or regulatory authorities, including designated professional bodies, or has been disqualified by a court from acting as a director of an issuer or from acting in the management or conduct of affairs of any issuer.

Biographies

H.E. Ali Shareef Al-Emadi, Chairman

H.E. Ali Shareef Al-Emadi has been the Chairman of the Board of Directors since 7 July 2013, and previously served as Group Chief Executive Officer for QNB from 2005 to 2013. His Excellency is also currently the Minister of Finance of Qatar, the Secretary General to the Supreme Council for Economic Affairs & Investment and Chairman of the boards of Qatari Diar Company and Qatar Airways. His Excellency is also a Governor at the International Monetary Fund, the International Bank for Reconstruction and Development, the Islamic Development Bank, the OPEC Fund for International Development and the Arab Monetary Fund, Vice-Chairman of Ooredoo and a board member of Lycée Voltaire and the QIA and Chairman of its Investment Committee. His Excellency has a Bachelor's of Science degree in Finance from the University of Arizona in the United States.

H.E. Sheikh Abdallah Bin Mohammed Bin Saud Al-Thani, Vice-Chairman

H.E. Sheikh Abdallah Bin Mohammed Bin Saud Al-Thani is a Minister of State and has been a member of the Board of Directors since 2015. He was subsequently appointed as Vice-Chairman of the Board of Directors on 31 January 2016. Sheikh Abdullah is also currently the Chief Executive Officer of QIA, as well as being Chairman of Ooredoo, President Commissioner of Indosat (Indonesia) and Chairman of Wataniya

The Board of Directors are appointed for a three-year period. The last annual general meeting held on 31 January 2016 approved the appointment/election of the Board of Directors for another term of three years commencing from 2016.

⁽²⁾ Denotes membership of the GBACC.

Telecom (Kuwait). Sheikh Abdullah previously held the positions of Chief of the Royal Court (Amiri Diwan) from 2000 to 2005 and Member of the Qatari Planning Council from 2001 to 2004. Sheikh Abdullah has a background in aviation and the military. He is certified as a pilot instructor by the British Royal Air Force, having graduated from the British Army Air Corps in the United Kingdom. He then completed his studies at the Senior Army War College, Carlisle Barracks in the United States of America.

H.E. Sheikh Hamad Bin Jaber Bin Jassim Al-Thani, Member

H.E. Sheikh Hamad Bin Jaber Bin Jassim Al-Thani is the Chairman of the Group Board Executive Committee and a member of the Group Board Nomination, Remuneration, Governance and Policies Committee. He has been a member of the Board of Directors since 2004. He is also currently a Chairman of the permanent Population Committee and a member of the boards of Qatar University, Hamad Medical Corporation and Qatar Water & Electricity Company. Sheikh Hamad has a Bachelor's degree in Business Administration from the Metropolitan State College in the United States.

H.E. Sheikh Abdulrahman Bin Saud Bin F J Al-Thani, Member

H.E. Sheikh Abdulrahman Bin Saud Bin F J Al-Thani has been a member of the Board of Directors since 2016. He also serves on the Group Nomination, Remuneration, Governance and Policies Committee. Sheikh Abdulrahman is a Minister of State, and has previously held the positions of Chief of the Royal Court (the "**Emiri Diwan**") from 2005 to 2011, Personal Secretary to His Highness the Emir from 2003 to 2005, Deputy Minister of the Emiri Diwan from 2001 to 2003, Ambassador – Ministry of Foreign Affairs from 2000 to 2001 and Head of Political Administration of the Emiri Diwan from 1997 to 2000. He also serves as head of the Qatar Paralympic Committee, and is a member of the Council of the Ruling Family Affairs, the Consultative Council for the Georgetown University Branch in Qatar, Faculty of International Affairs, the Consultative Council for the Center for Contemporary Arab Studies – Georgetown University, Washington and the Board of Trustees for Qatar Museums Authority. Sheikh Abdulrahman holds a Master's degree in International Relations.

Mr. Ali-Hussain Ali Al-Sada, Member

Mr. Ali-Hussain Ali Al-Sada is a member of the Group Board Executive Committee and has been a member of the Board of Directors since 1998. He is also currently the Chairman of Qatar Syrian Company for Investment and Development, as well as being a member of the boards of Qatar Navigation, Safwah Financial Services, Tharawat Investment House and Dalala Holding Company.

Mr. Bader Abdullah Darwish Fakhroo, Member

Mr. Bader Abdullah Darwish Fakhroo is a member of the Group Board Executive Committee and has been a member of the Board of Directors since 2001. He is also currently the Chairman of Darwish Holdings.

Mr. Fahad Mohammed Fahad Buzwair, Member

Mr. Fahad Mohammed Fahad Buzwair is the Chairman of the Group Board Nomination, Remuneration, Governance and Policies Committee. He is also a member of the GBACC and has been a member of the Board of Directors since 2001. He is also currently the Chairman of Buzwair Group. Mr. Buzwair has a Bachelor's degree in Management Information Systems from George Washington University in the United States.

Mr. Mansoor Ebrahim Al-Mahmoud, Member

Mr. Mansoor Ebrahim Al-Mahmoud is the Chairman of the GBACC and has been a member of the Board of Directors since 2004. Mr. Al-Mahmoud is a member of the board of directors of Qatari Diar, Hassad Food Company, Enterprise Qatar and Doha Film Institute. Mr. Al-Mahmoud has a Bachelor's degree in Business Administration from George Washington University in the United States.

Mr. Ahmad Yousuf H A Kamal, Member

Mr. Ahmad Yousuf H A Kamal has been a member of the Board of Directors since 2016. Mr. Kamal also serves on the GBACC. Mr. Kamal is a board member of Qatar Industrial Manufacturing Company Q.S.C.

Mr. Kamal has broad business experience and is involved with various family business interests, particularly in the GCC region.

Mr. Fahd Ali Fahad Al-Hajri, Member

Mr. Fahd Ali Fahad Al-Hajri has been a member of the Board of Directors since 2016. He also serves on the GBACC. Mr. Al-Hajri has served as Financial Control Director at the Ministry of Finance since April 2015, and has previously held the positions of Strategic Planning Section Manager – Minister's Office at the Ministry of Finance from 2014 to 2015, Senior Technology Planner at the Qatar Foundation from 2013 to 2014 and Project Manager at the Qatar Foundation from 2008 to 2013. Mr. Al-Hajri holds a Bachelor's degree in Computer Science from George Washington University, United States.

Senior Management

In addition to the executive management appointed to the Board of Directors, the day-to-day management of QNB's business is conducted by the following senior managers (the "Senior Managers") who are considered relevant to establishing that QNB has the appropriate expertise and experience for the management of its business.

Name	Position(s)
Mr. Ali Ahmed Al-Kuwari	Group Chief Executive Officer
Mr. Abdullah Al-Khalifa	Executive General Manager, Chief Business Officer
Mr. Ali Rashid Al-Mohannadi	Executive General Manager, Chief Operating Officer
Mr. Ramzi Mari	General Manager, Chief Financial Officer
Mr. Grant Eric Lowen	General Manager, Chief Risk Officer
Mr. Yousef Mahmoud Al-Neama	General Manager, Group Corporate and Institutional Banking
Mr. Adel Abdulaziz Khashabi	General Manager, Asset and Wealth Management
Ms. Heba Ali Ghaith Al-Tamimi	General Manager, Retail Banking
Ms. Noor Mohamed Al-Naimi	General Manager, Group Treasury
Mr. Mark Kennedy	General Manager, International Banking
Mr. Yousef Al Othman	General Manager, Group Human Capital
Mr. Abdulla Abbas Kamal	General Manager, Group Administration and General Services
Mr. Yousef Darwish	General Manager, Group Communications
Mr. Adel Ali Al-Malki	General Manager, Group Information Technology
Mr. Nidal Al Naimi	Acting General Manager, Group Operations
Mr. Christian Eichner	General Manager, Group Strategy
Mr. Khaled Gamaleldin	Group Chief Audit Executive
Mr. Saleh Nofal	Group Chief Compliance Officer

The business address of each of the Senior Managers is P.O. Box 1000, Doha, State of Qatar.

There are no potential conflicts of interest between the private interests or other duties of the Senior Managers listed above and their duties to QNB. However, the QNB Group does enter into transactions in the ordinary course of business with certain Senior Managers.

Biographies

Mr. Ali Ahmed Al-Kuwari, Group Chief Executive Officer

Mr. Ali Ahmed Al-Kuwari joined QNB in 1988. He was appointed as Acting Group Chief Executive Officer in July 2013 and then Group Chief Executive Officer in December 2014. Prior to this, he was the Executive General Manager and Chief Business Officer of QNB. Mr. Al-Kuwari is responsible for all business lines of QNB and has played a key role in QNB becoming the largest financial institution in the MEA region. Mr. Al-Kuwari is also the Chairman of MasterCard Middle East and North Africa Advisory Board, Chairman of QNB Capital LLC, Chairman of QNB Indonesia and Chairman of CBI in the UAE, and Vice-Chairman of the Qatar Stock Exchange. Mr. Al-Kuwari has a Master's degree of Science in Management Information System from the Seattle Pacific University, and a Bachelor's degree in Math and Computer Science from Eastern Washington University. He also has attended a number of Executive programmes at Wharton School of Business, London Business School, Cambridge University and Duke University.

Mr. Abdullah Al-Khalifa, Executive General Manager, Chief Business Officer

Mr. Abdullah Al-Khalifa joined QNB in 1996 and currently serves as the Executive General Manager, Chief Business Officer and was previously General Manager, Corporate Banking. Mr. Al-Khalifa has almost 20 years of banking experience and is a member of the Board of Directors of the Housing Bank for Trade & Finance in Jordan, QNB ALAHLI in Egypt, Ecobank in Togo, QNB Finansbank in Turkey and QNB Capital in Qatar. Mr. Al-Khalifa holds a Bachelor's degree in Business Administration from Eastern Washington University in the United States.

Mr. Ali Rashid Al-Mohannadi, Executive General Manager, Chief Operating Officer

Mr. Ali Rashid Al-Mohannadi joined QNB in 1996 and currently serves as the Executive General Manager and Chief Operating Officer and was previously General Manager, Retail Banking and General Manager, Information Technology. Mr. Al-Mohannadi is a member of the board of directors of the Housing Bank for Trade & Finance in Jordan, QNB ALAHLI in Egypt, QNB Finansbank in Turkey and QNB Syria in Syria. Mr. Al-Mohannadi has almost 20 years of experience in the financial sector, and has a Bachelor's degree in Computer Science from Qatar University.

Mr. Ramzi Mari, General Manager, Chief Financial Officer

Mr. Ramzi Mari joined QNB in 1997 from the Bank of Jordan, and currently serves as the General Manager, Chief Financial Officer. Mr. Mari has almost 25 years of experience in the banking sector and passed the certified public accountant exam in the State of California in 1989. Mr. Mari holds a Master's degree in Accounting from California State University in the United States. Mr. Mari is a member of the Board of the Housing Bank for Trade & Finance in Jordan, QNB Finansbank in Turkey, QNB Capital in Qatar, Qatar International Holdings LLC in Luxembourg and QNB ALAHLI in Egypt.

Mr. Grant Eric Lowen, General Manager, Chief Risk Officer

Mr. Grant Eric Lowen joined QNB in 2012 and currently serves as the General Manager, Chief Risk Officer. Prior to joining QNB, Mr. Lowen was with the Commonwealth Bank of Australia and worked in Risk and Finance roles within Westpac Banking Corporation and KPMG. Mr. Lowen has over 30 years of experience in the financial sector and is a Chartered Accountant and member of Chartered Accountants Australia and New Zealand. Mr. Lowen is a member of the Board of QNB ALAHLI in Egypt, QNB Finansbank in Turkey and QNB Indonesia.

Mr. Yousef Mahmoud Al-Neama, General Manager, Corporate and Institutional Banking

Mr. Yousef Mahmoud Al-Neama joined QNB in 2005 and currently serves as the General Manager, Corporate Banking. Prior to joining QNB, Mr. Al-Neama held a variety of roles in financial institutions and corporations within Qatar and has over 15 years of experience in financial institutions. Mr. Al-Neama holds a BS in Aviation Management from Florida Tech. in the United States and a Diploma in Business Administration from Glamorgan University in Wales.

Mr. Adel Abdulaziz Khashabi, General Manager, Asset & Wealth Management

Mr. Adel Abdulaziz Khashabi joined QNB in 2008 and currently serves as the General Manager, Asset & Wealth Management. Prior to joining QNB, Mr. Khashabi held a variety of roles in financial institutions and corporations within Qatar and has over 25 years of experience in financial institutions. Mr. Khashabi holds a Bachelor's degree in Business Administration from the University of Arizona. He is also the Chairman of QNB Financial Services SPC, board member of CBI in the UAE and board member of QNB Banque Privée (Suisse) SA.

Ms. Heba Ali Ghaith Al-Tamimi, General Manager, Retail Banking

Ms. Heba Ali Ghaith Al-Tamimi started her career at QNB in 1998, having previously worked at Qatar National Navigation & Transport Co. Ltd. She has extensive experience in all aspects of corporate and treasury business streams through various senior management roles representing over 15 years of experience in financial institutions. Ms. Al-Tamimi graduated with a Bachelors of Commerce degree from Qatar

University in 1995. Ms. Al-Tamimi is a member of the board of directors of QNB Financial Services SPC, Growth Gate Capital (Abu Dhabi) and QNB ALAHLI.

Ms. Noor Mohamed Al-Naimi, General Manager, Group Treasury

Ms. Noor Mohamed Al-Naimi has 14 years of banking experience, joining QNB in April 2000. She has held various positions in the Treasury Operations and Control Division with her last position being Assistant General Manager Treasury Operations Trading & Investment before she was appointed as Acting General Manager Group Treasury in 2014, followed by General Manager, Group Treasury in June 2015. Ms. Al-Naimi has a Bachelor's degree in Business Administration from Qatar University.

Mr. Mark Kennedy, General Manager, International Banking

Mr. Mark Kennedy joined QNB Group in September 2015 and currently serves as General Manager of the International Banking Department. Prior to joining QNB, Mr. Kennedy worked for 33 years at HSBC Group plc as an International Manager, holding a variety of senior executive roles in Strategic Planning and Execution, Wholesale Banking, Corporate Banking, Risk, and Operations, in the Middle East, Asia, Europe, and North America. Mr. Kennedy holds a Bachelor's degree in History from Bristol University in the United Kingdom.

Mr. Yousef Al Othman, General Manager, Group Human Capital

Mr. Yousef Al Othman joined QNB in 2007 and currently serves as the General Manager, Group Human Capital. Prior to joining QNB, Mr. Al Othman held a variety of roles in financial institutions and corporations within Qatar and has over 25 years of experience in financial institutions. Mr. Al Othman holds a Bachelor's degree in Computer Science from the University of Southern California.

Mr. Abdulla Abbas Kamal, General Manager, Group Administration and General Services

Mr. Abdulla Abbas Kamal joined QNB in 1989 and currently serves as the General Manager, Group Administration and General Services. Prior to joining QNB, Mr. Kamal held a variety of roles in financial institutions and corporations within Qatar and has over 25 years of experience in financial institutions. Mr. Kamal holds a diploma in Banking and Credit Analysis from a number of reputed international institutions. Mr. Kamal is a board member of Al Jazeera Finance QSC.

Mr. Yousef Darwish, General Manager, Group Communications

Mr. Yousef Darwish joined QNB in 2010 and currently serves as the General Manager, Group Communications. Prior to joining QNB, Mr. Darwish held a variety of roles in financial institutions and corporations within Qatar and has over 10 years of experience in financial institutions. Mr. Darwish holds a Bachelor's degree in Marketing from Franklin University in the United States.

Mr. Adel Ali Al-Malki, General Manager, Group Information Technology

Mr. Adel Ali Al-Malki joined QNB in 2003 and currently serves as the General Manager, Group Information Technology. Prior to joining QNB, Mr. Al-Malki held a variety of information technology roles in organisations and Government within Qatar and has over 18 years of experience in information technology, information security and financial systems.

Mr. Nidal Al Naimi, Acting General Manager Group Operations

Mr. Nidal Al Naimi joined QNB in 2005 and currently serves as the Acting General Manager for Group Operations. Prior to joining QNB, Mr Al Naimi was with HSBC Bank, Qatar. Mr Al Naimi has a Bachelor's degree in marketing and he has around 15 years of experience between Retail and Operation banking sectors.

Mr. Christian Eichner, General Manager, Group Strategy

Mr. Christian Eichner joined QNB in 2009 and currently serves as the General Manager, Strategy. Prior to joining QNB, he worked in the financial services practice of a leading global consulting firm in Dubai since 2006. Before moving to the region, Mr. Eichner worked for a specialised consulting firm where he advised

financial services providers in Germany. Mr. Eichner holds a Master's degree in Business Administration from the University of Cologne in Germany.

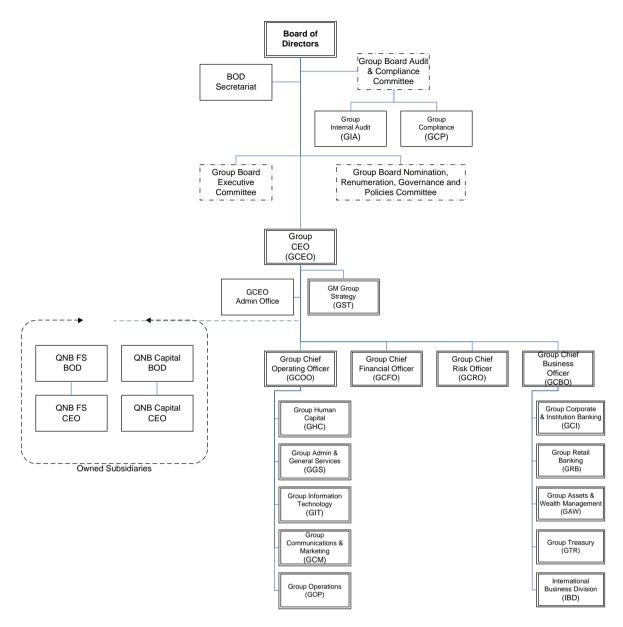
Mr. Khaled Gamaleldin, Group Chief Audit Executive

Mr. Khaled Gamaleldin joined QNB in March 2014 as the Group Chief Audit Executive with 28 years of Banking experience in leading banks in the region. Prior to joining QNB, Mr. Gamaleldin worked as GM – Chief Internal auditor for Al Rajhi Bank in Saudi Arabia and as GM – Chief Internal Auditor for Gulf Bank in Kuwait. In addition, Mr. Gamaleldin was previously working with QNB for 11 years in different roles in Internal Audit and as the Head of the Compliance Department. Mr. Gamaleldin is a Certified Public Accountant (CPA) from the State of Colorado, a Certified Fraud Examiner (CFE), Certified Anti-Money Laundering Specialist (CAMS) and has an MBA in International Finance and a Diploma in Risk Management.

Mr. Saleh Nofal, Group Chief Compliance Officer

Mr. Saleh Nofal joined QNB in June 2003 and currently serves as the Group Chief Compliance Officer. Prior to joining QNB, Mr. Nofal was with Arab Bank, Jordan National Bank, the Arab World Auditing Bureau and a Jordanian public accountancy firm. Mr. Nofal has more than 28 years of experience in the banking sector and is a Certified Internal Auditor, a Certified Fraud Examiner and a Certified Compliance Officer, holding a Bachelor's degree in Commerce and a professional Diploma in Auditing and Accounting.

The table below sets out the reporting lines within the Executive Management Team.



Compensation

For the year ended 31 December 2015, the aggregate total remuneration paid by QNB to the Senior Managers was QR44.8 million (U.S.\$12.3 million). In addition, QR11.4 million (U.S.\$3.1 million) was spent on Directors' fees.

The total amount set aside or accrued by QNB for fringe benefits (which include pension, retirement or other benefits) to the Directors, Senior Managers and certain other managers as at 31 December 2015 was QR1,042 thousand (U.S.\$286.2 thousand).

None of the Directors is under a service contract with QNB with respect to their role as a director, and QNB does not have contractual obligations to provide benefits to the Directors upon termination of their directorships.

Directors' and Senior Managers' Interests

QNB's Articles of Association require each of the members of the Board of Directors to own a minimum of 40,000 shares in QNB (except for those members appointed by QIA) while prohibiting any single person or a private entity from owning more than 2.0 per cent. of the shares in QNB. In compliance with both requirements, each member of the Board of Directors holds at least 40,000 shares in QNB, not to exceed 1.0

per cent. of the total outstanding shares as of the date of this Prospectus. In the second half of 2011, some members of the Senior Management team, both Qatari national and expatriate, became eligible to be part of a long-term incentive scheme whereby each was provided certain phantom shares that will be vested after four years, at which time a cash equivalent will be paid at maturity.

Other Directorships

In addition to their directorships of QNB and certain subsidiaries of QNB, the Directors hold or have held the following directorships, and are or were members of the following partnerships, within the past five years:

Name	Directorships/Partnerships
H.E Ali Shareef Al-Emadi	Qatar Diar Company, Qatar Airways, Ooredoo, QIA, Lycée Voltaire, International Monetary Fund, International Bank for Reconstruction and Development, Islamic Development Bank, OPEC Fund for International Development, the Arab Monetary Fund and Supreme Council for Economic Affairs and Investment.
H.E. Sheikh Abdallah Bin Mohammed Bin Saud Al-Thani	QIA, Ooredoo, Indosat and Wataniya Telecom.
H.E. Sheikh Hamad Bin Jabor Bin Jassim Al-Thani	Qatar University, Hamad Medical Corporation, Qatar Water & Electricity Company and Former President Qatar Statistics Authority.
H.E. Sheikh Abdulrahman Bin Saud Bin F J Al-Thani	Head of the Qatar Paralympic Committee, the Consultative Council for the Georgetown University Branch in Qatar, Faculty of International Affairs, the Consultative Council for the Center for Contemporary Arab Studies – Georgetown University, Washington and the Board of Trustees for Qatar Museums Authority.
Mr. Ali Hussain Ali Al-Sada	Qatar Syrian Company for Investment and Development, Qatar Navigation, Tharawat Investment House, Safwah Financial Services and Dalala Holding Company.
Mr. Bader Abdullah Darwish Fakhroo	Darwish Holdings.
Mr. Fahad Mohammed Fahad Buzwair	Buzwair Group.
Mr. Mansoor Ebrahim Al-Mahmoud	Qatari Diar, Hassad Food Company, Enterprise Qatar and Doha Film Institute.
Mr. Ahmad Yousuf H A Kamal	Qatar Industrial Manufacturing Company Q.S.C.
Mr. Fahd Ali Fahad Al-Hajri	_

Corporate Governance

QNB is committed to maintaining standards of corporate governance in order to enhance transparency and public confidence in QNB and its practices.

QNB's governance structure benefits extensively from the expert advice and support of Group Compliance, which reports directly to the GBACC. Group Compliance continually monitors and assesses all policies and procedures related to the QNB Group's operations exerting additional efforts to ensure compliance with local and international jurisdictional statutory requirements and QCB regulations, laws and standards. See "*Risk Management and Compliance—Risk Management Programmes—Group Compliance*".

Group Compliance also ensures that employees are aware of QNB's anti-money laundering and whistleblowing policies.

In compliance with the QCB's guidelines, QNB has established a Group Board Executive Committee, a GBACC and a Group Board Nomination, Remuneration, Governance and Policies Committee with formally

delegated duties and responsibilities and written terms of reference. The terms of reference of the Board of Directors include, but are not limited to:

- providing entrepreneurial leadership to the QNB Group within a framework of prudent and effective controls which enable risks to be assessed and managed;
- ensuring the establishment of a sound and robust risk management framework;
- approving the annual Corporate Governance Report in accordance with regulatory requirements;
- ensuring the independence, competence and balance of related entities' Boards of Directors either directly through the Group Board of Directors or through representatives thereto; and
- ensuring compliance with the Articles of Association and to recommend to the General Assembly any changes to be made therein.

During July 2015, the QCB issued new corporate governance instructions for banks which are intended to improve corporate governance culture and practices. These new requirements were implemented by QNB in 2016.

Group Board Audit and Compliance Committee

The GBACC consists of three Board members. The Group Chief Executive Officer, Group Chief Audit Executive, Group Chief Compliance Officer, Chief Financial Officer and Chief Risk Officer, together with the QNB Group's External Auditors may also attend as invitees, whenever required. During 2015, the committee held eight meetings and during 2016 (until the date of this Prospectus) held seven meetings.

The committee carries out its responsibilities dealing with a number of major areas including Financial Statements, Internal Control, Internal Audit, External Audit, Compliance, and Reporting Responsibilities. The committee also performs other activities as required by the Board of Directors. The committee reviews significant accounting and reporting issues, including complex or unusual transactions, in the light of regulatory directives and professional pronouncements, and correlates their impact on the financial statements of the QNB Group. The committee reviews the QNB Group's annual report, the notes thereto and related regulatory filings and considers the accuracy and completeness of the information before release. *See "Risk Management and Compliance—Group Board Audit and Compliance Committee"*.

Group Board Nomination, Remuneration, Governance and Policies Committee

The Group Board Nomination, Remuneration, Governance and Policies Committee is composed of three Board members and the Group Chief Executive Officer. During 2015, the committee held five meetings and during 2016 (until the date of this Prospectus) held three meetings.

The committee is primarily responsible for:

- identifying and assessing eligible and qualified candidates for Board and executive management positions according to the "fit-and-proper" criteria set by the committee, in addition to requirements for independent and non-executive directors;
- monitoring the induction, training and continuous professional development of the QNB Group's directors with regard to corporate governance matters;
- approving and reviewing QNB Group's remuneration and incentives guidelines and ensuring that the remuneration of the Board and executive management is in line with the criteria and limits set forth by the QCB and the Commercial Companies Law; and
- directing and overseeing the preparation and update of QNB Group's corporate governance manual, in collaboration with executive management and the GBACC.

Group Board Executive Committee

The Group Board Executive Committee is composed of four Board members, with H.E. Sheikh Hamad Bin Jabor Bin Jassim Al-Thani as the Chairman. The Group Chief Executive Officer attends all meetings, without voting powers. During 2015, the committee held five meetings and during 2016 (until the date of this Prospectus) held three meetings.

The committee is primarily responsible for:

- reviewing and endorsing for Board approval QNB Group's long-term strategy, annual business plans and budgets, based on economic and market conditions and Board directives;
- reviewing and approving credit proposals as per QNB Group's approved authority matrix;
- reviewing and approving QNB Group's corporate social responsibility strategy, in light of brand values across the QNB Group;
- reviewing and consolidating QNB Group's marketing, communications and resource distribution plans to support business development and growth; and
- reviewing and recommending action to be taken in respect of impaired loans, in line with delegated limits and authorities as approved by the Board and in line with QCB regulations.

Group Board Risk Committee

The Group Board Risk Committee is composed of three Board members, with H.E. Sheikh Hamad Bin Jabor Bin Jassim Al-Thani as the Chairman. The Group Chief Executive Officer attends all meetings of the Group Board Risk Committee, without voting powers. During 2016 (until the date of this Prospectus) the Group Board Risk Committee held three meetings. See *"Risk Management and Compliance—Board of Directors—Board Committees"* for further details regarding the Group Board Risk Committee.

Management Committees

The Board of Directors has established a number of Management Committees and criteria for management supervision through policy statements addressing both the major business activities of the QNB Group and the performance of Management. Such criteria include, but are not limited to:

- setting and developing strategies, plans, objectives and main policies for the QNB Group;
- ensuring adequate corporate governance policies and mechanisms are adopted and implemented across the QNB Group; and
- approving directly or through authorities delegated to the related Board level committees, the credit and investment policies of the QNB Group through setting particular parameterised risk appetite limits, including, among others, the following: country limits; industry and sector limits; counterparty limits; and transaction limits.

All of these committees have a majority for the quorum including the Chairman or Vice-Chairman. If a member is not available, a deputy representing that member must be present at the meeting. Decision consensus for all committees is by majority with the Chairman having a casting vote in the case of a tie, except for the Group Credit Committee where unanimous consensus is required. See "*Risk Management and Compliance*".

Day-to-day risk management is overseen by the Group Credit, Group Risk and Group Asset and Liability Committees who report directly to the Group Chief Executive Officer. These three Committees are the highest management level authorities on counterparty risk exposure and strategic investments (in the case of the Group Credit Committee) and asset and liability management (in the case of the Group Asset and Liability Committee). The Group Chief Risk Officer sits on all three Committees, whose other members are made up from various members of Senior Management. See "Risk Management and Compliance-Risk Management Framework".

Litigation Statement about Directors and Senior Management

Within the period of five years preceding the date of this Prospectus, none of the Directors or Senior Managers:

- has any convictions in relation to fraudulent offences;
- has been a director or senior manager of any company at the time of any bankruptcy, receivership or liquidation of such company; or
- has received any official public incrimination and/or sanction by any statutory or regulatory authorities (including designated professional bodies) or has been disqualified by a court from acting as a director of a company or from acting in the management or conduct of the affairs of a company.

OVERVIEW OF QATAR

Introduction

Qatar is one of the fastest growing economies in the world, with a real GDP growing at 3.6 and 4.0 per cent., respectively, in 2015 and 2014. Strong growth year-on-year has led to Qatar becoming one of the most prosperous countries in the world, with a nominal GDP per capita of QR245.6 thousand (U.S.\$67.5 thousand) in 2015. Much of Qatar's wealth is derived from its hydrocarbon resources. As at year-end 2015, Qatar's proven reserves of oil amounted to approximately 25.7 billion barrels, while its proven reserves of natural gas amounted to 866.2 tcf, according to BP's most recent "Statistical Review of World Energy" published in June 2016. According to the same report, Qatar's natural gas reserves are the third largest in the world and translated into 13.1 per cent. of overall global reserves in 2015. In December 2010, Qatar made world headlines when it was awarded the right to host the *Fédération Internationale de Football Association* (FIFA) 2022 World Cup. The World Cup provides opportunities for Qatar to invest in further developing its infrastructure and diversifying its economy.

In recent years, Qatar has focused on diversifying its economy in an effort to reduce its historical dependence on oil and gas revenues. The construction and real estate sectors have recently made substantial contributions to Qatar's economic growth, and significant investments have been made to increase economic returns from, in particular, petrochemicals, financial services, infrastructure development and tourism. As a result, nominal GDP for the non-oil and gas sector grew at a CAGR of 18.8 per cent. between 2005 and 2015. Nominal GDP for the non-oil and gas sector reached QR368 billion (U.S.\$101 billion), or 61.4 per cent. of Qatar's total nominal GDP, in 2015.

Qatar, which gained independence from the United Kingdom on 3 September 1971, was ruled by His Highness Sheikh Hamad Bin Khalifa Al-Thani from 27 June 1995 until 25 June 2013, on which date he handed power over to his fourth son, and the current Emir of Qatar, His Highness Sheikh Tamim bin Hamad bin Khalifa Al-Thani. During his reign, H.H. Sheikh Hamad implemented various initiatives designed to exploit the State's oil and gas resources in a responsible manner, thereby making rapid economic development and the construction of modern infrastructure possible in Qatar. During a period of rapid economic and social progress, Qatar has maintained its cultural and traditional values as an Arab and Islamic nation.

H.H. Sheikh Hamad also instituted a number of governmental reforms, including establishing a constitution that formally separates power among the executive, legislative and judicial branches. Qatar has also reformed its legal system to bring it in line with international laws, standards and practices. There is an organised set of institutions within Qatar that support growth in trade and commerce, both internally and externally, including the QFC, the QSE, and regulators, namely the QCB and the Qatar Financial Centre Regulatory Authority ("QFCRA"). Qatar has good relations with other members of the GCC and the wider Middle East in general. Qatar also has strong ties with the West, notably the United States, which maintains a significant military presence in the country. Qatar is a member of, among other international organisations, the United Nations ("UN"), the World Trade Organisation ("WTO") and the Organisation of Petroleum Exporting Countries ("OPEC"). Qatar has low levels of corruption and has established the National Committee for Integrity and Transparency and the Administrative Control and Transparency Authority, which are each responsible for implementing its obligations as a member of the UN. Qatar is also a signatory to the General Agreement on Tariffs and Trade ("GATT") and a number of other conventions and protocols. In addition to its memberships in international organisations, Oatar has hosted numerous economic, political and financial summits and conferences and, over the past several years, has become an important mediator in regional conflicts.

Geography

Qatar, which shares a land border as well as maritime boundaries with the Kingdom of Saudi Arabia, and maritime boundaries with Bahrain, the UAE and Iran, extends over a relatively flat, barren peninsula covered with sand that is approximately 160 kilometres long, covering a total area of approximately 11,493 square kilometres. Doha, which is located on the east coast of the Qatar peninsula, is Qatar's capital city as well as its commercial, financial and cultural centre. Doha is also the location of Qatar's international airport and main port facility. Qatar's most important industrial cities are Ras Laffan Industrial City (located to the north of Doha) and Mesaieed Industrial City (located to the south of Doha).

Population

The Ministry of Development Planning and Statistics (**MDPS**) estimated the total number of people in Qatar was 2,553,393 as of September 2016. The 2010 census conducted by the MDPS showed that the population in Qatar in April 2010 was 1,699,435, a 128.4 per cent. increase from the 2004 census population figure of 744,029. The 2010 census indicated that 46.9 per cent. of the total population resided in the capital city of Doha, with a further 26.8 per cent. residing in Al Rayyan. Non-Qatari nationals, primarily expatriate workers, make up a significant portion of the population in Qatar. Over 74.7 per cent. of the total population is economically active according to 2010 census data.

The official language of Qatar is Arabic, although English is widely spoken.

National Vision

In October 2008, the State's General Secretariat for Development Planning developed and published the Qatar National Vision 2030 (the "**National Vision**"). The National Vision defines broad future trends and long-term objectives for Qatar, providing the framework within which national strategies and implementation plans can be developed. Besides establishing the foundation for developing Qatar's future strategies and policies, the National Vision has also helped to strengthen the coordination among governmental agencies and integrate planning efforts for the Government, the private sector and civic organisations. The four cornerstones of the National Vision are human, social, economic and environmental development, in the context of which the State aims to balance: (i) modernisation and the preservation of traditions; (ii) the needs of the current generation and the needs of future generations; (iii) managed growth and uncontrolled expansion; (iv) the size and quality of the expatriate labour force; and (v) economic growth, social development and environmental management. The Qatar National Vision is to be achieved through a series of medium term plans. The first such six-year plan, referred to as the National Development Strategy (NDS 2011-16), was released in March 2011.

Foreign Relations

Qatar has been a member of the WTO since 1996. In line with its commitment to the WTO, Qatar's policies are focused on the liberalisation of the economy and trade, the reduction of tariffs, as well as increasing and diversifying exports. In 2001, Qatar hosted the Fourth WTO Ministerial Conference, which launched the current round of trade negotiations known as the Doha Development Agenda. There are currently no disputes at the WTO involving Qatar.

Qatar is also a member of OPEC and numerous other international and multilateral organisations, including, among others, the UN (where Qatar was a non-permanent member of the UN Security Council for the 2006-2007 term, and has served as the president of the 66th session of the UN General Assembly), the League of Arab States, the Organisation of The Islamic Conference, UNESCO, the Multinational Investment Guarantee Agency ("**MIGA**"), the IMF and the International Bank for Reconstruction and Development ("**IBRD**").

On 23 December 2008, representatives of 11 gas-producing nations, including Qatar, Russia and Iran, signed an intergovernmental memorandum and charter formally establishing the Gas Exporter Countries Forum ("GECF"), which chose Doha as the future headquarters for its permanent secretariat. The GECF Secretary General commenced his duties in Doha in February 2010. The GECF Liaison Office, which facilitates the affairs of the GECF, is also based in Doha. Apart from the regular Ministerial meetings, the first GECF gas summit was held in Doha in December 2011. The GECF's objectives include exchanging information on a broad range of issues such as new technologies, investment programmes, relations with natural gas consuming countries and environmental protection.

GCC Membership

Qatar is an advocate for regional integration and is a member of the GCC, whose other members are Bahrain, Kuwait, the UAE, Oman and Saudi Arabia. In 2003, the GCC established a customs union under which Qatar applies a common customs tariff of 5.0 per cent. to most products, with a limited number of exceptions. In 2005, as part of the GCC, Qatar joined the Istanbul Cooperation Initiative, which is a North Atlantic Treaty Organisation ("**NATO**") initiative to enhance regional security in the broader Middle East.

In 2001, the GCC proposed the establishment of a common currency with a view to deepening economic integration. The GCC monetary union is expected to improve the efficiency of financial services, lower transaction costs and increase transparency in the prices of goods and services. In December 2008, finance ministers of the GCC member states (other than Oman) signed an agreement establishing the framework of the monetary union. The agreement also provides for the establishment of a monetary council, which will finalise the details of the monetary union and is expected to be converted eventually into a GCC central bank. The agreement must be ratified by each member state in order for it to take effect. Currently, four of the six GCC members have signed the accord to join the monetary union—Qatar, Kuwait, Saudi Arabia and Bahrain —while the UAE and Oman have opted out. In May 2009, those GCC monetary council (the "GCC Monetary Council"), a precursor to a GCC central bank. In March 2010, Qatar, Kuwait, Saudi Arabia and Bahrain unanimously elected Saudi Arabia's Monetary Agency Governor as the first chairman of the GCC Monetary Council, representing the latest step in launching a single currency and laying the foundation for a GCC central bank. As yet, there has been no announcement of an official timetable for the progression of the GCC Monetary Union.

GCC states are expected to adopt a treaty on Value Added Tax ("**VAT**"), which has not been formally announced but is expected to come into force in 2018 or 2019. The tax will apply a single rate (expected to be 5 per cent.) to a broad basket of goods and services, with likely exceptions including basic food items, healthcare and education. The Qatar government is currently preparing for the introduction of VAT.

Economic Policy

Qatar's primary economic objective has been to create a thriving investment climate that both encourages domestic investment and identifies positive opportunities for outward investment. Qatar has increased its liquefied natural gas ("LNG") production capacity to 77 million tonnes per year, making investments across the LNG value chain. It has also worked to diversify its economy, resulting in strong growth in the non-oil and gas sectors.

Historically, Qatar's economy has been dependent on crude oil production. In the early 1990s, however, the State developed a multi-directional and fast-track strategy to accelerate the commercialisation of Qatar's substantial natural gas reserves as a means to diversify and ultimately modernise the economy. This strategy was implemented pursuant to a three-pronged approach, namely by developing LNG and gas-to-liquids ("GTL") for global export, pipeline gas for regional export markets, and by utilising gas for domestic petrochemical production and industrial consumption. In line with this strategy, Qatar has made large-scale investments across the entire value chain of LNG trains, tankers, and storage and receiving facilities, becoming the leading LNG producing and exporting country in the world, according to the USEIA.

Although Qatar is focused on ensuring optimal and sustainable development and commercialisation of the oil and gas sector, which continues to be the backbone of the economy, one of the cornerstones of Qatar's current economic policy is a commitment to diversify the overall economy so that Government revenues from the oil and gas sector are supplemented by an increased percentage of Government revenues from non-oil and gas-related activities. As set forth in the National Vision, Qatar's long-term economic objectives include developing its infrastructure and strengthening its private sector. In pursuit of these objectives, and consistent with increased revenues and surpluses, the State has increased total expenditure from QR121.6 billion (U.S.\$33.4 billion) for the fiscal year ended 31 March 2010 to QR248.8 billion (U.S.\$68.4 billion) for the shortened nine-month fiscal period ended 31 December 2015, funnelling much of this expenditure into major construction projects such as railway, the Lusail real estate development (including Energy City), the New Doha International Airport, ports, roads, healthcare and education.

Qatar is also strengthening the private sector by undertaking regulatory reforms aimed at improving Qatar's business climate and creating an environment that will support enterprise creation, private competition and foreign direct investment, including through taking steps such as liberalising the telecommunications sector and creating special economic zones. In addition, Qatar has sought to increase the country's attractiveness to foreign direct investment by implementing laws that allow more foreign participation in the domestic economy. For example, the Government has established the QFC, which enables global financial firms to operate in Qatar, although there are restrictions on such financial institutions dealing with retail customers.

In addition, on 1 January 2010, Law No. (21) of 2009 on Income Tax (the "**Income Tax Law**") came into effect. Under the Income Tax Law (which is applicable outside the QFC), taxable income in any taxable year

is now taxed at a flat tax rate of 10.0 per cent., except for certain oil and gas companies that will continue to be taxed at the previous rate of 35.0 per cent. This is part of a broad plan to diversify the Qatari economy to reduce reliance on the oil and gas sector, which accounted for approximately 38.6 per cent. of total nominal GDP in 2015. However, Qatari companies that are 100 per cent. owned by Qataris do not pay income tax.

In July 2014, a law was issued amending Law No. (13) of 2000 relating to foreign investment in Qatar, whereby the ceiling for non-Qatari ownership in companies listed on the QSE was increased from 25 per cent. to 49 per cent., subject to approval from the Ministry of Economy and Commerce. This replaced the requirement to obtain an exemption from the Council of Ministers in connection with any increase above the previous 25 per cent. ownership threshold. Citizens of the other GCC countries would be treated equally to Qatari citizens in connection with ownership of shares in companies listed on the QSE.

In June 2014, in its Annual Market Classification Review, MSCI Inc. upgraded Qatar from a "frontier market" to an "emerging market". This classification is among the criteria used by a large number of institutional investors and private equity funds to identify markets in which they can invest. This upgrade is expected to increase investment in Qatari securities with the entry of foreign institutional investors and passive or index-tracking investors.

Gross Domestic Product

Qatar's nominal GDP declined by 20.2 per cent. in 2015, principally as a result of lower oil prices. Annual nominal GDP grew by 27.9 per cent. in 2010, 35.7 per cent. in 2011, 12.1 per cent. in 2012, 6.1 per cent. in 2013 and 4.1 per cent. in 2014, generally reflecting trends in commodity prices during these periods. Qatar's total nominal GDP for the first quarter of 2016 declined by 14.7 per cent. as compared to the first quarter of 2015, based on preliminary MDPS data for 2016.

The following table sets forth certain information about Qatar's nominal GDP by economic sector and by percentage contribution to total nominal GDP for each of the five years ended 31 December 2015.

	Year end December									
	2011		2012		2013		2014		2015	
	Value	%	Value	%	Value	%	Value	%	Value	%
				(QR in	millions, exce	ept for perce	entages)			
Oil and gas sector	359,153	58.1	394,507	57.0	402,812	54.8	390,726	51.1	231,311	38.6
Non-oil and gas sector by										
activity:										
Finance, business services,										
insurance and real estate	70,267	11.4	76,599	11.1	86,958	11.8	101,189	13.2	87,643	14.6
Manufacturing ⁽²⁾	57,810	9.4	71,539	10.3	73,647	10.0	77,456	10.1	58,059	9.7
Construction	28,329	4.6	30,786	4.4	38,389	5.2	46,959	6.1	57,767	9.6
Trade, restaurants and hotels	35,601	5.8	38,946	5.6	45,458	6.2	52,226	6.8	52,579	8.8
Transport and communications	21,229	3.4	22,760	4.0	22,327	3.0	25,008	3.3	24,186	4.0
Electricity and water	2,932	0.5	3,360	0.5	3,946	0.5	4,308	0.6	3,464	0.6
Agriculture and fisheries	590	0.1	641	0.1	695	0.1	761	0.1	957	0.2
Other services ⁽³⁾	42,179	6.8	53,968	7.8	63,473	8.6	67,034	8.7	83,329	13.9
Total non-oil and gas sector	258,936	41.9	298,148	43.0	332,051	45.2	374,071	48.9	367,984	61.4
Total nominal GDP	618,089	100.0	692,655	100.0	734,863	100.0	764,797	100.0	599,925	100.0

Notes:

(1) The GDP figures are based on the latest available data from the MDPS.

(2) For purposes of calculating GDP, certain downstream activities generally associated with Qatar's oil and gas industry, such as the production and export of gas to liquids, petrochemicals, fertilisers, steel, aluminium, iron and metal coating, are included in the manufacturing sector as part of the non-oil and gas sector.

(3) Includes social services, imputed bank service charges, government services, household services and import duties.

Source: MDPS

The following table sets forth certain information about Qatar's nominal GDP by economic sector and by percentage contribution to total nominal GDP for the first quarter of 2015 and 2016, including the percentage change between these periods.

	Т					
-	2015		2016		Percentage	
	Value	%	Value	%	Change (%)	
		(QR in millio	(QR in millions, except for per			
Oil and gas sector	64,532	41.9	37,813	28.8	41.4	

	Т				
-	20	15	201	Percentage	
	Value	%	Value	%	Change (%)
		(QR in millio	ns, except for pe	ercentages)	
Oil and gas sector	64,532	41.9	37,813	28.8	41.4
Non-oil and gas sector by activity:					
Finance, business services,					
insurance and real estate	21,212	13.8	23,713	18.0	11.8
Manufacturing ⁽¹⁾	14,087	9.5	11,271	8.6	20.0
Construction	14,268	8.5	16,072	12.2	12.6
Trade, restaurants and hotels	12,131	8.5	12,963	9.9	6.9
Transport and communications	6,793	4.2	6,980	5.3	2.8
Electricity and water	683	0.7	752	0.6	10.1
Agriculture and fisheries	225	0.1	244	0.2	8.4
Other services ⁽²⁾	20,200	11.3	21,602	16.4	6.9
Total non-oil and gas sector	89,599	60.8	93,597	71.2	4.5
Total nominal GDP	154,131	100.0	131,410	100.0	14.7

Notes:

(1) For purposes of calculating GDP, certain downstream activities generally associated with Qatar's oil and gas industry, such as the production and export of gas to liquids, petrochemicals, fertilisers, steel, aluminium, iron and metal coating, are included in the manufacturing sector as part of the non-oil and gas sector.

(2) Includes social services, imputed bank service charges, government services, household services and import duties.

Source: MDPS

The Economy of Qatar

In 2015, Qatar's economic growth reached 3.6 per cent. Qatar is one of the most prosperous countries in the world, with a nominal GDP per capita of QR245.6 thousand (U.S.\$67.5 thousand) in 2015. Much of Qatar's wealth is derived from its hydrocarbon resources. As at year-end 2015, Qatar's proven reserves of oil amounted to approximately 25.7 billion barrels, while its proven reserves of natural gas amounted to 866. tcf, according to BP's "Statistical Review of World Energy" published in June 2016. According to the same report, Qatar's natural gas reserves are the third largest in the world and translated into 13.1 per cent. of overall global reserves in 2015. Virtually all of Qatar's proven reserves of natural gas and condensate are located in the North Field, which is estimated by the International Energy Agency (IEA) to be the largest non-associated gas field in the world. Qatar has approximately 135 years of proven gas reserves at current production levels, according to the same report.

Qatar's carefully planned exploitation of its hydrocarbon reserves resulted in a nominal GDP CAGR of 18.8 per cent. from 2005 to 2015. Qatar's total nominal GDP contracted by 20.2 per cent. in 2015 reaching QR599 billion (U.S.\$164.6 billion), as oil prices declined. Total nominal GDP in the first quarter of 2016 decreased by 14.7 per cent. to reach QR131 billion (U.S.\$36 billion), from QR154 billion (U.S.\$42 billion) in the first quarter of 2015.

In the early 1990s, Qatar developed a multi-directional and fast-track strategy to accelerate the commercialisation of its substantial natural gas reserves as a means to diversify and ultimately modernise Qatar's economy. In line with this strategy, Qatar has made large-scale investments across the entire value chain of LNG, including liquefaction trains, tankers, and storage and regasification facilities abroad. Qatar has been the world's leading LNG exporter since 2006. Qatar continues to be the leading global LNG exporter accounting for 31.4 per cent. of overall global LNG trade in 2015, according to BP. Through its flagship Qatargas and RasGas LNG projects, Qatar has developed its LNG business through strategic partnerships with a number of the world's leading oil and gas companies, including ExxonMobil, Shell, Total and ConocoPhillips. By investing across the entire LNG value chain, Qatar now enjoys meaningful cost advantages in the gas sector due to significant economies of scale and a low-cost structure. Qatar also has a good central geographic location for global shipping to all major gas consuming regions of the world and, based on contractual commitments, Qatari LNG is expected to be sold globally to customers in various regions, including Central and South America (Mexico and Argentina), Northwest Europe (the United Kingdom and Belgium), Western Europe (Italy, France and Spain), South Asia (India), East Asia (China, Malaysia, Thailand, South Korea, Japan and Taiwan) and the Middle East (UAE). Most of the LNG produced by Qatar's upstream ventures is sold under long-term take-or-pay agreements that provide certainty of volume offtake.

Qatar has also focused on developing and exploiting its natural gas resource base prudently beyond the LNG industry, implementing a downstream strategy driven by opportunities to add value to existing oil and gas production as well as the requirements of the domestic economy. QP has developed pipeline gas both for regional export markets and for domestic petrochemicals and industrial consumption. In addition, QP is the majority shareholder in a number of industrial companies located primarily at Mesaieed Industrial City, which use natural gas as feedstock and/or fuel to produce various value-added products, such as petrochemicals and fertiliser, steel, iron, aluminium and metal coating, both for domestic consumption and for export.

In recent years, Qatar has used its budget surpluses to diversify the economy through increased spending on infrastructure, social programmes, healthcare and education, which have modernised Qatar's economy. Qatar's economic growth has also enabled it to diversify its economy through domestic and international investment into different classes of assets. In 2005, the State established the QIA to propose and implement investments for Qatar's growing financial reserves, both domestically and abroad. The aim of the QIA is to strengthen the nation's economy through the diversification of asset classes across a wide range of geographies. Through the QIA, Qatar has made investments in private equity, the banking sector, real estate, publicly traded securities and alternative assets. With its growing portfolio of international and domestic long-term strategic investments, the QIA has continued to develop Qatar's economic diversification strategy while contributing to the nation's significant economic expansion.

As a response to the 2008-2009 global financial crisis and as a supportive measure to preserve the general stability in Qatar's banking sector, Qatar has provided financial support to its financial sector. During the first quarter of 2009 and in 2010 and 2011, the QIA began making direct capital injections into Qatar's commercial banking sector through the planned purchase in equity of ownership interests of up to 20.0 per cent. in all domestic banks listed on the QSE, excluding QNB. In addition, on 9 March 2009, the Government declared that in order to further support Qatar's banking sector, the State would purchase a portion of the investment portfolios of seven of the nine domestic banks listed on the QSE. These purchases were completed on 22 March 2009 at a total purchase price of approximately QR6.5 billion (U.S.\$1.8 billion). A significant portion of this investment portfolio purchase programme has been used by the Government to purchase ONB's investment portfolio by reference to ONB's market share of bank exposure to listed equities in Qatar. In an effort to further boost liquidity and encourage lending, in early September 2009, the State offered to buy a portion of the real estate portfolios and investments of nine domestic commercial banks at a sale price equivalent to the net book value of such portfolios and investments with a total ceiling amount of QR15.5 billion (U.S.\$4.3 billion). QNB took part in this real estate portfolio purchase programme offered by the Government, receiving a portion of that amount by reference to its market share of bank exposure to real estate in Oatar.

Oil and Gas Sector

The following table sets forth Qatar's total proven reserves of crude oil, natural gas and field condensate, as of 31 December 2015.

	As of 31 December 2015 ⁽¹⁾
	Proven
Natural gas (in tcf)	866.2
Oil and Condensates (in billions of barrels)	25.7
Total BOE (in billions) ⁽²⁾	188.0

Notes:

(1) For a description of how Qatar classifies proven reserves, see "Presentation of Certain Reserves Information".

(2) Proven reserves of natural gas have been converted to BOE using the methodology in BP's "Statistical Review of World Energy", which converts gas to BOE on a calorific basis according to a conversion factor of 1 bcf of gas to 0.19 million BOE. See "Presentation of Hydrocarbon Data".

Source: BP and QP

QP, which is wholly-owned by the State and represents the State's primary source of revenues, is responsible for all phases of the oil and gas industry in Qatar. The principal activities of QP and its subsidiaries and joint ventures cover exploration, drilling and production, storage and transport, and the marketing and sale of crude oil, condensates, pipeline gas, LNG, petrochemicals, GTL, steel, fertilisers and other products and services. QP conducts its operations and activities at various onshore and offshore locations, while certain hydrocarbon exploration activities and new projects are conducted under Production Sharing Agreements ("**PSA**") with international oil and gas companies. QP's downstream strategy is driven by opportunities to add value to existing oil and gas production as well as the requirements of the domestic economy. QP is also the majority shareholder in a number of industrial companies located primarily at Mesaieed Industrial City, which use natural gas as feedstock and/or fuel to produce various value-added products, such as petrochemicals, fertilisers and steel, both for domestic consumption and export. Although oil-related activities currently account for a significant portion of QP's revenues and net cash flows, the State expects that the contribution of non-oil revenues to QP's net cash flow will steadily increase relative to other sources of income, with the State deriving a majority of its oil and gas revenue from the sale of LNG and other natural gas in 2011 as a result of its investment in the commercialisation of Qatar's substantial natural gas reserves. Crude oil and refined products sales, however, continue to remain significant.

QP's strategy is to continue to contribute to the diversification of Qatar's economy and the State's assets by leveraging QP's experience along with the State's vast hydrocarbon wealth, to generate long-term returns on investment in the international oil and gas industry. In line with this strategy, QP has begun to invest outside Qatar in the oil and gas industry in foreign markets through its wholly-owned subsidiary, Qatar Petroleum International ("**QPI**"). QPI has also begun to explore and evaluate various investment and acquisition opportunities that would further optimise the operations of QP as well as maximise the value of Qatar's hydrocarbon resources, including by expanding into downstream activities in the natural gas sector, so that the State has greater involvement and ownership in the entire LNG value chain.

Non-Oil and Gas Sector

In recent years, Qatar has invested heavily in diversifying its economy to reduce its historically high dependence on oil and gas revenues. The non-oil and gas sector of Qatar now contributes significantly to the overall economy of the State, contributing 61.4 per cent. of total nominal GDP in 2015, as compared to 46.6 per cent. in 2004. In the coming years, the absolute value of the non-oil and gas sector is expected to continue to grow along with the overall economy of Qatar. The relative contribution of the non-oil and gas sector to total nominal GDP as compared to the oil and gas sector has fluctuated in recent years largely due to increases in production and volatile commodity prices. Within the non-oil and gas sector, the finance, business services, insurance and real estate sectors made the largest contribution to total nominal GDP in 2015, as has been the case since 2006.

The following table sets forth the nominal and percentage contribution of the non-oil and gas sector to Qatar's total nominal GDP for each of the last five years.

	Year end 31 December											
	201	011 2012			2013		201	2014		5		
	Value	%	Value	%	Value	%	Value	%	Value	%		
Non-oil and gas				(QR in	millions, exc	ept for per	centages)					
sector	258,936	41.9	298,148	43.0	332,051	45.2	374,071	48.9	368,874	61.4		

Source: MDPS

Qatar's Public Finance

General

Qatar has experienced significant revenue growth and large budget surpluses since 2001 (with the last recorded budget deficit taking place in 1999), driven primarily by the rapid development of its hydrocarbon sector. Government revenues stood at QR256 billion (U.S.\$70.3 billion) at the end of 2015. By 31 December 2015, there was an overall surplus of QR7 billion (U.S.\$1.9 billion), or 1.2 per cent. of GDP, lower than surpluses of previous years, as a result of lower global oil prices.

The Government's primary sources of budget revenues are oil and gas related revenues generated by QP's activities. In 2014 (the latest period for which a full-year breakdown is available), this accounted for 49 per cent. of the total revenues, down from 57 per cent. in the previous year. The Government's budget is formulated using a conservative estimate of the oil price per barrel for the relevant fiscal year: U.S.\$55 for the budget for the fiscal year ended 31 March 2012; U.S.\$65 for the budget for each of the fiscal years ended 31 March 2015; U.S.\$65 for the budget for the shortened nine-month fiscal period ended 31

December 2015; and U.S.\$48 for the budget for the fiscal year ended 31 December 2016. The Ministry of Finance receives royalties and tax revenue on export sales of crude oil, refined products and gas products, including LNG and downstream products from QP and its joint venture partners. In addition to such export sale receipts, the Government receives a significant portion of QP's net income as "investment income." Investment income accounted for 33 per cent. of total revenue in 2014 (based on both QP and non-QP related investment income earned by the Government). The Government has other revenue sources including customs duties, taxes on the operations of foreign owned businesses and charges for certain services provided by the Government.

The principal items of Government expenditure are the development of Qatar's infrastructure, the wages and salaries of Government employees and principal and interest payments in respect of Government indebtedness (both internal and external). Other items of Government expenditure include the provision of social services such as healthcare, education and the pensions of former Government employees, as well as utilities, such as water, electricity and telephone services. In recent years, the Government has increased aggregate expenditures substantially as the Government has invested in the development of Qatar's physical infrastructure to meet the needs of its growing population and to develop Qatar into a trade centre and leading LNG exporter. Expenditure growth has been characterised by gradual year-on-year growth at a CAGR of 10.2 per cent. between the fiscal year ended 31 March 2001 and the fiscal year ended 31 March 2004 and more significant year-on-year growth at a CAGR of 33.5 per cent. between the fiscal year ended 31 March 2008, as Qatar's larger infrastructure projects have moved from the planning phase to the development and construction phases. Qatar's expenditure continued to grow at a CAGR of 15.8 per cent. from the fiscal year ended 31 March 2008 to 31 December 2015, as the total expenditure increased to QR248.8 billion (U.S.\$68.4 billion) from QR86.2 billion (U.S.\$23.7 billion) in the fiscal year ended 31 March 2008.

In recent years, the Government has used the budget surplus for the purpose of investment both in Qatar and abroad. Investment of the surplus in Qatar has been focused on capital projects, particularly related to real estate development and transportation and social infrastructure. Investment outside Qatar has been focused primarily on securities and other capital market instruments, with Qatar acquiring stakes in leading international financial institutions and real estate holdings. These investments are administered by the QIA on the Government's behalf. A portion of the budget surplus has also been placed into stabilisation funds administered by the QIA. Education and health services are expected to be funded in future years by the interest derived from revenues of designated LNG trains currently being placed into dedicated stabilisation funds. The Government does not publish figures relating to the size, scope or performance of the portfolio of investments administered by the QIA.

Budget Policy and Process

The State budget plays a central role in Qatar's economy and is a key tool in achieving the Government's economic development goals. Fiscal policy is considered to be the core of the State's general economic policy, which aims to utilise fully Qatar's economic resources to raise the standard of living in Qatar and to achieve sustainable development through cooperation between the private and public sectors. Governmental expenditure is considered by the Government to be a primary stimulant of economic activity, and consequently a facilitator of economic growth in Qatar.

Until 31 March 2015, the Government operated under a fiscal year running from 1 April to 31 March. From 1 January 2016, the Government changed to a calendar year budget (1 January to 31 December). Therefore, the Government operated under a shortened nine-month fiscal period from 1 April 2015 to 31 December 2015, and has issued a budget for the full 2016 calendar year. Each year, the Budget Department of the Ministry of Finance supervises the preparation of ministerial and agency budgets for the following fiscal year. After approval by the Minister of Finance, the consolidated budget is submitted to the Council of Ministers for its approval (normally by 1 December in advance of the fiscal year, which commences on 1 January). The budget for capital projects is sent to the Advisory Council for discussion, and the Advisory Council submits its recommendations to the Council of Ministers for approval. Thereafter, the budget is submitted to the Emir for his approval and, if approved, a decree implementing the budget is issued.

Along with the release of the budget, the Ministry of Finance publishes a circular regarding the preparation of the State's budget. The circular provides that the financial policy of the State focuses on achieving the highest value for money possible for the State's budgetary resources, ensuring appropriate allocation of resources to enable timely execution of projects, including infrastructure and public services projects, improving

efficiency and cost savings in connection with government-related services, and stimulating private sector economic activity to increase growth and expand employment opportunities for Qatari nationals.

The following table sets forth the actual revenues, expenditure and overall surplus of the Government for each of the five fiscal years up to 31 March 2015.

	Fiscal year ended 31 March						
-	2011/12	2012/13	2013/2014	2014/2015			
-		(QR in milli	ons, actuals)				
Revenue:							
Oil and gas revenues	155,274	177,552	195,414	163,788			
Investment income	25,768	41,815	98,114	111,820			
Other revenue	41,584	64,956	49,230	60,949			
Total revenue	222,626	284,323	342,758	336,557			
Expenditure:							
Current expenditure:							
Salaries and Wages	29,713	34,873	42,001	44,870			
Interest Paid on Debt	11,240	9,891	7,584	6,649			
Supplies	20,090	17,288	15,053	15,084			
Other current expenditure	66,755	91,942	103,261	83,872			
Total current expenditure	127,798	153,994	167,899	150,476			
Total capital expenditure	52,102	51,663	69,650	62,626			
Total expenditure	179,900	205,657	237,549	213,102			
Overall surplus	42,726	78,666	105,209	123,455			

Source: Ministry of Finance and QCB citing the Ministry of Finance

Qatar's Indebtedness

The Government's total outstanding indebtedness as at 31 December 2015 was QR276.4 billion (U.S.\$75.9 billion), with internal indebtedness of QR193 billion (U.S.\$53 billion) or 69.8 per cent. of total indebtedness, and external indebtedness of QR83.4 billion (U.S.\$22.9 billion), or 30.2 per cent. of total indebtedness. Total indebtedness as at 31 December 2015 constituted 46.2 per cent. of Qatar's total nominal GDP in 2015.

A decision of the Council of Ministers, No. (17) of 2008 (as amended) established the State Finance Policy Committee, which comprises senior government officials, including the Minister of Finance as chairman, a representative of QCB as deputy chairman, and representatives of the QIA and QP. Under its mandate, the State Finance Policy Committee (a) provides guidance to all government-related entities that seek to access the international capital markets and (b) coordinates debt offerings by Qatari issuers in order to increase liquidity and optimise borrowing costs for Qatari borrowers.

The following table sets forth the Government's direct indebtedness as at 31 March 2013, 2014 and 2015 and 31 December 2015.

	А	s at 31 March		As at 31 December
	2013	2015		
—	(U.S	5.\$ in millions, excep	ot for percentages)	
Total internal indebtedness ⁽¹⁾	45,134.9	49,940.9	45,794.6	53,131.6
% of nominal GDP ⁽²⁾	24.2%	25.1%	22.2%	32.3%
Total external indebtedness ⁽³⁾⁽⁴⁾	23,901.1	20,412.1	18,406.6	22,912.1
% of nominal GDP ⁽²⁾	12.8%	10.3%	8.9%	13.9%
Total indebtedness ⁽⁴⁾	69,036.0	70,353.0	64,201.2	76,043.6
Total nominal GDP ⁽²⁾	186,833.5	198,727.7	206,224.7	599,295.0
% of nominal GDP ⁽²⁾	37.0%	35.4%	31.1%	46.2%

Notes:

(1) Internal indebtedness means direct indebtedness of the Government incurred inside Qatar (excluding guarantees by the Government), regardless of the currency of denomination.

(2) Up until the fiscal year ended 31 March 2015, indebtedness as a percentage of nominal GDP is calculated using nominal GDP figures on a calendar year basis and indebtedness for the fiscal year ending on 31 March of the following year. For example, indebtedness as at 31 March 2013 is compared to nominal GDP for 2012.

- (3) External indebtedness means direct indebtedness of the Government incurred by the Government outside Qatar (excluding
- guarantees by the Government), regardless of the currency of denomination.
- (4) Does not include any indebtedness guaranteed by the State.

Source: QCB

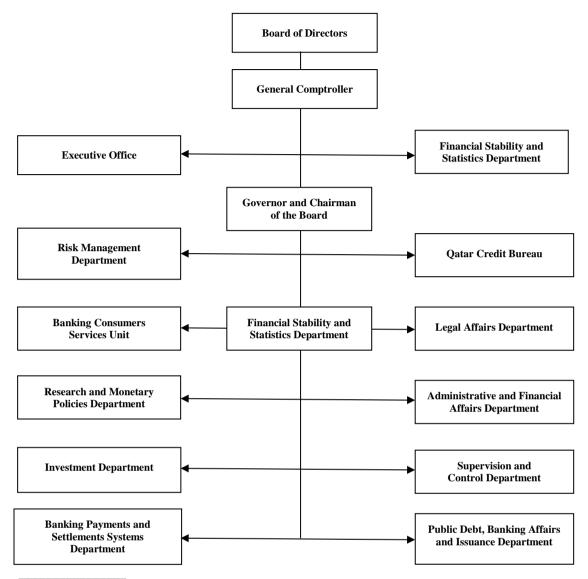
Qatar has never defaulted on any payment of principal, premium or interest on any of its internal or external indebtedness. Overall, Qatar's stable economic situation has improved its credit ratings over the past decade. Through a series of increases, Qatar's long-term credit rating by Standard & Poor's Ratings Services has improved from BBB as of February 1996 to AA as of July 2010, with a stable outlook. Similarly, Qatar's foreign and local currency bond ratings by Moody's Investors Service have improved from Baa2 as of September 1999 to Aa1 as of December 2008, although this rating was assigned a 'negative' outlook in May 2016.

Monetary and Financial System of Qatar

The QCB, the QFCRA and the QFMA are the three regulatory authorities tasked with regulating and supervising the monetary, banking and financial system, and the capital markets in Qatar. The Government has issued a new Banking Law (Law No. (13) of 2012) which is aimed at advancing the framework for financial regulation in Qatar and expanding the ambit of regulation to cover areas requiring new and enhanced financial regulation. It also lays the foundation for increased cooperation between the regulatory bodies in Qatar. The Banking Law, among other matters, mandates the QCB to act as the competent supreme authority in framing the policies for the regulation and supervision of all financial services and markets in Qatar, including the insurance sector which was previously regulated by the Ministry of Economy and Commerce (formerly known as the Ministry of Business and Trade).

The QCB formulates and implements monetary and exchange rate policies and is entrusted with the supervision of the banking system and non-bank financial institutions (including insurance companies). Its objectives include maintaining the stability of the riyal and its free convertibility to other currencies, the stability of commodity and service prices and the stability of the financial and banking system in Qatar. The QCB also acts as the primary supervisory authority and regulator for Qatar's commercial banks, and issues licences and consents to banking and financial services companies operating in Qatar. The QFCRA is an independent statutory body of the QFC that licenses and supervises banking, financial and insurance-related businesses that provide financial and advisory services in or from the QFC. The QFMA is the independent regulatory authority for Qatar's capital markets that regulates and supervises the QSE along with the securities industry and associated activities.

Qatar Central Bank



Source: QCB

The QCB was established as an independent organisation in 1993 and operates in coordination with the Ministry of Finance, which currently has one of five seats on the board of directors. The QCB is tasked with maintaining both monetary and financial stability. Monetary stability refers to stable prices and currency, while financial stability refers mainly to supervision, support and development of the financial sector. The QCB is managed by a board of directors, which is chaired by its Governor. The board of directors includes the Deputy Governor of the QCB and at least three other members, including a representative from the Ministry of Finance and a representative from the Ministry of Economy and Commerce (formerly known as the Ministry of Business and Trade). See "Banking Industry and Regulation in Qatar". The diagram above outlines the organisational structure of the QCB.

Qatar Financial Centre

The QFC is a financial and business centre established by the Government in 2005 with a view to attracting international financial services institutions and multinational corporations to Doha in order to grow and develop the market for financial services in the region. Unlike other financial centres in the region, the QFC is an onshore financial and business environment.

The QFC comprises four primary bodies: the QFC Authority ("**QFCA**"), the QFCRA, the QFC Civil and Commercial Court and the QFC Tribunal. The QFCA determines the commercial strategy of the QFC, while

the QFCRA regulates, authorises, supervises and, when necessary, disciplines banking, securities, insurance and other financial businesses carried on in or from the QFC. The QFCRA also registers and supervises the directors and other designated officers of the businesses authorised by it. The QFCRA regulatory approach is modelled closely on that of the UK's Financial Conduct Authority. The QFC Civil and Commercial Court has jurisdiction over disputes arising within the QFC, and the QFC Tribunal hears appeals against decisions of the QFCRA. The QFCRA, the Court and the Tribunal are all statutory independent bodies reporting to the Council of Ministers.

Firms operating under the QFC umbrella fall into two categories: those providing financial services, which are regulated activities, and those engaged in non-regulated activities in support of financial services.

As at 31 December 2014, approximately 39 per cent. of the firms operating under the QFC umbrella were regulated financial institutions, including global financial institutions. The QFCA has imposed tax at a rate of 10.0 per cent. on local source business profits to be applied retroactively from 1 January 2010. Firms licensed in the QFC are exempt from Qatarisation laws, are permitted full foreign ownership and are not bound by any restrictions on the remittance of profits outside Qatar.

Firms licensed by the QFCRA as banking business firms are authorised to conduct banking businesses, including, among other things, deposit taking and credit services. Under the QFC's licensing policy, such firms are currently prohibited from conducting retail banking with, or on behalf of, retail customers unless they obtain authorisation from the QFCRA. Financial institutions authorised by the QFCRA as investment management and advisory firms will be authorised to conduct activities such as dealing in investments (as agent), managing investments and providing custody services, among other things (depending on the scope of authorisation). As at 31 December 2014, the QFC included 65 regulated and 105 non-regulated firms. As of the same date, of the regulated firms, there were approximately 20 banking institutions, approximately 26 insurance, reinsurance and insurance mediation firms and approximately 20 asset management and investment firms. From the non-regulated firms, permitted activities include, among others, professional services such as legal, audit, tax, advisory and consultancy services.

Monetary Policy

Currently, Qatar's monetary policy is formulated by the QCB to, among other things, regulate interest rates, maintain the stability of the riyal, and control inflation. See "Banking Industry and Regulation in Qatar— Interest Rates" and "Inflation". While the QCB operates in coordination with the Ministry of Finance, it is independent from political interference in its management of monetary policy.

BANKING INDUSTRY AND REGULATION IN QATAR

Qatar Central Bank

In its supervisory capacity, the QCB oversees the activities of Qatar's commercial banks and non-bank financial institutions (including insurance companies) with a view to minimising banking and financial risk in Qatar's financial sector. The QCB conducts regular inspections of commercial banks and reviews reports and other mandatory data submitted by commercial banks, including monthly capital adequacy compliance reports.

The QCB has implemented regulations regarding non-performing loans, large exposures, country risk, money market and foreign exchange accounts, credit ratios, fixed assets for banks' use, reserve requirements and banks' investments. The QCB has the authority to impose penalties in the event that banks fail to comply with these regulations. The QCB requires commercial banks to maintain a minimum reserve requirement of 4.75 per cent. and a capital adequacy requirement of 10.0 per cent. in line with the "well-capitalised" level in the Basel II guidelines and above the guidelines minimum recommended level of 8.0 per cent. The QCB also requires each commercial bank to maintain a risk reserve balance of not less than 2.5 per cent. of the total amount of direct credit facilities provided by the bank and its subsidiaries as determined at the end of each year. Certain provisions and credit provided to the Ministry of Finance and credit secured by cash collateral are excluded from the calculation of the total amount of direct credit facilities for the purposes of determining the minimum risk reserve balance. A bank may not use any portion of its risk reserve amount without the prior approval of the QCB. Commercial banks are also required to have their annual accounts audited by the QCB's approved independent auditors and to obtain prior approval from the QCB to appoint senior management.

In January 2014, the QCB issued a circular to all commercial banks in Qatar (No. AR/2/2014) with instructions regarding the implementation of QCB Basel III requirements. The QCB's minimum recommended capital adequacy requirements under Basel III are currently 12.5 per cent. (including a capital conservation buffer of 2.5 per cent.). Commercial banks in Qatar are also required to maintain a minimum liquidity coverage ratio of 80 per cent. for 2016, to be increased to 90 per cent. in 2017 and 100 per cent. in 2018. This is a stricter timeline implemented by the QCB as QCB Basel III requirements for maintaining minimum liquidity coverage ratio commenced on 31 January 2014, with implementation to be completed by 1 January 2019. QCB has undertaken extensive groundwork in order to implement QCB Basel III requirements including the initiation of a test phase.

The OCB also imposes certain exposure limits and credit controls on commercial banks. No more than 20.0 per cent. of any bank's capital and reserves may be extended to a single customer in the form of credit facilities and no more than 25.0 per cent. of any commercial bank's capital and reserves may be extended to a single customer in the form of credit or investment facilities. Additionally, no customer may borrow more than QR3.0 billion (U.S.\$824.1 million) in aggregate from Qatar's commercial banks. Credit facilities extended to a single major shareholder in any bank cannot exceed 10.0 per cent. of that bank's capital and reserves. Credit facilities granted to a single country in the form of loans to customers or the government must not exceed 50.0 to 250.0 per cent. of banks' capital and reserves depending on the category of country. The maximum real estate finance that can be granted to all customers should not exceed 150.0 per cent. of the bank's capital and reserves. In April 2011, the OCB introduced maximum limits for individual consumer loans secured against salaries. Qatari nationals are not permitted to borrow more than QR2.0 million (U.S.\$549,450) with a maximum repayment period of six years. Expatriates are not permitted to borrow more than QR0.4 million (U.S.\$109,890) with a maximum repayment period of four years. In relation to real estate finance made available to individuals against their salary, the total real estate finance must not exceed 70.0 per cent. of the value of the mortgaged property. In relation to financing provided to other types of borrowers, the finance must not exceed 60.0 per cent. of the value of the mortgaged property. In 2010, the QCB also began the process of establishing the Qatar Credit Bureau in order to collect and make available consumer credit information to commercial banks. The Qatar Credit Bureau began operations in March 2011.

In its Article IV Country Report for Qatar published in April 2015, the IMF noted the following: (i) Qatar's macroeconomic performance has remained strong, driven by strong expansion in the non-hydrocarbon sector; (ii) the baseline macroeconomic outlook is positive with public investments keeping growth around 5 per cent. over the medium-term; (iii) inflation is projected to stay stable at 2 to 3 per cent., partly owing to the anticipated decline in commodity prices, including for food, and the fixed exchange rate; (iv) potential challenges include the risk of over-heating in the near term and over-capacity in the medium term as a result

of the public investment program; and (v) the possibility of a sharp decline in oil and gas prices remains the main medium-term risk; however, the authorities have ample fiscal and external buffers to deal with contingencies.

The QCB initiated single-factor stress testing of the portfolios of commercial banks in Qatar in 2010. The testing covers the broad areas of liquidity risk, credit risk, interest rate risk, foreign exchange risk and equity market risk. The results of these stress tests illustrate the possible impact of adverse financial conditions on a commercial banks' capital adequacy ratio or return on assets. Stress testing of commercial banks, on an aggregate basis, conducted by the QCB based on data for March 2010, suggested that neither the capital adequacy ratio nor the returns on assets of Qatar's commercial banks were significantly impaired. The IMF Article IV report published in April 2015 stated that stress tests indicate the banking system is well-capitalised and liquid. It also noted that stress tests by the QCB indicate the resilience of the banking system to many plausible shocks due to high capital and liquidity buffers and the QCB's facilities.

The QCB also issues domestic currency and conducts bank clearing operations and settlements. The investment department of the QCB manages the investments of the QCB's financial reserves that are primarily in the form of securities issued or guaranteed by other governments with maturities of up to 10 years. These investments are maintained at a level at least equal to 100.0 per cent. of the riyals issued by the QCB at any time.

The QCB directive to close the Islamic branches of conventional banks was made with the aim of bringing in enhanced supervision, more financial stability, and also enhancing monetary policy tools for Islamic banks.

The following table sets forth the QCB's balance sheet data as at 31 December 2011 to 31 July 2016.

		As at 31 December						
—	2011	2012	2013	2014	2015	2016		
=		(QR in	millions, except	as otherwise not	ed)			
Assets:								
Foreign assets:								
Gold	2,279.0	2,432.5	2,189.5	2,150.1	2,758.0	3,505.1		
Foreign securities	27,168.7	82,967.5	85,154.3	105,203.9	90,248.9	94,621.3		
Balances with foreign banks	29,765.5	33,354.3	64,166.3	47,699.2	40,756.5	33,383.9		
IMF reserve position	85.6	85.7	85.9	62.7	27.9	0.8		
SDR holdings	1,505.8	1,508.1	1,524.1	1,434.4	1,372.2	1,381.0		
Total foreign assets	60,804.6	120,348.1	153,120.1	156,550.3	135,172.5	132,892.1		
Claims on commercial banks	5,050.3	40,297.3	59,204.8	55,863.4	55,976.2	43,861.2		
Unclassified assets	616.3	591.5	670	1,134.8	2,833.6	18,949.9		
Total assets	66,471.2	161,236.9	212,994.4	213,548.5	193,973.3	195,703.2		
Liabilities:								
Reserve money: ⁽¹⁾								
Currency issued	9,092.3	10,975.7	12,340.4	14,075.8	14,985.2	15,769.7		
Deposits of local banks	5,660.4	13,518.7	6,234.0	11,592.2	3,196.8	7,000.3		
Total reserve money ⁽¹⁾	31,185.7	45,555.1	44,038.7	54,209.2	48,661.9	55,406.4		
Foreign liabilities	1,455.1	1,431.1	1,452.3	1,357.7	1,314.0	1,305.3		
Government deposits	13,914.0	16,983.3	52,805.0	34,632.7	7,946.5	3,611.5		
Capital accounts	12,167.1	12,295.7	12,444.5	30,603.7	51,795.1	51,758.9		
Reserve revaluation	3,296.1	4,033.3	3,382.0	2,175.7	0.0	18.4		
Unclassified liabilities	4,453.2	80,938.40	98,871.9	90,569.5	84,255.8	83,639.5		
Total liabilities ⁽²⁾	66,471.2	161,236.9	212,994.4	213,548.5	193,973.3	195,703.2		

Notes:

(1) Reserve requirements were QR16.4 billion (U.S.\$4.5 billion), QR21.1 billion (U.S.\$5.8 billion), QR25.5 billion (U.S.\$7.0 billion), QR28.5 billion (U.S.\$7.8 billion), QR30.5 billion (U.S.\$8.4 billion) and QR32.6 billion (U.S.\$9.0 billion) as at 31 December 2011, 2012, 2013, 2014, 2015 and 31 August 2016, respectively.

(2) Total liabilities is equal to the sum of Total Reserve Money, Foreign Liabilities, Government Deposits, Capital Accounts, Reserve Revaluation and Unclassified Liabilities.

Source: QCB

Interest Rates

Prior to 2000, the QCB imposed certain ceilings on the credit and deposit interest rates offered by commercial banks. The QCB removed these restrictions in order to further liberalise the financial sector. However, in April 2011 the QCB introduced a cap on interest rates that can be charged on personal loans of

1.5 per cent. over its benchmark lending rate and 1.0 per cent. per month for credit cards. Otherwise, Qatar's banking system is free from any form of interest rate ceilings.

The QCB utilises three different interest rates: a lending rate, a deposit rate and a reverse repo rate. The lending rate is used for the lending facility through which commercial banks can obtain liquidity from the QCB. The deposit rate is used for the deposit facility through which commercial banks can place deposits with the QCB. Both of these facilities may be rolled over to the next day, when transactions are executed electronically. The reverse repo rate is a pre-determined interest rate set by the QCB for reverse repo transactions entered into between the QCB and commercial banks. The overnight liquidity facility rate is used for overnight lending by the QCB to commercial banks.

Prior to July 2007, the QCB closely tracked the interest rates of the U.S. Federal Reserve as the Qatari riyal is pegged to the U.S. dollar. However, the QCB has not deemed it necessary to reduce interest rates to the same extent, or as quickly, as the U.S. Federal Reserve on the last several occasions that the latter has reduced its interest rates. As of the date of this Prospectus, the QCB deposit rate is 0.75 per cent. (down from 4.0 per cent. in early 2008) and its lending rate is 4.5 per cent., most recently lowered from 5.0 per cent. on 11 August 2011.

Currency

The Qatari riyal has been fixed to the U.S. dollar at a rate of QR3.64 per U.S. dollar since 1980. It is one of the QCB's objectives to keep the riyal stable against the U.S. dollar. As the riyal is pegged to the U.S. dollar, the exchange rate of the riyal against other major currencies fluctuates in line with the movements of the exchange rate of the U.S. dollar against such currencies. Certain countries in the GCC, including Qatar, are considering a unified GCC currency. See "Overview of Qatar—GCC membership".

Inflation

Consumer Price Index (the "**CPI**") inflation in Qatar increased every year from 0.2 per cent. in 2002 to 15.2 per cent. in 2008 with a CAGR of 9.7 per cent. over the period. Qatar witnessed inflation of 1.8 per cent. in 2012, 3.2 per cent. in 2013, 3.1 per cent. in 2014 and 1.8 per cent. in 2015. The Ministry of Development Planning and Statistics ("**MDPS**") has recently revised the representative basket of consumer goods and the weights upon which the CPI calculations are based. The CPI index has been rebased on 2013 prices (previously it was based on 2007 prices). According to the MDPS, the revision was done to better reflect the changing pattern of consumption in Qatar. As a result, the latest available data suggests that inflation has increased to 2.9 per cent. for August 2016 (as compared to August 2015), mainly reflecting lower housing inflation (given that housing constitutes 21.9 per cent. of the overall inflation rate) and lower food prices (given that food constitutes 12.6 per cent. of the overall inflation rate).

The increase in inflation prior to 2009 was primarily accounted for by the rapid and sustained increase in rental prices, as well as an increase in international food and raw material prices. Prior to 2009, the rental component of the CPI was increasing sharply by 19.7 per cent. in 2008 on average, 29.2 per cent. in 2007 and 25.9 per cent. in 2006. In order to address the domestic housing shortage and control housing prices, the Government supported several domestic and residential construction projects. As a result, cost pressure was abated and rental prices stabilised. The housing cost component of CPI fell by 12.0 per cent. in 2009 on average, 12.7 per cent. in 2010, 4.9 per cent. in 2011, 3.2 per cent. in 2012, but thereafter rose by 5.8 per cent. in 2013, 6.9 per cent. in 2014 and 2.1 per cent. in 2015. Housing cost inflation has slowed this year and stood at 3.8 per cent. in August 2016 (as compared to August 2015).

The QCB uses various monetary instruments to address price stability. The required reserve ratio for commercial banks was increased by two percentage points to 4.75 per cent. in 2008 in an effort to absorb excess liquidity from the domestic markets. Certificates of deposit for terms of one, three, six and nine months were increased from zero at the end of 2007 to a total of QR8.0 billion (U.S.\$2.2 billion) as at March 2010, and were subsequently reduced to zero in 2011. They have remained at zero until the date of this Prospectus. In addition, the QCB maintained its lending interest rate at 5.5 per cent. from 2007 until April 2011 and its deposit interest rate at 2.0 per cent. from May 2008 until August 2010. The most recent cuts took place in August 2011, wherein rates went down on lending from 5.0 per cent. to 4.5 per cent. and for deposits from 1.0 per cent. to 0.75 per cent. The U.S. Federal Reserve Bank reduced its benchmark deposit rate on several occasions from 5.25 per cent. in September 2007 to 0.00–0.25 per cent. in December 2008.

The following table sets forth the CPI and annual average percentage change for each of the years indicated, as well as the share represented by each item in the general index using the previous series, which was based on 2007 prices using a basket of eight goods and services.

			Annual Averages						
Based on 2007 prices:		2011		201	2	2013		2014	
	% share in index	Index	%	Index	%	Index	%	Index	%
Housing	32.2	87.4	(4.9)	84.6	(3.2)	89.5	5.8	95.7	6.9
Food, beverages and									
tobacco	13.2	129.4	4.4	134.2	3.7	137.3	2.3	137.8	0.4
Clothing and footwear	5.8	113.3	7.7	116.5	2.8	116.6	0.1	119.9	2.8
Furniture, textiles and home									
appliances	8.2	113.1	2.9	118.6	4.9	122.4	3.2	127.9	4.5
Medical care and services	2.0	112.6	2.6	114.2	1.4	116.9	2.4	117.9	0.9
Transport and									
communications	20.5	114.1	6.4	116.7	2.3	118.3	1.4	120.4	1.8
Entertainment, recreation									
and culture	10.9	113.9	2.1	120.7	6.0	129.5	7.3	131.7	1.7
Miscellaneous goods and									
services	7.2	133.3	5.7	139.8	4.9	136.4	(2.4)	135.4	(0.7)
General Index	100.0	108.9	1.9	111.9	1.8	114.4	3.2	117.9	3.1

Source: MDPS

The following table sets forth the CPI and annual average percentage change for the year ended 31 December 2015 and the latest available data (August 2016), as well as the share represented by each item in the general index using the new series, which is based on 2013 prices using a basket of 12 goods and services.

		Annual A	verage			
Based on 2013 prices:	-	2015	August 2016			
	% share in index	Index	%	Index	%	
Housing, water, electricity and						
gas	21.9	110.9	2.1	115.4	3.8	
Food and beverages	12.6	101.1	0.8	100.5	1.8	
Clothing and footwear	5.1	102.2	0.3	103.7	1.6	
Tobacco	0.3	114.0	8.0	114.0	0.0	
Furnishings and household						
equipment	7.7	106.0	0.5	108.1	1.5	
Health	1.8	101.8	0.0	100.7	1.0	
Transportation	14.6	106.5	3.6	112.1	4.4	
Communication	5.9	99.2	0.2	99.3	0.1	
Recreation and culture	12.7	101.8	3.0	110.6	7.0	
Education	5.8	114.9	13.4	120.2	7.1	
Restaurants and hotels	6.1	101.2	0.5	98.1	3.2	
Miscellaneous goods and services	5.7	100.1	0.5	104.4	4.9	
General Index	100.0	105.2	1.8	108.7	2.9	

Source: MDPS

Money Supply and Liquidity

Money Supply

Since 2006, the money supply in Qatar has grown steadily, primarily as a result of significant increases in Government spending and an expansion of private sector credit, which has increased more than five times within the period from 2006 to 2014. The expansion in private sector credit occurred despite the Government's implementation of a credit ratio and an increase in reserve requirements designed to moderate such credit expansion.

As of August 2016, the narrow measure of money ("M1"), which comprises currency held by the public and deposits denominated in riyals of the private sector, government and semi-government institutions, increased to QR126.1 billion (U.S.\$34.7 billion), a 0.3 per cent. increase from August 2015. This led to an increase of M1 domestic share in liquidity to 25.8 per cent. in August 2016 compared to 24.2 per cent. in August 2015. As of August 2016, currency in circulation increased to QR11.2 billion (U.S.\$3.1 billion) from QR10.5 billion (U.S.\$2.9 billion) in August 2015. As of August 2016, demand deposits decreased to QR115.0 billion

(U.S.\$31.6 billion) from QR115.2 billion (U.S.\$31.7 billion) from August 2015. As of August 2016, the broad measure of money ("M2"), which comprises M1 plus savings and time deposits denominated in riyals and foreign currency deposits of the private sector, government and semi-government institutions, decreased to QR488.9 billion (U.S.\$134.3 billion), a decrease of 6 per cent. from the end of August 2015. Time deposits decreased by 0.5 per cent. from the end of August 2015 to QR242.7 billion (U.S.\$41.4 billion) in August 2016. Foreign currency deposits decreased by 20.2 per cent. from QR150.6 billion (U.S.\$41.4 billion) in August 2015 to QR120.1 billion (U.S.\$33.0 billion) in August 2016. Total quasi-money represented by time deposits and foreign currency deposits decreased to QR362.8 billion (U.S.\$99.7 billion) as of August 2016, a 8.0 per cent. decrease from the end of August 2015.

The following table provides an overview of the money supply and sets forth certain liquidity indicators for Qatar as at 31 December 2010 to 31 August 2016.

		As at 31 August					
	2010	2011	2012	2013	2014	2015	2016
				is, except as oth			
Assets ⁽¹⁾	113,611.4	61,152.8	120,696.6	153,482.5	156,894.9	135,565.0	133,295.8
Liabilities	(1,441.2)	(1,455.1)	(1,431.1)	(1,452.3)	(1,357.7)	(1,314.0)	(1,305.3)
QCB foreign assets (net)	112,170.2	59,697.7	119,265.5	152,030.2	155,537.2	134,251.0	131,990.5
Commercial banks:							
Assets	91,124.8	119,439.4	128,484.6	163,312.4	196,511.5	222,931.8	225,353.3
Liabilities	· · · ·	(161,532.0)	(224,547.4)	(208,689.9)	(227,394)0	(309,998.0)	(381,405.1)
Commercial bank foreign assets (net)	· / /	(42,092.6)	(96,062.8)	(45,377.5)	(30,882.5)	(87,066.2)	(156,051.8)
Foreign assets (net)	63,985.7	17,605.1	23,202.7	106,652.7	124,654.7	47,184.8	(24,061.3)
Domestic assets:							
Claims on Government:	75.002.6	145 505 0	1 < 1 00 1 0	101 70 4 0	1 6 6 6 9 7	102 200 0	010.010.6
Claims ⁽²⁾ Deposits ⁽³⁾	75,003.6	145,785.8	164,291.2	181,784.8	166,692.5	193,399.0	213,813.6
		(54,738.6)	(61,428.0)	(121,099.0)	(93,885.0)	(61,224.9)	(50,011.4)
Claims on Government (net) Domestic credit: Claims on public	55,849.4	91,047.2	102,863.2	60,685.8	72,807.5	132,174.1	163,802.2
enterprises ⁽⁴⁾	66,754,9	108,369.2	166,807.5	183,195.5	168,826.9	161,460.1	161,303.2
Claims on private sector ⁽⁵⁾	204.201.6	243,961.0	274,774.1	309,434.6	368,353.8	437,283.9	452,158.4
Total domestic credit	204,201.0 270,956.5	352,173.2	441,581.6	492,630.1	537,180.7	598,744.0	613,461.6
Other items (net)	/	(151,016.7)	(186,594.3)	(204,253.7)	(230,617.8)	(256,719.9)	(264,261.7)
Domestic assets (net)	· · · ·	292,360.7	357,850.5	349,062.2	379,370.4	474,198.2	513,002.1
Broad money:	200,750.1	272,500.7	557,050.5	547,002.2	577,570.4	4/4,1/0.2	515,002.1
Money (M1):							
Currency in circulation	6.094.9	7,013.2	8,161.4	9,204.6	10,322.3	11,032.7	11,188.8
Demand deposits		74,833.7	82,777.8	96,726.7	113,934.1	115,892.1	114,951.7
-	68.336.8	81,847.0	90,939,2	105,931.3	124,256,4	126,924.8	126.140.5
Total money	00,550.0	01,047.0	,,,,,,,,,,,,,,,,,,,,,,,,,,,,,,,,,,,,,,	105,751.5	124,250.4	120,724.0	120,140.5
Quasi-money: Savings and time deposits	166,994.8	168,866.4	180,693.8	208,225.5	223,437.4	242,417.1	242,657.3
Foreign currency deposits	29.384.2	59,252.4	109,402.2	141,558.1	156,331.3	152,041.1	120,143.0
Total quasi-money	196,379.0	228,118.8	290,114.0	349,783.6	379,768.7	394,458.2	362,800.3
Total broad money (M2)	264,715.8	309,965.8	381,053.2	455,714.9	504,025.1	521,383.0	488,940.8
Change $(\%)^{(6)}$:	204,715.8	509,905.8	361,033.2	455,714.9	504,025.1	521,565.0	400,940.0
Foreign assets (net)	35.7	(72.5)	31.8	359.7	16.9	(62.1)	(134.9)
Domestic assets (net)		45.6	25.3	(2.5)	8.7	25.0	13.7
• • •		17.1	22.9	19.6	10.6	3.4	6.0
Total broad money	23.1	1/.1	22.9	19.0	10.0	3.4	0.0
Velocity of broad money	1 7	^	1.0	1.5	1.7	1.1	1.2
(to total nominal GDP)	1.7	2.0	1.8	1.6	1.5	1.1	1.2
Velocity of broad money (to non-oil and	0.9	0.0	0.0	07	0.7	0.7	0.0
gas nominal GDP)	0.8	0.8	0.8	0.7	0.7	0.7	0.8

Notes:

(1) Excludes the QCB's foreign currency deposits with local commercial banks.

(2) Includes Government borrowing on behalf of public enterprises in 2001.

(3) Includes foreign and local currency deposits.

(4) Non-financial sector enterprises with some Government ownership.

(5) Includes financial securities.

(6) The percentage change in August 2016 is the year-on-year change for the period August 2015 to August 2016.

(7) Velocity of broad money calculations use the sum of nominal GDP for the last four available quarters (Q2 2015 to Q1 2016).

Source: QCB and MDPS

Liquidity

The QCB, on behalf of the Government, issues bonds, sukuk and T-bills to absorb domestic liquidity. The QCB has issued a number of domestic bonds since 1999. The Government had a total of QR208.2 billion (U.S.\$57.2 billion) of domestic bonds, sukuk, T-bills and term loans outstanding as at 30 September 2016, according to Bloomberg. As at 30 September 2016, Government domestic issuance included: T-bills denominated in local currency each month, with QR6.4 billion (U.S.\$1.8 billion) outstanding; QR34.8 billion (U.S.\$9.6 billion) in sukuk; QR129.3 billion (U.S.\$35.5 billion) in Government long-term bonds, and QR23.2 billion (U.S.\$6.4 billion) in term loans, according to Bloomberg. Additionally, the Government has also issued QR72.4 billion (U.S.\$19.9 billion) in U.S.\$-denominated long-term bonds as at 30 September 2016, according to Bloomberg. As at 30 September 2016, Government issuance denominated in foreign currency included QR57.8 billion (U.S.\$15.9 billion) in long-term government bonds and QR14.6 billion (U.S.\$4.0 billion) in long-term sukuk.

Banking System

Commercial Banks (Outside the QFC)

Commercial banks in Qatar consist of six locally owned conventional banks (including QNB, which is 50.0 per cent. Government owned), four Islamic banks that operate according to Islamic Shari'a principles (including the prohibition on the charging of interest on loans), seven branches of foreign banks and one specialised bank.

The conventional local banks in Qatar are QNB, Commercialbank, Doha Bank, IBQ, Al Khaliji and Ahli Bank. The conventional banks accounted for 69.2 per cent. of total banking sector assets as at 31 August 2016.

The Islamic banks in Qatar are Qatar Islamic Bank, International Islamic ("QIIB"), Masraf Al Rayan, and Barwa Bank. The Islamic banks account for 26.4 per cent. of market share by total assets as at 31 August 2016.

The seven foreign banks present in Qatar had a total of QR42.3 billion (U.S.\$11.6 billion) in total assets as at 31 August 2016, equivalent to 3.6 per cent. of the total banking sector. The foreign banks in Qatar are Arab Bank, Bank Saderat Iran, BNP Paribas, HSBC, Mashreq Bank, Standard Chartered and United Bank Limited.

One state-owned specialised bank, Qatar Development Bank, accounts for the remaining 0.7 per cent. of the total banking sector.

Commercial banks are the primary financial institutions in Qatar, receiving deposits and providing credit and investment services, as well as foreign exchange and clearance services. The deposits made in Qatar's commercial banks are not insured as there is no deposit insurance scheme in Qatar.

In July 2015, ratings agency Moody's Investors Service issued a review report of the commercial banks in Qatar and gave the banking sector a "Stable" outlook, which has remained unchanged since 2010. The Moody's Investors Service report states that "despite the economic slowdown driven by low oil prices, banks' creditworthiness will remain broadly resilient". It says it expects Qatar's real GDP to expand 4.1 per cent. in 2016, "underpinned by the government's continued deployment of its ample resources to maintain capital expenditure which will help maintain solid economic growth and create a supportive environment for the country's banks". The report also states that Moody's "expect high government spending to translate into 8 per cent. growth in the non-hydrocarbon sector for 2016". Furthermore, it suggests that "Qatari banks' large proportion of high quality government-related loans (33 per cent. of the sector-wide loan book as of March 2016) and regulations introduced in the last few years to tighten underwriting standards will keep nonperforming loans below global peers...we expect system NPLs to increase to around 2 per cent. of gross loans by the beginning of 2017, up from 1.5 per cent. as of December 2015". That said, it acknowledges that Qatar's "strengths will be moderated by: (1) continued funding pressures as deposit inflows from the government (the largest depositor in the system) reduce; (2) increasing dependence on costlier and confidence-sensitive market funding; and (3) high exposure to a small number of borrowers and depositors, reflecting the undiversified nature of the economy".

The QCB requires commercial banks to maintain a total minimum capital adequacy ratio ("CAR") of 13.0 per cent. in accordance with the new QCB Basel III requirements (previously 10.0 per cent. under Basel II). QCB issued a circular in January 2014 introducing new requirements in accordance with Basel III

recommendations. Historically, commercial banks have complied with QCB capital adequacy requirements and, at the end of 2015, the average CAR of the sector was 15.6 per cent. compared with 16.3 per cent. in 2014, 16.0 per cent. in 2013, 18.9 per cent. in 2012, 20.6 per cent. in 2011 and 16.1 per cent. in 2010. At the end of 2015, Tier 1 average CAR for all banks was 15.2 per cent. compared to 15.8 per cent. in 2014, 15.3 per cent. in 2013, 18.2 per cent. in 2012, 19.9 per cent. in 2011 and 15.0 per cent. in 2010. As a result of challenging economic conditions, in May 2009, the QCB amended its methods for calculating its capital adequacy ratio. See "*Risk Factors—QNB may be subject to increased capital requirements or standards due to new governmental or regulatory requirements and changes in perceived levels of adequate capitalisation, and may also need additional capital in the future due to worsening economic conditions*". Currently, Qatar's commercial banks are compliant with Basel II pillar I and, as of January 2014, the QCB instructed all commercial banks in Qatar to comply with QCB Basel III requirements.

The State has provided financial support to Qatar's financial sector as a response to the 2008-2009 global economic downturn and as a preventative measure to preserve the general stability into Oatar's banking sector. In late 2008 and early 2009, the QIA began making direct capital injections in Qatar's commercial banking sector through a plan to purchase equity ownership interests of up to 20.0 per cent. in all domestic banks listed on the QSE but excluding QNB. In January 2009, the QIA acquired 5.0 per cent. of the shares of Qatar Islamic Bank for QR956 million (U.S.\$263 million), 5.0 per cent. of the shares of Commercial Bank of Qatar for approximately QR807 million (U.S.\$221.7 million), 5.0 per cent. of the shares of Qatar International Islamic Bank for QR464 million (U.S.\$127.5 million), 5.0 per cent. of the shares of Ahli Bank for QR161 million (U.S.\$44.2 million), and 5.0 per cent. of the shares of Doha Bank for QR369 million (U.S.\$101.4 million). In February 2009, the QIA acquired 20.0 per cent. of the shares of First Finance Company for QR257 million (U.S.\$70.6 million). No shares in QNB were issued to the QIA. These capital injections were based on the share price of the relevant bank as at 12 October 2008. In addition, the shareholders of Masraf Al Rayan have approved a share capital increase to be issued to the QIA, and the shareholders of Al Khaliji Bank have approved a share capital increase of up to 20.0 per cent. to be issued to the QIA. The QIA implemented procedures to acquire an additional 5.0 per cent. stake in the capital of Qatari banks consistent with the above-mentioned plan to purchase equity ownership interests of up to 20.0 per cent. in domestic commercial banks. In late 2009 and early 2010, the QIA purchased approximately QR2.7 billion (U.S.\$741.7 million) worth of shares in local banks, representing the fourth support package extended by the Government in line with the 2008/2009 plan referenced above. In December 2009, the OIA acquired shares of Commercial Bank of Oatar for OR807 million (U.S.\$221.7 million), increasing its shareholding to 9.1 per cent.

In addition, on 9 March 2009, the Government declared that, in order to further support Qatar's banking sector, the Government would purchase a portion of the investment portfolios of seven of the nine domestic banks listed on the QSE (including QNB). These purchases were completed on 22 March 2009 at a total purchase price of approximately QR6.5 billion (U.S.\$1.8 billion) paid through a combination of cash and domestic Government bonds. This purchase price was equal to the net book value of such investment portfolios as registered in the records of each bank as at 28 February 2009. QNB benefited from this Government intervention, receiving a significant proportion of the support by reference to its market share of bank exposure to listed equities in Qatar by selling its investment portfolio of QSE-listed equity securities to the Government.

In an effort to further boost liquidity and encourage lending, in early June 2009, the State offered to buy a portion of the real estate portfolios and investments of nine domestic commercial banks at a sale price equivalent to the net book value of such portfolios and investments with a total ceiling amount of QR15.5 billion (U.S.\$4.3 billion). QNB participated in the real estate portfolio purchase programme offered by the Government and sold a portion of its real estate portfolio to the Government by reference to its market share of bank exposure to real estate in Qatar. See "Business Description of the QNB Group—Competitive Strengths—Strong Qatari Government Support".

The amount of credit extended by commercial banks to the private sector grew at a CAGR of 17.2 per cent. from QR190.9 billion (U.S.\$52.4 billion) at the end of 2010 to QR422.5 billion (U.S.\$116.1 billion) at the end of 2015. As at 31 August 2016, consumer credit accounted for 21.7 per cent. of total private sector credit extended by commercial banks, while credit extended to other sectors amounted to: real estate, 23.7 per cent.; general trade, 11.6 per cent.; services, outside Qatar, 16.4 per cent.; services, 15.0 per cent.; and other sectors, 11.6 per cent. of total private sector credit. In August 2016 compared with August 2015, the amount of consumer credit increased by 1.9 per cent., credit extended to the real estate sector increased by 10.1 per

cent., credit for general trade increased by 13.9 per cent. and credit to the services sector increased by 15.1 per cent.

The level of "non-performing" loans of all commercial banks increased slightly in 2009 and 2010, to 1.7 per cent. and 2.0 per cent., respectively, and then fell to 1.7 per cent. in 2011 and 2012, and then increased to 1.9 per cent. in 2013 and decreased to 1.7 per cent. in 2014 and decreased to 1.6 per cent. in 2015. Under QCB regulations, non-performing loans are defined as those loans that meet one of the following conditions for at least three months: (i) the borrower is not able to meet its loan repayments and the loan is past due; (ii) other credit facilities of that borrower are past due; (iii) the existing credit limits granted to that borrower for its other credit facilities are not renewed; or (iv) a borrower exceeds its agreed credit limit by 10.0 per cent. or more without prior authorisation. Commercial banks in Qatar categorise non-performing loans into three or more months, doubtful loans are those that have not performed for six or more months, and bad loans are those that have not performed for nine or more months.

The following table summarises the capital adequacy ratio and the ratio of non-performing loans to total loans for the banking system as at 31 December 2011 to 31 December 2015.

	As at 31 December					
-	2011	2012	2013	2014	2015	
Capital Adequacy ratio (%)	20.6	18.9	16.0	16.3	15.6	
Non-performing loans/total loans (%)	1.7	1.7	1.9	1.7	1.6	

Source: QCB

The following table sets out the distribution of commercial bank credit facilities as at 31 December 2011 to 31 August 2016.

						As at
		As	at 31 Decemb	er		31 August
	2011	2012	2013	2014	2015	2016
		(0	QR in millions)		
Public Sector:						
Government	40,801.2	36,303.1	40,801.2	64,737.0	76,822.1	99,961.0
Government institution	90,618.9	50,452.2	90,618.9	140,426.8	140,148.0	139,417.5
Semi-government institutions	17,750.3	16,302.7	17,750.3	28,400.1	21,312.1	21,885.7
Total public sector loans	149,170.4	103,058.0	149,170.4	233,563.9	238,282.2	261,264.2
Private sector:						
General trade	26,855.3	24,875.2	26,855.3	48,154.4	59,015.8	61,319.8
Industry	6,534.0	6,648.2	6,534.0	10,856.8	15,342.2	13,692.9
Contractors	16,219.9	18,410.6	16,219.9	30,367.4	37,543.8	37,643.4
Real estate	76,220.4	51,041.8	76,220.4	95,142.3	121,214.2	125,186.6
Consumption	67,975.3	56,735.1	67,975.3	99,121.7	115,842.2	114,665.9
Services	29,709.0	29,541.1	29,709.0	62,082.3	65,752.6	77,265.3
Other	4,010.9	3,610.0	4,010.9	7,241.7	7,756.6	8,132.9
Total private sector loans	227,524.8	190,862.0	227,524.8	352,966.6	422,467.4	437,906.8
Total domestic loans	376,695.2	293,920.0	376,695.2	586,530.5	660,749.6	699,171.0
Loans outside Qatar	26,867.3	20,560.5	26,867.3	63,679.1	87,930.2	86,636.2
Total loans	403,562.5	314,480.5	403,562.5	650,209.6	748,679.8	785,807.2

Source: QCB

Total commercial bank deposits grew at a CAGR of 15.6 per cent. from QR363.6 billion (U.S.\$99.9 billion) at the end of 2011 to QR650.3 billion (U.S.\$178.6 billion) at the end of 2015. As at 31 August 2016, deposits had increased to QR661.6 billion (U.S.\$181.8 billion), accounting for 57.0 per cent. of total commercial bank liabilities. Private sector deposits grew at a CAGR of 12.9 per cent. from 2011 to 2015, compared with 13.5 per cent. for public sector deposits. As at 31 August 2016, demand deposits accounted for 22.5 per cent. of total deposits, and time and savings deposits for 56.7 per cent. (the remaining 20.8 per cent. are the deposits of non-residents and are not classified according to their term). As at 31 August 2016, a total of 58.2 per cent. of deposits are local currency deposits and 21.1 per cent. are foreign currency (the remaining 20.8 per cent. are the deposits of non-residents and are not classified according to their currency).

The following table sets out the breakdown of commercial bank deposits as at 31 December 2011 to 31 July 2016.

		As	at 31 Decemb	er		As at 31 August
	2011	2012	2013	2014	2015	2016
			(QR in m	nillions)		
Public Sector:						
By term and currency:						
In Qatari Riyal	10.054.6	10.044.0	15 (10.0	10.002.0	1	22 500 4
Demand deposits	19,274.6	19,366.2	17,649.0	19,083.3	16,662.6	23,500.4
Time deposits	47,655.1	53,060.3	68,630.7	64,526.9	67,749.3	73,447.2
In foreign currencies	25 101 1	19 500 0	10 520 0	15 404 0	0.070.0	12 225 0
Demand deposits	25,101.1	18,522.3	18,538.0	15,404.9	9,978.0	13,325.9
Time deposits	33,844.8	89,780.3	125,313.2	129,121.1	114,716.0	63,857.1
By sector: Government	40,824.6	44,444.7	68,294.0	59,252.3	53,278.4	46,399.9
Government institutions	40,824.0 57,350.9	104,378.1	124,389.7	129,608.9	35,278.4 116,896.1	40,399.9 92,501.6
	27,700.1	31,906.3	37,447.2	39,275.0	38,931.4	35,229.1
Semi-government institutions	105055 (
Total public sector deposits	125,875.6	180,729.1	230,130.9	228,136.2	209,105.9	174,130.6
Private sector:						
By term and currency:						
In Qatari Riyal	61 026 2	60.010.7	92 202 1	07 474 7	101 122 5	06 000 7
Demand deposits Time deposits	61,926.2 131,942.2	69,010.7 142,011.2	83,303.1 161,526.9	97,474.7 177,305.0	101,122.5 190,073.3	96,000.7 191,816.5
In foreign currencies	131,942.2	142,011.2	101,520.9	177,505.0	190,075.5	191,010.5
Demand deposits	11,823.2	10,561.2	14,386.9	16,307.8	16,173.9	15,889.3
Time deposits	12,210.0	15,024.3	25,456.5	33,731.4	47,153.1	46,314.8
By sector:	12,210.0	15,024.5	25,450.5	55,751.4	47,155.1	40,514.0
Personal	103,093.1	116,257.2	145,840.6	162,251.4	148,438.5	160,202.8
Companies and institutions	114,808.5	120,350.2	138,832.8	162,567.5	206,084.3	189,818.5
Total private sector deposits	217,901.6	236,607.4	284,673.4	324,818.9	354,522.8	350,021.3
Total deposits:						
By currency:						
In Qatari Riyal	260,798.1	283,448.4	331,109.7	358,389.9	375,607.7	384,764.8
In foreign currencies	82,979.1	133,888.1	183,694.6	194,565.2	188,021.0	139,387.1
By term:						
Total demand deposits	118,125.1	117,460.4	133,877.0	148,270.7	143,937.0	148,716.3
Total time deposits	225,652.1	299,876.1	380,927.3	404,684.4	419,691.7	375,435.6
Non-resident deposits	19,835.2	40,729.1	33,579.5	48,119.1	86,632.2	137,487.9
Total deposits	363,612.4	458,065.6	548,383.8	601,074.2	650,260.9	661,639.8

Source: QCB

The total assets of commercial banks grew at a CAGR of 12.5 per cent. from 2011 to 2015. Domestic credit is the largest component of total assets and grew at a CAGR of 15.1 per cent. from 2011 to 2015. This strong credit growth spanned the private and public sectors and was driven by rapid economic growth, increasing private consumption and large allocations in government spending for major development projects.

The increase in the domestic investments of commercial banks has grown at a CAGR of 3.9 per cent. from the end of 2011 to the end of 2015. Domestic investments have decreased by 10.7 per cent. in the twelve months to August 2016, to QR140.1 billion (U.S.\$38.5 billion) in August 2016. Correspondingly, their share of total assets decreased from 12.7 per cent. at the end of 2015 to 12.1 per cent. at the end of August 2016.

The following table sets forth the consolidated balance sheets of Qatari commercial banks as at 31 December 2011 to 31 August 2016.

		As at 31 August				
_	2011	2012	2013	2014	2015	2016
_						
Assets:						
Reserves Cash	2,079.1	2,814.3	3,135.8	3,753.5	3,952.5	4,580.9
Balances with QCB	21,802.1	34,264.0	31,388.1	39,862.1	33,480.5	39,198.0

		А	s at 31 Decembe	er		As at 31 August
-	2011	2012	2013	2014	2015	2016
Foreign assets:						
Cash	1,212.0	1,140.4	1,244.4	2,614.4	2,737.4	2,075.8
Claims on foreign banks	59,836.3	68,814.1	68,552.9	80,819.9	81,365.4	74,871.1
Foreign credit	26,867.3	31,742.6	42,319.2	63,679.1	87,930.2	86,636.2
Foreign investments	31,523.8	26,748.5	50,918.1	49,318.3	50,638.9	56,773.2
Other foreign assets	0.0	39.0	277.8	79.8	259.9	4,997.0
Domestic Assets:						
Due from banks in Qatar	38,656.4	27,433.9	16,777.6	37,151.9	32,932.7	33,153.8
Domestic credit	376,695.2	476,885.7	533,075.1	586,530.5	660,749.6	699,171.0
Domestic investments	121,567.2	133,936.1	146,892.2	125,447.4	141,751.2	140,157.3
Domestic fixed assets	4,196.6	3,885.9	3,913.9	4,843.7	5,091.7	5,354.0
Other domestic assets	9,864.5	8,928.8	11,576.4	10,668.9	11,839.4	13,866.5
	694,300.5	816,633.3	910,071.5	1,004,769.5	1,112,729.4	1,160,834.8
 Liabilities:						
Foreign Liabilities:						
Non-resident deposits	19,835.2	40,729.1	33,579.5	48,119.1	86,632.2	137,487.9
Due to foreign banks	133,276.7	144,770.7	120,701.1	131,899.1	180,887.8	187,791.5
Debt securities	8,420.1	31,754.7	45,603.6	39,078.0	34,733.9	47,019.3
Other foreign liabilities		7,292.9	8,805.7	8,297.8	7,744.1	9,106.4
Domestic Liabilities:						
Resident deposits	343,777.2	417,336.5	514,804.3	552,955.1	563,628.7	524,151.9
Due to domestic banks	32,246.4	22,926.0	15,471.0	34,672.4	32,716.5	32,421.5
Due to QCB	4,910.3	2,170.4	4,600.4	6,675.2	7,041.6	7,530.8
Debt securities	7,541.3	1,113.9	1,289.6	3,416.0	4,103.8	3,904.8
Margins	1,096.2	914.7	1,337.8	1,554.3	1,681.4	1,638.8
Capital accounts	87,744.6	102,458.1	110,931.2	118,081.0	124,317.9	134,443.0
Provisions	8,162.0	8,038.1	9,929.4	9,925.4	10,684.4	9,963.5
Unclassified liabilities	47,290.5	37,128.2	43,017.9	50,096.1	58,557.1	65,375.4
Total liabilities	694,300.5	816,633.3	910,071.5	1,004,769.5	1,112,729.4	1,160,834.8

Source: QCB

TAXATION

The following is a general description of certain Cayman Islands, Qatari and EU tax considerations relating to the Notes. It does not purport to be a complete analysis of all tax considerations relating to the Notes, whether in those countries or elsewhere. Prospective purchasers of Notes should consult their own tax advisers as to which countries' tax laws could be relevant to acquiring, holding and disposing of Notes and receiving payments of interest, principal and/or other amounts under the Notes and the consequences of such actions under the tax laws of those countries. This summary is based upon the law as in effect on the date of this Prospectus and is subject to any change in law that may take effect after such date.

The Cayman Islands

Under existing Cayman Islands laws, payments on the Notes will not be subject to taxation in the Cayman Islands, and no withholding will be required on the payments to any holder of the Notes, nor will gains derived from the disposal of the Notes be subject to Cayman Islands income or corporation tax. The Cayman Islands currently have no income, corporation or capital gains tax and no estate duty, inheritance or gift tax.

There are no income, corporation, capital gains or other taxes in effect in the Cayman Islands on the basis of present legislation. The Issuer has obtained an undertaking from the Governor-in-Cabinet of the Cayman Islands, pursuant to the Tax Concessions Law (1999 Revision) of the Cayman Islands that, for a period of 20 years from 2 November 2010, no law which is enacted in the Cayman Islands imposing any tax to be levied on profit, income, gains or appreciation shall apply to the Issuer or its operations and, in addition, that no tax to be levied on profits, income, gains or appreciations or which is in the nature of estate duty or inheritance tax shall be payable on or in respect of the shares, debentures or other obligations (which would include the Notes) of the Issuer or by way of the withholding in whole or in part of any relevant payment (as defined in the Tax Concessions Law (1999 Revision)). No capital or stamp duties are levied in the Cayman Islands on the issue or redemption of Notes. Notes issued in bearer form are themselves stampable if executed in or brought into the Cayman Islands. An annual registration fee is payable by the Issuer to the Cayman Islands. An annual registration fee is payable by the Issuer to the Cayman Islands. At current rates, this annual registration fee is approximately U.S.\$853.66. The foregoing is based on current law and practice in the Cayman Islands, and this is subject to change therein.

Qatar

The following is a summary of the principal Qatari tax consequences of ownership of the Notes by beneficial owners who or which are not incorporated in or residents of Qatar for Qatari tax purposes and do not conduct business activities in Qatar ("Non-Qatari Holders"). This summary of taxation in Qatar is based upon (i) the tax law of Qatar, (ii) the Executive Regulations thereunder and (iii) the practice that has been adopted and is applied by the Income Tax Department of the Ministry of Finance, each as in effect on the date of this Prospectus. The views expressed in this summary are subject to any subsequent change in Qatari law, regulations and practice that may come into effect as of such date.

Under current Qatari law, taxes are levied on a taxpayer's income arising from activities in Qatar. However, payments made by the Issuer or the Guarantor to Non-Qatari Holders will not be subject to Qatari income taxes because such income tax does not apply to payments under the Notes and the Agency Agreement made to Non-Qatari Holders.

The Income Tax Law and the Executive Regulations of the Income Tax Law issued in June 2011 provide that any payment of interest and fees made in relation to bonds issued by a Qatari corporate entity will be subject to withholding tax, which will include the Issuer as an entity managed from Qatar and therefore considered as tax resident in Qatar. However, the Executive Regulations provide for certain exemptions to such application of withholding tax. Paragraph 2 of Article 21.4 of the Executive Regulations provides that: "interest on bonds and securities issued by the State and public authorities, establishments and corporations owned wholly or partly by the State" shall not be subject to withholding tax. As the Issuer and the Guarantor are presently partly owned by the State, they will be exempt from the requirement to withhold tax. If the Issuer and/or the Guarantor cease to be partly owned by the State, the exemption at Paragraph 2 of Article 21.4 of the Executive Regulations will cease to apply. The Guarantor would benefit from an exemption under Paragraph 3 of Article 21.4 of the Executive Regulations, which provides that interest on transactions, facilities and loans with banks and financial institutions shall not be subject to withholding tax. Similarly, the Issuer would benefit from this exemption provided the interest is being paid to a bank or financial institution. However, the Issuer has agreed, and to the extent that the Guarantor may be called upon to perform its obligations under the Deed of Guarantee, the Guarantor has agreed, that all payments of principal and interest in respect of the Notes and/or the Deed of Guarantee will be made free and clear of withholding taxes payable in Qatar, and the Issuer or QNB, as the case may be, will be required to pay additional amounts in respect of any such withholding or deduction imposed by or on behalf of Qatar in certain circumstances. See "*Terms and Conditions of the Notes*—*Taxation*".

Non-Qatari Holders will not be subject to tax in Qatar on any capital gains derived from a sale of Notes. Under current Qatari law, no Qatari stamp duty will be imposed on Non-Qatari Holders either upon the issuance of the Notes or upon a subsequent transfer of Notes.

The Proposed Financial Transactions Tax ("FTT")

On 14 February 2013, the European Commission published a proposal (the "**Commission's Proposal**") for a Directive for a common FTT in Belgium, Germany, Estonia, Greece, Spain, France, Italy, Austria, Portugal, Slovenia and Slovakia (the "**participating Member States**"). However, Estonia has since stated that it will not participate.

The Commission's Proposal has very broad scope and could, if introduced, apply to certain dealings in Notes (including secondary market transactions) in certain circumstances.

Under the Commission's Proposal, the FTT could apply in certain circumstances to persons both within and outside of the participating Member States. Generally, it would apply to certain dealings in Notes where at least one party is a financial institution, and at least one party is established in a participating Member State. A financial institution may be, or be deemed to be, "established" in a participating Member State in a broad range of circumstances, including (a) by transacting with a person established in a participating Member State or (b) where the financial instrument which is subject to the dealings is issued in a participating Member State.

However, the proposed FTT proposal remains subject to negotiation between participating Member States. It may therefore be altered prior to any implementation, the timing of which remains unclear. Additional EU Member States may decide to participate.

Prospective holders of Notes are advised to seek their own professional advice in relation to the FTT.

Foreign Account Tax Compliance Act

Pursuant to certain provisions of the U.S. Internal Revenue Code of 1986, commonly known as FATCA, a "foreign financial institution" may be required to withhold on certain payments it makes ("foreign passthru payments") to persons that fail to meet certain certification, reporting, or related requirements. The issuer is a foreign financial institution for these purposes. A number of jurisdictions (including the Cayman Islands and the State of Qatar) have entered into, or have agreed in substance to, intergovernmental agreements with the United States to implement FATCA ("IGAs"), which modify the way in which FATCA applies in their jurisdictions. Certain aspects of the application of the FATCA provisions and IGAs to instruments such as the Notes, including whether withholding would ever be required pursuant to FATCA or an IGA with respect to payments on instruments such as the Notes, are uncertain and may be subject to change. Even if withholding would be required pursuant to FATCA or an IGA with respect to payments on instruments such as the Notes, such withholding would not apply prior to 1 January 2019. Holders should consult their own tax advisors regarding how these rules may apply to their investment in the Notes.

SUBSCRIPTION AND SALE

Summary of Dealer Agreement

Subject to the terms and on the conditions contained in the amended and restated dealer agreement dated 7 November 2016 (the "**Dealer Agreement**") between the Issuer, the Guarantor, the Permanent Dealers and the Arrangers, the Notes will be offered on a continuous basis by the Issuer to the Permanent Dealers. However, the Issuer has reserved the right to sell Notes directly on its own behalf to Dealers that are not Permanent Dealers. The Notes may be resold at prevailing market prices, or at prices related thereto, at the time of such resale, as determined by the relevant Dealer. The Notes may also be sold by the Issuer through the Dealers, acting as agents of the Issuer. The Dealer Agreement also provides for Notes to be issued in syndicated Tranches that are jointly and severally underwritten by two or more Dealers.

The Issuer will pay each relevant Dealer a commission as agreed between them in respect of Notes subscribed by it. The Issuer has agreed to reimburse the Arrangers for their expenses incurred in connection with the update of the Programme and the Dealers for certain of their activities in connection with the Programme.

The Issuer and the Guarantor have jointly and severally agreed to indemnify the Dealers against certain liabilities in connection with the offer and sale of the Notes. The Dealer Agreement entitles the Dealers to terminate any agreement that they make to subscribe Notes in certain circumstances prior to payment for such Notes being made to the Issuer.

Selling Restrictions

United States

The Notes have not been and will not be registered under the Securities Act, and may not be offered or sold within the United States or to, or for the account or benefit of, U.S. persons except in certain transactions exempt from the registration requirements of the Securities Act. Terms used in this paragraph have the meaning given to them by Regulation S.

Bearer Notes having a maturity of more than one year are subject to U.S. tax law requirements and may not be offered, sold or delivered within the United States or its possessions or to a United States person, except in certain transactions permitted by U.S. tax regulations. Terms used in this paragraph have the meanings given to them by the U.S. Internal Revenue Code of 1986, as amended (the "**Code**"), and regulations thereunder.

Bearer Notes, other than Bearer Notes with an initial maturity of one year or less will be issued in accordance with the provisions of U.S. Treas. Reg. \$1.163-5(c)(2)(i)(C) (or any successor rules in substantially the same form that are applicable for purposes of Section 4701 of the Code) (the "**C Rules**"), or in accordance with the provisions of U.S. Treas. Reg. \$1.163-5(c)(2)(i)(D) (or any successor rules in substantially the same form that are applicable for purposes of Section 4701 of the Code) (the "**D Rules**"), as specified in the Final Terms. Terms used in this paragraph have the meanings given to them by the Code and regulations thereunder, including the C Rules and the D Rules.

Each Dealer has agreed, and each further Dealer appointed under the Programme will be required to agree, that except as permitted by the Programme Agreement, it will not offer, sell or deliver the Notes (i) as part of their distribution at any time or (ii) otherwise until 40 days after the completion of the distribution of an identifiable tranche of which such Notes are a part, as determined and certified to the Fiscal and Principal Paying Agent or the Issuer by such Dealer (or, in the case of an identifiable tranche of Notes sold to or through more than one Dealer, by each of such Dealers with respect to Notes of an identifiable tranche purchased by or through it, in which case the Fiscal and Principal Paying Agent or the Issuer shall notify such Dealer when all such Dealers have so certified), within the United States or to, or for the account or benefit of, U.S. persons, and it will have sent to each Dealer to which it sells Notes during the distribution compliance period a confirmation or other notice setting out the restrictions on offers and sales of the Notes within the United States or to, or for the account or benefit of, U.S. persons.

In addition, until 40 days after the commencement of the offering of any identifiable tranche of Notes, an offer or sale of Notes within the United States by any dealer that is not participating in the offering of such Notes may violate the registration requirements of the Securities Act.

Public Offer Selling Restriction under the Prospectus Directive

In relation to each Member State of the European Economic Area which has implemented the Prospectus Directive (each, a "**Relevant Member State**"), each Dealer has represented and agreed, and each further Dealer appointed under the Programme will be required to represent and agree that, with effect from and including the date on which the Prospectus Directive is implemented in that Relevant Member State (the "**Relevant Implementation Date**"), it has not made and will not make an offer of Notes which are the subject of the offering contemplated by this Prospectus as completed by the final terms in relation thereto to the public in that Relevant Member State except that it may, with effect from and including the Relevant Implementation Date, make an offer of such Notes to the public in that Relevant Member State:

- (a) at any time to any legal entity which is a qualified investor as defined in the Prospectus Directive;
- (b) at any time to fewer than 150 natural or legal persons (other than qualified investors as defined in the Prospectus Directive), subject to obtaining the prior consent of the relevant Dealer or Dealers nominated by the Issuer for any such offer; or
- (c) at any time in any other circumstances falling within Article 3(2) of the Prospectus Directive,

provided that no such offer of Notes referred to in (a) to (c) above shall require the Issuer or any Dealer to publish a prospectus pursuant to Article 3 of the Prospectus Directive or supplement a prospectus pursuant to Article 16 of the Prospectus Directive.

For the purposes of this provision, the expression an "**offer of Notes to the public**" in relation to any Notes in any Relevant Member State means the communication in any form and by any means of sufficient information on the terms of the offer and the Notes to be offered so as to enable an investor to decide to purchase or subscribe the Notes, as the same may be varied in that Member State by any measure implementing the Prospectus Directive in that Member State and the expression "**Prospectus Directive**" means Directive 2003/71/EC (and amendments thereto, including by Directive 2010/73/EU, to the extent implemented in the Relevant Member State), and includes any relevant implementing measure in the Relevant Member State.

United Kingdom

Each Dealer has represented and agreed, and each further Dealer appointed under the Programme will be required to represent and agree, that:

- (a) in relation to any Notes which have a maturity of less than one year, (i) it is a person whose ordinary activities involve it in acquiring, holding, managing or disposing of investments (as principal or agent) for the purposes of its business and (ii) it has not offered or sold and will not offer or sell any Notes other than to persons whose ordinary activities involve them in acquiring, holding, managing or disposing of investments (as principal or agent) for the purposes of their businesses or who it is reasonable to expect will acquire, hold, manage or dispose of investments (as principal or agent) for the purposes of their businesses where the issue of the Notes would otherwise constitute a contravention of section 19 of the FSMA by the Issuer;
- (b) it has only communicated or caused to be communicated and will only communicate or cause to be communicated an invitation or inducement to engage in investment activity (within the meaning of section 21 of the FSMA) received by it in connection with the issue or sale of any Notes in circumstances in which section 21(1) of the FSMA does not apply to the Issuer or the Guarantor; and
- (c) it has complied and will comply with all applicable provisions of the FSMA with respect to anything done by it in relation to any Notes in, from or otherwise involving the United Kingdom.

Cayman Islands

Each Dealer has represented and agreed, and each further Dealer appointed under the Programme will be required to represent and agree, that it has not made and will not make any offer or invitation to the public in the Cayman Islands to subscribe for any Notes.

Qatar

Each Dealer has represented and agreed, and each further Dealer appointed under the Programme will be required to represent and agree, that it has not offered, sold or delivered and will not offer, sell or deliver, directly or indirectly, any Notes in Qatar (including the Qatar Financial Centre), except:

- (a) in compliance with all applicable laws and regulations of Qatar (including the Qatar Financial Centre); and
- (b) through persons or corporate entities authorised and licensed to provide investment advice and/or engage in brokerage activity and/or trade in respect of foreign securities in Qatar.

Dubai International Financial Centre

Each Dealer has represented and agreed, and each further Dealer appointed under the Programme will be required to represent and agree, that it has not offered and will not offer the Notes to be issued under the Programme to any person in the Dubai International Financial Centre unless such offer is:

- (a) an "Exempt Offer" in accordance with the Markets Rules (MKT) Module of the Dubai Financial Services Authority ("**DFSA**"); and
- (b) made only to persons who meet the Professional Client criteria set out in Rule 2.3.3 of the DFSA Conduct of Business Module.

UAE (excluding the Dubai International Financial Centre)

Each Dealer has represented and agreed, and each further Dealer appointed under the Programme will be required to represent and agree, that the Notes to be issued under the Programme have not been and will not be offered, sold or publicly promoted or advertised by it in the UAE other than in compliance with any laws applicable in the UAE governing the issue, offering and sale of securities.

Bahrain

Each Dealer has represented and agreed, and each further Dealer appointed under the Programme will be required to represent and agree, that it has not offered or sold, and will not offer or sell, any Notes, except on a private placement basis to persons in Bahrain who are "accredited investors".

For this purpose, an "accredited investor" means:

- (a) an individual holding financial assets (either singly or jointly with a spouse) of U.S.\$1,000,000 or more;
- (b) a company, partnership, trust or other commercial undertaking which has financial assets available for investment of not less than U.S.\$1,000,000; or
- (c) a government, supranational organisation, central bank or other national monetary authority or a state organisation whose main activity is to invest in financial instruments (such as a state pension fund).

Kingdom of Saudi Arabia

No action has been or will be taken in the Kingdom of Saudi Arabia that would permit a public offering of the Notes. Any investor in the Kingdom of Saudi Arabia or who is a Saudi person (a "**Saudi Investor**") who acquires any Notes pursuant to an offering should note that the offer of Notes is a private placement under Article 10 or Article 11 of the "**Offer of Securities Regulations**" as issued by the Board of the Saudi Arabian Capital Market Authority ("**CMA**") resolution number 2-11-2004 dated 4 October 2004 and amended by the Board of the CMA resolution number 1-28-2008 dated 18 August 2008 (the "**KSA Regulations**"), through a person authorised by the CMA to carry on the securities activity of arranging and following a notification to the CMA under the KSA Regulations.

The offer of Notes shall not therefore constitute a "**public offer**" pursuant to the KSA Regulations, but is subject to the restrictions on secondary market activity under Article 17 of the KSA Regulations. Any Saudi Investor who has acquired Notes pursuant to a private placement may not offer or sell those Notes to any person unless the offer or sale is made through an authorised person appropriately licensed by the Saudi Arabian Capital Market Authority and: (a) the Notes are offered or sold to a "sophisticated investor" (as defined in Article 10 of the KSA Regulations); (b) the price to be paid for the Notes in any one transaction is equal to or exceeds Saudi Riyal 1 million or an equivalent amount; or (c) the offer or sale is otherwise in compliance with Article 17 of the KSA Regulations.

Japan

The Notes have not been and will not be registered under the Financial Instruments and Exchange Act of Japan (Act No. 25 of 1948, as amended, the "**Financial Instruments and Exchange Act**"). Accordingly, each Dealer has represented and agreed, and each further Dealer appointed under the Programme will be required to represent and agree, that it has not, directly or indirectly, offered or sold and will not, directly or indirectly, offer or sell any Notes in Japan or to, or for the benefit of, any resident of Japan (which term as used herein means any person resident in Japan, including any corporation or other entity organised under the laws of Japan) or to others for re-offering or re-sale, directly or indirectly, in Japan or to, or for the benefit of, any resident of Japan except pursuant to an exemption from the registration requirements of, and otherwise in compliance with, the Financial Instruments and Exchange Act and other relevant laws and regulations of Japan.

Singapore

Each Dealer has acknowledged that this Prospectus has not been registered as a prospectus with the Monetary Authority of Singapore. Accordingly, each Dealer has represented and agreed, and each further Dealer appointed under the Programme will be required to represent and agree, that it has not offered or sold any Notes or caused such Notes to be made the subject of an invitation for subscription or purchase and will not offer or sell such Notes or cause such Notes to be made the subject of an invitation for subscription or purchase and will not offer or sell such Notes or cause such Notes to be made the subject of an invitation for subscription or purchase, and has not circulated or distributed, nor will it circulate or distribute, this Prospectus or any other document or material in connection with the offer or sale, or invitation for subscription or purchase, of such Notes, whether directly or indirectly, to persons in Singapore other than (i) to an institutional investor under Section 274 of the Securities and Futures Act, Chapter 289 of Singapore (the "SFA"), (ii) to a relevant person pursuant to Section 275(1), or any person pursuant to Section 275(1A), and in accordance with the conditions specified in Section 275, of the SFA, or (iii) otherwise pursuant to, and in accordance with the conditions of, any other applicable provision of the SFA.

This Prospectus has not been registered as a prospectus with the Monetary Authority of Singapore. Accordingly, this Prospectus and any other document or material in connection with the offer or sale, or invitation for subscription or purchase, of any Notes may not be circulated or distributed, nor may any Notes be offered or sold, or be made the subject of an invitation for subscription or purchase, whether directly or indirectly, to persons in Singapore other than (i) to an institutional investor under Section 274 of the SFA, (ii) to a relevant person pursuant to Section 275(1), or any person pursuant to Section 275(1A), and in accordance with the conditions specified in Section 275, of the SFA, or (iii) otherwise pursuant to, and in accordance with the conditions of, any other applicable provision of the SFA.

Where Notes are subscribed or purchased under Section 275 of the SFA by a relevant person which is:

- (a) a corporation (which is not an accredited investor (as defined in Section 4A of the SFA)) the sole business of which is to hold investments and the entire share capital of which is owned by one or more individuals, each of whom is an accredited investor; or
- (b) a trust (where the trustee is not an accredited investor) whose sole purpose is to hold investments and each beneficiary of the trust is an individual who is an accredited investor,

securities (as defined in Section 239(1) of the SFA) of that corporation or the beneficiaries' rights and interest (howsoever described) in that trust shall not be transferred within six months after that corporation or that trust has acquired the Notes pursuant to an offer made under Section 275 of the SFA except:

- (a) to an institutional investor or to a relevant person defined in Section 275(2) of the SFA, or to any person arising from an offer referred to in Section 275(1A) or Section 276(4)(i)(B) of the SFA;
- (b) where no consideration is or will be given for the transfer;
- (c) where the transfer is by operation of law;
- (d) as specified in Section 276(7) of the SFA; or
- (e) as specified in Regulation 32 of the Securities and Futures (Offers of Investments) (Shares and Debentures) Regulations 2005 of Singapore.

Hong Kong

In relation to each Tranche of Notes issued by the Issuer, each Dealer has represented and agreed, and each further Dealer appointed under the Programme will be required to represent and agree, that:

- (a) it has not offered or sold and will not offer or sell in Hong Kong, by means of any document, any Notes other than: (i) to "professional investors" as defined in the Securities and Futures Ordinance (Cap. 571) of Hong Kong and any rules made under that Ordinance; or (ii) in other circumstances which do not result in the document being a "prospectus" as defined in the Companies (Winding up and Miscellaneous Provisions) Ordinance (Cap. 32) of Hong Kong or which do not constitute an offer to the public within the meaning of that Ordinance; and
- (b) it has not issued or had in its possession for the purposes of issue, and will not issue or have in its possession for the purposes of issue, whether in Hong Kong or elsewhere, any advertisement, invitation or document relating to the Notes, which is directed at, or the contents of which are likely to be accessed or read by, the public of Hong Kong (except if permitted to do so under the securities laws of Hong Kong) other than with respect to Notes which are or are intended to be disposed of only to persons outside Hong Kong or only to "professional investors" as defined in the Securities and Futures Ordinance (Cap. 571) of Hong Kong and any rules made under that Ordinance.

PRC

Each Dealer has represented, warranted and agreed, and each further Dealer appointed under the Programme will be required to represent, warrant and agree, that the Notes are not being offered or sold and may not be offered or sold, directly or indirectly, in the PRC (for such purposes, not including the Hong Kong and Macau Special Administrative Regions or Taiwan), except as permitted by the securities laws of the PRC.

General

These selling restrictions may be modified by the agreement of the Issuer, the Guarantor and the Dealers following a change in a relevant law, regulation or directive. Any such modification will be set out in the Final Terms issued in respect of the issue of Notes to which it relates or in a supplement to this Prospectus.

No representation is made that any action has been taken in any jurisdiction that would permit a public offering of any of the Notes, or possession or distribution of the Prospectus or any other offering material or any Final Terms, in any country or jurisdiction where action for that purpose is required.

Each Dealer has agreed (and each further Dealer appointed will be required to agree) that it shall comply, to the best of its knowledge, with all relevant laws, regulations and directives in each jurisdiction in which it purchases, offers, sells or delivers Notes or has in its possession or distributes the Prospectus, any other offering material or any Final Terms therefore in all cases at its own expense and neither the Issuer, the Guarantor nor any other Dealer shall have responsibility therefor.

Other persons into whose hands this Prospectus or any Final Terms comes are required by the Issuer and the Dealers to comply will all applicable laws and regulations in each country or jurisdiction in or from which they purchase, offer, sell or deliver Notes or possess, distribute or publish this Prospectus or any Final Terms or any related offering material, in all cases at their own expense.

Certain of the Dealers and their affiliates have engaged, and may in the future engage, in investment banking and/or commercial banking transactions with, and may perform services for, the Guarantor and its subsidiaries in the ordinary course of business for which they have and/or will receive fees and expenses.

GENERAL INFORMATION

- (1) The listing of the Notes (other than PD Exempt Instruments) on the Official List will be expressed as a percentage of their nominal amount (exclusive of accrued interest). It is expected that each Tranche of the Notes (other than PD Exempt Instruments) which is to be admitted to the Official List and to trading on the Market will be admitted separately as and when issued, subject only to the issue of a temporary or permanent Global Note (or one or more Certificates) in respect of each Tranche. The listing of the Programme in respect of the Notes is expected to be granted on or around 9 November 2016. Prior to official listing and admission to trading, however, dealings will be permitted by the London Stock Exchange in accordance with its rules. Transactions on the Market will normally be effected for delivery on the third working day after the day of the transaction. The total expenses related to the admission to trading of the Notes (other than PD Exempt Instruments) are estimated to be approximately £2,000.
- (2) In the case of PD Exempt Instruments, the relevant Notes will not be listed and/or admitted to trading on the Market or any other Regulated Market, and the applicable Pricing Supplement will state whether or not the relevant Notes will be listed and/or admitted to trading on an unregulated market.
- (3) Each of the Issuer and the Guarantor has obtained all necessary consents, approvals and authorisations in connection with the update of the Programme and the Guarantee. The update of the Programme was authorised by a resolution of the board of directors of the Issuer and passed on 1 November 2016. The giving of the Guarantee by the Guarantor was authorised by a resolution of the board of directors of the Programme was authorised by a resolution of the board of directors of the Programme was authorised by a resolution of the board of directors of the Programme was authorised by a resolution of the board of directors of the Programme was authorised by a resolution of the board of directors of the Guarantor and passed on 24 July 2014.
- (4) There has been no significant change in the financial or trading position of the Issuer since 30 September 2016 and there has been no significant change in the financial or trading position of the Guarantor or of the QNB Group since 30 September 2016. There has been no material adverse change in the prospects of the Issuer since 31 December 2015 and there has been no material adverse change in the prospects of the Guarantor or of the QNB Group since 31 December 2015.
- (5) There are no, and have not been any, governmental, legal or arbitration proceedings (including any such proceedings which are pending or threatened of which the Issuer is aware) during the 12 months preceding the date of this Prospectus which may have, or have had in the recent past, significant effects on the financial position or profitability of the Issuer or the Guarantor or the QNB Group.
- (6) Each Bearer Note having a maturity of more than one year, Coupon and Talon will bear the following legend: "Any United States person who holds this obligation will be subject to limitations under the United States income tax laws, including the limitations provided in Sections 165(j) and 1287(a) of the Internal Revenue Code".
- (7) The Notes have been accepted for clearance through the Euroclear and Clearstream, Luxembourg systems (which are the entities in charge of keeping the records). The Common Code, the International Securities Identification Number (ISIN) and (where applicable) the identification number for any other relevant clearing system for each Series of Notes will be set out in the relevant Final Terms.

The address of Euroclear is 1 Boulevard du Roi Albert II, B-1210 Brussels, Belgium and the address of Clearstream, Luxembourg is 42 Avenue JF Kennedy, L-1855 Luxembourg. The address of any alternative clearing system will be specified in the applicable Final Terms.

(8) There are no material contracts entered into other than in the ordinary course of the Issuer's or the Guarantor's business, which could result in any member of the QNB Group being under an obligation or entitlement that is material to the Issuer's or the Guarantor's ability to meet its obligations to Noteholders in respect of the Notes being issued.

- (9) Where information in this Prospectus has been sourced from third parties, this information has been accurately reproduced and, as far as the Issuer is aware and is able to ascertain from the information published by such third parties, no facts have been omitted which would render the reproduced information inaccurate or misleading. The source of third-party information is identified where used.
- (10) The issue price and the amount of the relevant Notes will be determined, before filing of the relevant Final Terms of each Tranche, based on the prevailing market conditions. The Issuer does not intend to provide any post-issuance information in relation to any issues of Notes.
- (11) For so long as Notes may be issued pursuant to this Prospectus, the following documents will be available, during usual business hours on any weekday (Saturdays, Sundays and public holidays excepted), for inspection at the office of the Issuer and at the specified office of the Fiscal and Principal Paying Agent:
 - (i) the Agency Agreement (which includes the form of the Global Notes, the definitive Bearer Notes, the Certificates, the Coupons and the Talons);
 - (ii) the Deed of Covenant;
 - (iii) the Deed of Guarantee;
 - (iv) the Articles of Association of the Issuer and the Guarantor (with an English translation thereof);
 - (v) the audited consolidated financial statements of the Guarantor and the Issuer for the years ended 31 December 2015 and 31 December 2014, in each case, together with the audit reports prepared in connection therewith, and the unaudited condensed consolidated interim financial information of the Guarantor and the Issuer as at and for the nine-month period ended 30 September 2016, together with the auditor's review report prepared in connection therewith;
 - (vi) each Final Terms (save that Final Terms relating to a Note which is neither admitted to trading on a regulated market within the European Economic Area nor offered in the European Economic Area in circumstances where a prospectus is required to be published under the Prospectus Directive will only be available for inspection by a holder of such Note and such holder must produce evidence satisfactory to the Issuer and the Fiscal and Principal Paying Agent as to its holding of Notes and identity);
 - (vii) a copy of this Prospectus together with any Supplement to this Prospectus or further Prospectus; and
 - (viii) all reports, letters and other documents, balance sheets, valuations and statements by any expert, any part of which is extracted or referred to in this Prospectus.

This Prospectus and the Final Terms for Notes that are listed on the Official List and admitted to trading on the Market will be published on the website of the Regulatory News Service operated by the London Stock Exchange at: http://www.londonstockexchange.com/exchange/prices-and-news/news/market-news/market-news-home.html.

(12) In the ordinary course of their business activities, the Arrangers and Dealers and their respective affiliates may make or hold a broad array of investments and actively trade debt and equity securities (or related derivative securities) and financial instruments (including bank loans) for their own account and for the accounts of their customers. Such investments and securities activities may involve securities and/or instruments of the Issuer or Guarantor and their respective affiliates. Certain of the Arrangers and Dealers or their respective affiliates that have a lending relationship with the Issuer and/or Guarantor routinely hedge their credit exposure to the Issuer and/or Guarantor consistent with their customary risk management policies. Typically, such Arrangers and Dealers and their respective affiliates would hedge such exposure by entering into transactions which consist of either the purchase of credit default swaps or the creation of short positions in securities, including potentially the Notes issued under the Programme. Any such short positions could

adversely affect future trading prices of Notes issued under the Programme. The Arrangers and Dealers and their respective affiliates may also make investment recommendations and/or publish or express independent research views in respect of such securities or financial instruments and may hold, or recommend to clients that they acquire, long and/or short positions in such securities and instruments.

- (13) Copies of the latest audited consolidated financial statements of the Guarantor and the Issuer and the latest interim consolidated financial statements of the Guarantor and the Issuer may be obtained, and copies of the Agency Agreement, the Deed of Covenant and the Deed of Guarantee will be available for inspection at the specified offices of each of the Paying Agents during normal business hours, so long as any of the Notes is outstanding.
- (14) The auditors of the Issuer and the Guarantor are Ernst & Young.

Ernst & Young of Al Gassar Tower, 24th Floor, Majlis Al Taawon Street, P.O. Box 164, West Bay, Doha, Qatar and registered under Ministry of Economy and Commerce licence number 4 appearing in the public register of approved auditing firms held by the Accounts Auditors section at the Ministry of Economy and Commerce, were appointed as auditors of the Issuer and the Guarantor on 30 January 2013.

Registered Office of the Issuer

QNB Finance Ltd

c/o Maples Corporate Services Limited P.O. Box 309, Ugland House Grand Cayman, KY1-1104 Cayman Islands

Registered Office of the Guarantor

Qatar National Bank S.A.Q.

Qatar National Bank Building Al Corniche Street P.O. Box 1000 Doha State of Qatar

Arrangers

Barclays Bank PLC

5 The North Colonnade Canary Wharf London E14 4BB, United Kingdom HSBC Bank plc 8 Canada Square London E14 5HQ United Kingdom

Dealers

Australia and New Zealand Banking Group Limited

22/F, Three Exchange Square 8 Connaught Place Central Hong Kong

Citigroup Global Markets Limited

Canada Square Canary Wharf London E14 5LB United Kingdom

Crédit Agricole Corporate and Investment Bank

Broadwalk House 5 Appold Street London EC2A 2DA United Kingdom

ING Bank N.V.

Foppingadreef 7 1102 DB Amsterdam The Netherlands

Merrill Lynch International

2 King Edward Street London EC1A 1HQ United Kingdom

MUFG Securities EMEA plc

Ropemaker Place 25 Ropemaker Street London EC2Y 9AJ United Kingdom

Société Générale

29 boulevard Haussmann 75009 Paris France QNB Capital LLC Level 14 QNB Al Mathaf Tower P.O. Box 1000 Doha State of Qatar

Barclays Bank PLC

5 The North Colonnade Canary Wharf London E14 4BB, United Kingdom

Commerzbank Aktiengesellschaft

Kaiserstrasse 16 (Kaiserplatz) 60311 Frankfurt am Main Federal Republic of Germany

HSBC Bank plc

8 Canada Square London E14 5HQ United Kingdom

J.P. Morgan Securities plc

25 Bank Street Canary Wharf London E14 5JP United Kingdom

Mizuho International plc

Mizuho House 30 Old Bailey London EC4M 7AU United Kingdom

QNB Capital LLC

Level 14, QNB Al Mathaf Tower P.O. Box 1000 Doha State of Qatar

Standard Chartered Bank

P.O. Box 999 Dubai United Arab Emirates

Fiscal Agent, Principal Paying Agent, Transfer Agent and Calculation Agent

The Bank of New York Mellon, acting through its London Branch

One Canada Square London E14 5AL United Kingdom

Registrar

The Bank of New York Mellon (Luxembourg) S.A.

Vertigo Building Polaris 2-4 rue Eugéne Ruppert L-2453 Luxembourg

Auditors

Ernst & Young Al Gassar Tower, 24th Floor

Majlis Al Taawon Street P.O. Box 164 West Bay, Doha State of Qatar

Legal Advisers

To the Issuer

in respect of Cayman Islands law **Maples and Calder (Dubai) LLP** The Exchange Building, Level 5 Dubai International Financial Centre P.O. Box 119980 Dubai United Arab Emirates

To the Guarantor

in respect of English law **Latham & Watkins LLP** Precinct Building 1, Level 3 Dubai International Financial Centre P.O. Box 506698 Dubai United Arab Emirates

To the Dealers

in respect of English law Linklaters LLP Ninth Floor, Currency House Dubai International Financial Centre P.O. Box 506516 Dubai United Arab Emirates in respect of Qatari law Simmons & Simmons Middle East LLP Level 5 Al Mirqab Tower Al Corniche Street P.O. Box 23540 Doha State of Qatar